GPS FUNDS II

GuidePath® Growth and Income Fund (the "Fund")

Supplement dated February 20, 2024, to the Prospectus dated July 31, 2023

This supplement provides new and additional information beyond that contained in the Prospectus and should be read in conjunction with the Prospectus.

The corresponding information under the heading "Fees and Expenses of the Fund" on page 74 of the Prospectus is hereby deleted and replaced with the following:

Fees and Expenses of the Fund

The following table describes the fees and expenses that you may pay if you buy, hold and sell shares of the Fund. You may pay other fees, such as brokerage commissions and other fees to financial intermediaries, which are not reflected in the table and example below:

Terrorea in the two terrorea end the training to the first	
Shareholder Fees (fees paid directly from your investments)	None
Annual Fund Operating Expenses (expenses that you pay each year as a percentage of the value of your investment)	
Management Fees	0.45%
Distribution and/or Service (12b-1) Fees	None
Other Expenses	0.49%
Administrative Service Fees	0.25%
All Other Expenses	0.24%
Acquired Fund Fees and Expenses ⁽¹⁾	0.06%
Expense Recoupment ⁽²⁾	0.05%
Total Annual Fund Operating Expenses ⁽³⁾	1.05%

- (1) "Acquired Fund Fees and Expenses ("AFFE") are indirect fees and expenses that the Fund incurs from investing in the shares of other investment companies, including money market funds and other mutual funds, closed end funds, business development companies or certain exchange-traded funds.
- (2) AssetMark, Inc. ("AssetMark" or the "Advisor") has contractually agreed through July 31, 2024 to waive its advisory fees and/or assume expenses otherwise payable by the Fund to the extent necessary to ensure that Total Annual Fund Operating Expenses (excluding taxes, interest, trading costs, AFFE, expenses paid with securities lending expense offset credits and non-routine expenses) do not exceed 0.79% of average daily net assets. This expense limitation agreement may not be terminated prior to July 31, 2024 unless the Board of Trustees consents to an earlier revision or termination. Under the expense limitation agreement, AssetMark may recoup waived fees and expenses borne for a three-year period under specified conditions. No recoupment will be paid to AssetMark if the Fund's current Total Annual Fund Operating Expenses exceed the expense limitation in effect at the time fees were waived or expenses were reimbursed.
- (3) Note that the amount of Total Annual Fund Operating Expenses shown in the above table will differ from the Ratio of Expenses to Average Net Assets included in the "Financial Highlights" section of the Prospectus which reflects the operating expenses of the Fund and does not include indirect expenses such as AFFE, but includes the expense reductions generated when the Fund loaned its portfolio securities.

* * * * *

Please retain this supplement for your reference.

GuideMark® Funds GuidePath® Funds

Prospectus

July 31, 2023

GUIDEMARK® LARGE CAP CORE FUND (Ticker: GMLGX)

GUIDEMARK® EMERGING MARKETS FUND (Ticker: GMLVX)

GUIDEMARK® SMALL/MID CAP CORE FUND (Ticker: GMSMX)

GUIDEMARK® WORLD EX-US FUND (Ticker: GMWEX)

GUIDEMARK® CORE FIXED INCOME FUND (Ticker: GMCOX)

GUIDEPATH® GROWTH ALLOCATION FUND (Ticker: GPSTX)

GUIDEPATH® CONSERVATIVE ALLOCATION FUND (Ticker: GPTCX)

GUIDEPATH® TACTICAL ALLOCATION FUND (Ticker: GPTUX)

GUIDEPATH® ABSOLUTE RETURN ALLOCATION FUND (Ticker: GPARX)

GUIDEPATH® MULTI-ASSET INCOME ALLOCATION FUND (Ticker: GPMIX)

GUIDEPATH® FLEXIBLE INCOME ALLOCATION FUND (Ticker: GPIFX)

GUIDEPATH® MANAGED FUTURES STRATEGY FUND (Ticker: GPMFX)

GUIDEPATH® CONSERVATIVE INCOME FUND (Ticker: GPICX)

GUIDEPATH® INCOME FUND (Ticker: GPINX)

GUIDEPATH® GROWTH AND INCOME FUND (Ticker: GPIGX)

The Securities and Exchange Commission and the Commodity Futures Trading Commission have not approved or disapproved these securities or passed upon the adequacy of this Prospectus. Any representation to the contrary is a criminal offense.

Table of Contents

SUMMARY SECTION	
GUIDEMARK® LARGE CAP CORE FUND	1
GUIDEMARK® EMERGING MARKETS FUND	4
GUIDEMARK® SMALL/MID CAP CORE FUND	8
GUIDEMARK® WORLD EX-US FUND	12
GUIDEMARK® CORE FIXED INCOME FUND	16
GUIDEPATH® GROWTH ALLOCATION FUND	
GUIDEPATH® CONSERVATIVE ALLOCATION FUND	26
GUIDEPATH® TACTICAL ALLOCATION FUND	31
GUIDEPATH® ABSOLUTE RETURN ALLOCATION FUND	36
GUIDEPATH® MULTI-ASSET INCOME ALLOCATION FUND	42
GUIDEPATH® FLEXIBLE INCOME ALLOCATION FUND	
GUIDEPATH® MANAGED FUTURES STRATEGY FUND	54
GUIDEPATH® CONSERVATIVE INCOME FUND	59
GUIDEPATH® INCOME FUND	65
GUIDEPATH® GROWTH AND INCOME FUND	73
MORE INFORMATION ABOUT THE INVESTMENT OBJECTIVES AND PRINCIPAL INVESTMENT STRATEGIES OF	
THE FUNDS	81
FURTHER DETAILS ABOUT THE FUNDS	99
MORE INFORMATION ABOUT THE PRINCIPAL RISKS OF INVESTMENT	100
TEMPORARY DEFENSIVE POSITIONS	114
PORTFOLIO TURNOVER	115
DISCLOSURE OF PORTFOLIO HOLDINGS	115
MANAGEMENT OF THE FUNDS	115
VALUATION OF FUND SHARES	120
PURCHASING FUND SHARES	120
SELLING (REDEEMING) FUND SHARES	121
EXCHANGE PRIVILEGE	121
MARKET TIMING POLICY	121
DISTRIBUTION OF FUND SHARES	122
COUNSEL, INDEPENDENT REGISTERED PUBLIC ACCOUNTING FIRM AND SERVICE PROVIDERS	122
DIVIDENDS, DISTRIBUTIONS AND TAXES	122
OTHER INFORMATION	124
INDEX DESCRIPTIONS	
FINANCIAL HIGHLIGHTS	126
PRIVACY POLICY	PP-1

SUMMARY SECTION

GUIDEMARK® LARGE CAP CORE FUND

Investment Objective

GuideMark® Large Cap Core Fund (the "Fund") seeks capital appreciation over the long term.

Fees and Expenses of the Fund

The following table describes the fees and expenses that you may pay if you buy, hold, and sell shares of the Fund. You may pay other fees, such as brokerage commissions and other fees to financial intermediaries, which are not reflected in the table and example below.

Shareholder Fees (fees paid directly from your investment)	None
Annual Fund Operating Expenses (expenses that you pay each year as a percentage of the value of your investment)	
Management Fees	0.45%
Distribution and/or Service (12b-1) Fees	None
Other Expenses	0.45%
Administrative Service Fees	0.25%
All Other Expenses	0.20%
Total Annual Fund Operating Expenses ⁽¹⁾	0.90%

⁽¹⁾ Note that the amount of Total Annual Fund Operating Expenses shown in the above table will differ from the Ratio of Expenses to Average Net Assets included in the "Financial Highlights" section of the Prospectus which reflects the operating expenses of the Fund and includes the expense reductions generated when the Fund loaned its portfolio securities.

Example

The following Example is intended to help you compare the cost of investing in Service Shares of the Fund with the cost of investing in other mutual funds. The Example assumes that you invest \$10,000 in Service Shares of the Fund for the time periods indicated and then redeem all of your shares at the end of those periods. The Example also assumes that your investment has a 5% return each year and that the Fund's operating expenses remain the same. Although your actual costs may be higher or lower, based on these assumptions your costs would be:

1 Year	3 Years	5 Years	10 Years
\$92	\$287	\$498	\$1,108

Portfolio Turnover

The Fund pays transaction costs, such as commissions, when it buys and sells securities (or "turns over" its portfolio). A higher portfolio turnover rate may indicate higher transaction costs and may result in higher taxes when Fund shares are held in a taxable account. These costs, which are not reflected in annual fund operating expenses or in the Example, affect the Fund's performance. During the most recent fiscal year, the Fund's portfolio turnover rate was 46.39% of the average value of its portfolio.

Principal Investment Strategies of the Fund

Under normal circumstances, the Fund invests at least 80% of its assets in the securities of large capitalization companies. The Fund considers "large capitalization companies" to be companies, at the time of purchase, whose market capitalizations are within the range of the market capitalizations in the Russell 1000® Index.

The Fund also may invest in derivatives such as futures, forwards and other similar instruments in order to "equitize" cash balances by gaining exposure to relevant equity markets. To the extent that derivatives have economic characteristics similar to the securities of large capitalization companies, they will be counted as such for purposes of the Fund's 80% investment policy.

The sub-advisor uses a rules-based methodology that emphasizes quantitatively-based stock selection, portfolio construction and efficient implementation. The Fund seeks to capture common sources of active equity returns, including the following factors: value (i.e., how attractively a stock is priced relative to its "fundamentals," such as book value and free cash flow), momentum (i.e., whether a company's share price is trending up or down) and quality (i.e., profitability). The sub-advisor seeks to capitalize on the low correlations in returns across these factors by diversifying exposure to securities selected based on such factors. The sub-advisor may, in its discretion, make changes to its quantitative techniques, or use other quantitative techniques that are based on the sub-advisor's proprietary research.

The sub-advisor constructs the Fund's portfolio by investing in the securities comprising the Russell 1000® Index and adjusting the relative weight of each security based on the security's attractiveness when evaluated based on the factors as described above, subject to the Fund being constrained to long-only positions. Based on the sub-advisor's judgment, the Fund expects that its portfolio will be overweight with respect to certain securities (i.e., the Fund will hold a greater percentage of those securities than the index) and underweight with respect to others (i.e., the Fund will hold a lesser percentage of those securities than the index), and that such weightings may change over time. The percentage of the Fund's portfolio exposed to any single security will vary from time to time as the weightings of the securities within the Fund change. The degree to which components of the Fund represent certain sectors or industries may change over time.

The Fund lends its portfolio securities to seek to generate additional income.

Principal Risks of Investing in the Fund

The risks associated with an investment in the Fund can increase during times of significant market volatility. There is the risk that you could lose all or a portion of the money you have invested in the Fund. Different risks may be more significant at different times depending on market conditions or other factors. The following risks could affect the value of your investment in the Fund:

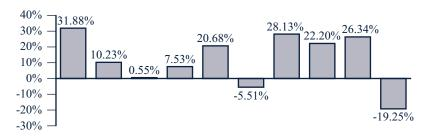
- Management Risk: An investment or allocation strategy used by the Advisor or a sub-advisor may fail to produce the intended results.
- *Market Risk:* The value of the Fund's investments and the net asset values of the shares of the Fund will fluctuate in response to various market and economic factors related to the equity and fixed income markets as well as the financial condition and prospects of companies in which the Fund invests.
- *Growth Investment Risk*: The Fund's investments in growth-oriented securities may be subject to greater price volatility and may be more sensitive to changes in the issuer's current or expected earnings than other equity securities.
- *Value Investment Risk*: The Fund's investments in value-oriented securities may be out of favor and potentially undervalued in the marketplace due to adverse business, industry or other developments. The Fund's investments in value-oriented securities may not reach what the Fund's sub-advisor believes are their full value.
- Quantitative Investment Techniques Risk: Quantitative models may contain design flaws. In addition, quantitative investment techniques may rely on inaccurate assumptions or data inputs, and the Fund may be adversely affected by errors or limitations in the construction and implementation of these techniques.
- Information Technology Sector Risk. The information technology (IT) sector has historically been relatively volatile due to the rapid pace of product development within the sector. Products and services of IT companies may not achieve commercial success or may become obsolete quickly. Stock prices of companies operating within this sector may be subject to abrupt or erratic movements. Additionally, these companies are subject to significant competitive pressures, such as new market entrants, aggressive pricing and tight profit margins. The activities of these companies may also be adversely affected by changes in government regulations.
- Derivatives Risk: A derivative is an instrument with a value based on the performance of an underlying currency, security, index or other reference asset. The use of derivatives involves risks different from, or greater than, the risks associated with investing in more traditional investments. Derivatives involve costs, may create leverage and may be illiquid, volatile, and difficult to value. The Fund may not be able to close out or sell a derivative position at a particular time or at an anticipated price. The use of derivatives could also result in a loss if the counterparty to the transaction does not perform as promised, including because of such counterparty's bankruptcy or insolvency. The investment results achieved by the use of derivatives by the Fund may not match or fully offset changes in the value of the underlying currency, security, index or other reference asset that it was attempting to hedge or the investment opportunity the Fund was attempting to pursue.
- Securities Lending Risk: When the Fund lends its portfolio securities, the Fund is subject to the risk that the borrower may fail to return the securities in a timely manner or at all, resulting in a loss to the Fund and/or a delay in recovering the loaned securities. The Fund could also lose money in connection with securities lending transactions if it does not recover the loaned securities and/or the value of the collateral falls, including the value of investments made with cash collateral. Securities lending also may have certain adverse tax consequences. The Fund is not obligated to engage in securities lending, and may discontinue its securities lending activities at any time.

Performance

The bar chart and table that follow illustrate annual returns for Service Shares of the Fund for periods ended December 31. This information is intended to give you some indication of the risks of investing in the Fund by showing changes in the Fund's performance from year to year and how the Fund's average annual returns over time compare with those of a broad measure of market performance. The Fund's past performance (before and after taxes) is not necessarily an indication of how the Fund will perform in the future. The Fund changed its investment strategies on October 9, 2015. The performance set forth below prior to such date is attributable to the previous investment strategies and different sub-advisors.

GUIDEMARK® LARGE CAP CORE FUND – SERVICE SHARES

Calendar Year Returns as of 12/31



2013 2014 2015 2016 2017 2018 2019 2020 2021 2022

The year-to-date performance of the Fund's Service Shares as of June 30, 2023 was 14.45%.

During the period shown on the bar chart, the Fund's best and worst quarters are shown below:

Best Quarter: Quarter ended June 30, 2020 24.25% Worst Quarter: Quarter ended March 31, 2020 -21.48%

Average Annual Total Returns for Periods Ended December 31, 2022				
	One Year	Five Years	Ten Years	
Large Cap Core Fund – Service Shares				
Return Before Taxes	-19.25%	8.58%	11.09%	
Return After Taxes on Distributions	-21.04%	7.76%	10.40%	
Return After Taxes on Distributions and Sale of Fund Shares	-10.12%	6.76%	9.13%	
Russell 1000 [®] Index				
(reflects no deduction for fees, expenses or taxes)	-19.13%	9.13%	12.37%	

After-tax returns are calculated using the historical highest individual federal marginal income tax rates, and do not reflect the impact of state and local taxes. Actual after-tax returns depend on your tax situation and may differ from those shown. In addition, the after-tax returns shown are not relevant to investors who hold their Fund shares through tax-advantaged arrangements such as 401(k) plans and individual retirement accounts because such accounts are only subject to taxes upon withdrawal. In certain cases, the figure representing "Return After Taxes on Distributions and Sale of Fund Shares" may be higher than the other return figures for the same period. A higher after-tax return results when a capital loss occurs upon redemption and provides an assumed tax deduction that benefits the investor.

Investment Advisor and Sub-Advisor

AssetMark, Inc. ("AssetMark" or the "Advisor") is the investment advisor for the Fund. Goldman Sachs Asset Management, L.P. ("GSAM") is the sub-advisor for the Fund.

Portfolio Manager: The Fund's investment decisions are made by the following portfolio managers:

Portfolio Manager	Position with GSAM	Length of Service to the Fund
Karhan E. Akcoglu	Vice President	Since 2021
Andrew Alford	Managing Director	Since January 2023

Purchase and Sale of Fund Shares: Financial institutions and intermediaries on behalf of their clients may purchase or sell shares through U.S. Bancorp Fund Services, LLC, doing business as U.S. Bank Global Fund Services, the Fund's transfer agent (or its authorized agent). Institutions and intermediaries that use certain proprietary systems of the Advisor may place orders to buy or sell electronically through those systems. Transactions will only occur on days the New York Stock Exchange is open. The Fund has no investment minimums, however, the financial institutions and intermediaries that sell the Fund's shares may have established minimum values for the accounts that they handle.

Tax Information: The Fund's distributions are taxable, and generally will be taxed as ordinary income, capital gains, or some combination of both, unless you are investing through a tax-advantaged arrangement, such as a 401(k) plan or an individual retirement account. Withdrawals from such tax-advantaged arrangements may be subject to tax.

GUIDEMARK® EMERGING MARKETS FUND

Investment Objective

GuideMark® Emerging Markets Fund (the "Fund") seeks capital appreciation over the long term.

Fees and Expenses of the Fund

The following table describes the fees and expenses that you may pay if you buy, hold, and sell shares of the Fund. You may pay other fees, such as brokerage commissions and other fees to financial intermediaries, which are not reflected in the table and example below:

Shareholder Fees (fees paid directly from your investment)	None
Annual Fund Operating Expenses	
(expenses that you pay each year as a percentage of the value of your investment)	
Management Fees	0.59%
Distribution and/or Service (12b-1) Fees	None
Other Expenses	1.25%
Administrative Service Fees	0.25%
All Other Expenses	1.00%
Acquired Fund Fees and Expenses ⁽¹⁾	0.03%
Total Annual Fund Operating Expenses ⁽²⁾	1.87%
Fee Waiver and/or Expense Assumption ⁽³⁾	-0.43%
Total Annual Fund Operating Expenses	
(After Fee Waiver and/or Expense Assumption)(2)(3)	1.44%

- (1) "Acquired Fund Fees and Expenses" ("AFFE") are indirect fees and expenses that the Fund incurs from investing in the shares of other investment companies, including money market funds and other mutual funds, closed end funds, business development companies or certain exchange-traded funds.
- (2) Note that the amount of Total Annual Fund Operating Expenses shown in the above table will differ from the Ratio of Expenses to Average Net Assets included in the "Financial Highlights" section of the Prospectus which reflects the operating expenses of the Fund and does not include indirect expenses such as AFFE, but includes the expense reductions generated when the Fund loaned its portfolio securities.
- (3) AssetMark, Inc. ("AssetMark" or the "Advisor") has contractually agreed through July 31, 2024 to waive its advisory fees and/or assume expenses otherwise payable by the Fund to the extent necessary to ensure that Total Annual Fund Operating Expenses (excluding taxes, interest, trading costs, AFFE, expenses paid with securities lending expense offset credits and non-routine expenses) do not exceed 1.40% of average daily net assets. This expense limitation agreement may not be terminated prior to July 31, 2024 unless the Board of Trustees consents to an earlier revision or termination. Under the expense limitation agreement, AssetMark may recoup waived fees and expenses borne for a three-year period under specified conditions. No recoupment will be paid to AssetMark if the Fund's current Total Annual Fund Operating Expenses exceed the expense limitation in effect at the time fees were waived or expenses were reimbursed.

Example

The following Example is intended to help you compare the cost of investing in Service Shares of the Fund with the cost of investing in other mutual funds. The Example assumes that you invest \$10,000 in Service Shares of the Fund for the time periods indicated and then redeem all of your shares at the end of those periods. The Example also assumes that your investment has a 5% return and that the Fund's operating expenses remain the same. The Example reflects adjustments made to the Fund's operating expenses due to the fee waiver and/or expense assumption by the Advisor for the 1-year number only. Although your actual costs may be higher or lower, based on these assumptions your costs would be:

1 Year	3 Years	5 Years	10 Years
\$147	\$546	\$971	\$2,155

Portfolio Turnover

The Fund pays transaction costs, such as commissions, when it buys and sells securities (or "turns over" its portfolio). A higher portfolio turnover rate may indicate higher transaction costs and may result in higher taxes when Fund shares are held in a taxable account. These costs, which are not reflected in annual fund operating expenses or in the Example, affect the Fund's performance. During the most recent fiscal year, the Fund's portfolio turnover rate was 43.50% of the average value of its portfolio.

Principal Investment Strategies of the Fund

Under normal circumstances, the Fund invests at least 80% of its assets in securities and other instruments that provide exposure to emerging market countries. For purposes of this policy, securities and other instruments that provide exposure to emerging market countries include: (i) securities issued by entities which are located, incorporated or have significant business activities in or are impacted by economic developments in developing or emerging market countries, (ii) securities denominated in, or linked to,

currencies or interest rates of an emerging market country or countries, and (iii) derivatives or pooled structures (such as exchange-traded funds ("ETFs")) that are linked to emerging markets. The Fund considers emerging market countries to be those defined by the MSCI Emerging Markets Index. The Fund will, under normal circumstances, seek exposure to a minimum of three emerging market countries.

The Fund mainly invests in equity securities of issuers in emerging market countries. The Fund's investments in equity securities may include common stocks, unit stocks, stapled securities, ETFs and preferred stocks of companies of any size capitalization. The Fund also may invest in depositary receipts, including American Depositary Receipts ("ADRs") of foreign companies and Global Depositary Receipts ("GDRs"). Depositary receipts are typically issued by a U.S. or foreign bank or trust company and evidence ownership of underlying securities issued by a foreign corporation.

The Fund also may invest in derivatives such as futures, forwards and other similar instruments in order to (i) "equitize" cash balances by gaining exposure to relevant equity markets; and (ii) hedge exposure to foreign currencies. The Fund may engage in currency futures and currency forwards for the purpose of hedging exposures within the Fund to non-dollar-denominated assets. In general, the use of currency derivatives for hedging may reduce the overall risk level of the Fund, albeit at a cost that may lower overall performance.

The sub-advisor uses a rules-based methodology that emphasizes quantitatively-based stock selection, portfolio construction and efficient implementation. The Fund seeks to capture common sources of active equity returns, including the following factors: value (i.e., how attractively a stock is priced relative to its "fundamentals," such as book value and free cash flow), momentum (i.e., whether a company's share price is trending up or down) and quality (i.e., profitability). The sub-advisor seeks to capitalize on the low correlations in returns across these factors by diversifying exposure to securities selected based on such factors. The sub-advisor may, in its discretion, make changes to its quantitative techniques, or use other quantitative techniques that are based on the sub-advisor's proprietary research.

The sub-advisor constructs the Fund's portfolio by investing in the securities comprising the MSCI Emerging Markets Index and adjusting the relative weight of each security based on the security's attractiveness when evaluated based on the factors as described above, subject to the Fund being constrained to long-only positions. Based on the sub-advisor's judgment, the Fund expects that its portfolio will be overweight with respect to certain securities (i.e., the Fund will hold a greater percentage of those securities than the index) and underweight with respect to others (i.e., the Fund will hold a lesser percentage of those securities than the index), and that such weightings may change over time. The percentage of the Fund's portfolio exposed to any single security will vary from time to time as the weightings of the securities within the Fund change. The degree to which components of the Fund represent certain sectors or industries may change over time.

The Fund lends its portfolio securities to seek to generate additional income.

Principal Risks of Investing in the Fund

The risks associated with an investment in the Fund can increase during times of significant market volatility. There is the risk that you could lose all or a portion of the money you have invested in the Fund. Different risks may be more significant at different times depending on market conditions or other factors. The following risks could affect the value of your investment in the Fund:

- Management Risk: An investment or allocation strategy used by the Advisor or a sub-advisor may fail to produce the intended results.
- *Market Risk:* The value of the Fund's investments and the net asset values of the shares of the Fund will fluctuate in response to various market and economic factors related to the equity and fixed income markets as well as the financial condition and prospects of companies in which the Fund invests.
- Emerging Markets Risk: In addition to the risks generally associated with investing in foreign securities, countries with emerging markets may also have relatively unstable governments, social and legal systems that do not protect shareholders, economies based on only a few industries and securities markets that trade a small number of issues. Additionally, trading in the currencies of emerging market countries may face periods of limited liquidity or the political risk of exchange controls or currency repatriation restrictions.
- Regional Risk. To the extent that the Fund invests a significant portion of its assets in a specific geographic region, the Fund will have increased exposure to the risks affecting that specific geographic region. In the event of economic or political turmoil or a deterioration of diplomatic relations in a region where a substantial portion of the Fund's assets are invested, the Fund may experience substantial illiquidity or reduction in the value of the Fund's investments. In addition, adverse economic events in a certain region can impact securities of issuers in other countries whose economies appear to be unrelated. There are special risks associated with investments in China, Hong Kong and Taiwan, including exposure to currency fluctuations, less liquidity, expropriation, confiscatory taxation, nationalization and exchange control regulations (including currency blockage). Inflation and rapid fluctuations in inflation and interest rates have had, and may continue to have, negative effects on the economy and securities markets of China, Hong Kong and Taiwan.
- *Growth Investment Risk*: The Fund's investments in growth-oriented securities may be subject to greater price volatility and may be more sensitive to changes in the issuer's current or expected earnings than other equity securities.

- Value Investment Risk: The Fund's investments in value-oriented securities may be out of favor and potentially undervalued in the marketplace due to adverse business, industry or other developments. The Fund's investments in value-oriented securities may not reach what the Fund's sub-advisor believes are their full value.
- Quantitative Investment Techniques Risk: Quantitative models may contain design flaws. In addition, quantitative investment techniques may rely on inaccurate assumptions or data inputs, and the Fund may be adversely affected by errors or limitations in the construction and implementation of these techniques.
- Foreign Securities Risk: The risks of investing in foreign securities, ADRs and GDRs can increase the potential for losses in the Fund and may include currency fluctuations, political and economic instability, less government regulation, less publicly available information, limited trading markets, differences in financial reporting standards, fewer protections for passive investors and less stringent regulation of securities markets.
- Small and Medium Capitalization Company Risk: Small and medium capitalization companies often have narrower markets, fewer products or services to offer and more limited managerial and financial resources than do larger, more established companies. As a result, their performance can be more volatile, and they face a greater risk of business failure, which could increase the volatility and risk of loss of the Fund's assets.
- Derivatives Risk: A derivative is an instrument with a value based on the performance of an underlying currency, security, index or other reference asset. The use of derivatives involves risks different from, or greater than, the risks associated with investing in more traditional investments. Derivatives involve costs, may create leverage and may be illiquid, volatile, and difficult to value. The Fund may not be able to close out or sell a derivative position at a particular time or at an anticipated price. The use of derivatives could also result in a loss if the counterparty to the transaction does not perform as promised, including because of such counterparty's bankruptcy or insolvency. The investment results achieved by the use of derivatives by the Fund may not match or fully offset changes in the value of the underlying currency, security, index or other reference asset that it was attempting to hedge or the investment opportunity the Fund was attempting to pursue. For example, with currency derivatives, there may be an imperfect correlation between a Fund's portfolio holdings of securities denominated in a particular currency and the currencies underlying the currency derivatives entered into by the Fund.
- Liquidity Risk: Liquidity risk is the risk that certain investments may be difficult or impossible to buy or sell at the time and price that a Fund would like to buy or sell the security.
- Exchange-Traded Funds Risk: An ETF may represent a portfolio of securities, or may use derivatives in pursuit of its stated objective. The risks of owning an ETF generally reflect the risks of owning the underlying securities held by the ETF, although a lack of liquidity in an ETF could result in it being more volatile. In addition, ETF shares may trade at a premium or discount relative to their net asset value. ETFs have management fees and other expenses which the Fund will indirectly bear.
- Securities Lending Risk: When the Fund lends its portfolio securities, the Fund is subject to the risk that the borrower may fail to return the securities in a timely manner or at all, resulting in a loss to the Fund and/or a delay in recovering the loaned securities. The Fund could also lose money in connection with securities lending transactions if it does not recover the loaned securities and/or the value of the collateral falls, including the value of investments made with cash collateral. Securities lending also may have certain adverse tax consequences. The Fund is not obligated to engage in securities lending, and may discontinue its securities lending activities at any time.

Performance

The bar chart and table that follow illustrate annual returns for Service Shares of the Fund for periods ended December 31. This information is intended to give you some indication of the risks of investing in the Fund by showing changes in the Fund's performance from year to year and how the Fund's average annual returns over time compare with those of a broad measure of market performance. The Fund's past performance (before and after taxes) is not necessarily an indication of how the Fund will perform in the future. The Fund changed its investment strategies on October 9, 2015. The performance set forth below prior to such date is attributable to the previous investment strategies and different sub-advisors.

GUIDEMARK® EMERGING MARKETS FUND – SERVICE SHARES

Calendar Year Returns as of 12/31



2013 2014 2015 2016 2017 2018 2019 2020 2021 2022

The year-to-date performance of the Fund's Service Shares as of June 30, 2023 was 5.36%.

During the period shown on the bar chart, the Fund's best and worst quarters are shown below:

Best Quarter: Quarter ended December 31, 2020 19.40% Worst Quarter: Quarter ended March 31, 2020 -25.06%

Average Annual Total Returns for Periods Ended December 31, 2022				
	One Year	Five Years	Ten Years	
Emerging Markets Fund – Service Shares				
Return Before Taxes	-20.74%	-1.87%	6.24%	
Return After Taxes on Distributions	-23.16%	-3.69%	5.18%	
Return After Taxes on Distributions and Sale of Fund Shares	-9.90%	-1.34%	5.10%	
MSCI Emerging Markets Index				
(reflects no deduction for fees, expenses or taxes)	-19.74%	-1.03%	1.81%	

After-tax returns are calculated using the historical highest individual federal marginal income tax rates, and do not reflect the impact of state and local taxes. Actual after-tax returns depend on your tax situation and may differ from those shown. In addition, the after-tax returns shown are not relevant to investors who hold their Fund shares through tax-advantaged arrangements such as 401(k) plans and individual retirement accounts because such accounts are only subject to taxes upon withdrawal. In certain cases, the figure representing "Return After Taxes on Distributions and Sale of Fund Shares" may be higher than the other return figures for the same period. A higher after-tax return results when a capital loss occurs upon redemption and provides an assumed tax deduction that benefits the investor.

Investment Advisor and Sub-Advisor

AssetMark, Inc. ("AssetMark" or the "Advisor") is the investment advisor for the Fund. Goldman Sachs Asset Management, L.P. ("GSAM") is the sub-advisor for the Fund.

Portfolio Manager: The Fund's investment decisions are made by the following portfolio managers:

Portfolio Manager	Position with GSAM	to the Fund
Karhan E. Akcoglu	Vice President	Since 2021
Andrew Alford	Managing Director	Since January 2023

Purchase and Sale of Fund Shares: Financial institutions and intermediaries on behalf of their clients may purchase or sell shares through U.S. Bancorp Fund Services, LLC, doing business as U.S. Bank Global Fund Services, the Fund's transfer agent (or its authorized agent). Institutions and intermediaries that use certain proprietary systems of the Advisor may place orders to buy or sell electronically through those systems. Transactions will only occur on days the New York Stock Exchange is open. The Fund has no investment minimums, however, the financial institutions and intermediaries that sell the Fund's shares may have established minimum values for the accounts that they handle.

Tax Information: The Fund's distributions are taxable, and generally will be taxed as ordinary income, capital gains, or some combination of both, unless you are investing through a tax-advantaged arrangement, such as a 401(k) plan or an individual retirement account. Withdrawals from such tax-advantaged arrangements may be subject to tax.

GUIDEMARK® SMALL/MID CAP CORE FUND

Investment Objective

GuideMark® Small/Mid Cap Core Fund (the "Fund") seeks capital appreciation over the long term.

Fees and Expenses of the Fund

The following table describes the fees and expenses that you may pay if you buy, hold, and sell shares of the Fund. You may pay other fees, such as brokerage commissions and other fees to financial intermediaries, which are not reflected in the table and example below:

Shareholder Fees (fees paid directly from your investment)	None
Annual Fund Operating Expenses	
(expenses that you pay each year as a percentage of the value of your investment)	
Management Fees	0.57%
Distribution and/or Service (12b-1) Fees	None
Other Expenses	0.60%
Administrative Service Fees	0.25%
All Other Expenses	0.35%
Total Annual Fund Operating Expenses ⁽¹⁾	1.17%

⁽¹⁾ Note that the amount of Total Annual Fund Operating Expenses shown in the above table will differ from the Ratio of Expenses to Average Net Assets included in the "Financial Highlights" section of the Prospectus which reflects the operating expenses of the Fund and includes the expense reductions generated when the Fund loaned its portfolio securities.

Example

The following Example is intended to help you compare the cost of investing in Service Shares of the Fund with the cost of investing in other mutual funds. The Example assumes that you invest \$10,000 in Service Shares of the Fund for the time periods indicated and then redeem all of your shares at the end of those periods. The Example also assumes that your investment has a 5% return each year and that the Fund's operating expenses remain the same. Although your actual costs may be higher or lower, based on these assumptions your costs would be:

1 Year	3 Years	5 Years	10 Years
\$119	\$372	\$644	\$1,420

Portfolio Turnover

The Fund pays transaction costs, such as commissions, when it buys and sells securities (or "turns over" its portfolio). A higher portfolio turnover rate may indicate higher transaction costs and may result in higher taxes when Fund shares are held in a taxable account. These costs, which are not reflected in annual fund operating expenses or in the Example, affect the Fund's performance. During the most recent fiscal year, the Fund's portfolio turnover rate was 24.59% of the average value of its portfolio.

Principal Investment Strategies of the Fund

Under normal circumstances, the Fund invests at least 80% of its assets in the securities of small-to-medium capitalization companies. The Fund considers "small-to-medium capitalization companies" to be companies, at the time of purchase, whose market capitalizations are within the range of the market capitalizations in the Russell 2500TM Index.

The Fund may invest in derivatives such as futures, forwards and other similar instruments in order to "equitize" cash balances by gaining exposure to relevant equity markets. To the extent that derivatives have economic characteristics similar to the securities of small-to-medium capitalization companies, they will be counted as such for purposes of the Fund's 80% investment policy.

The sub-advisor uses a rules-based methodology that emphasizes quantitatively-based stock selection, portfolio construction and efficient implementation. The Fund seeks to capture common sources of active equity returns, including the following factors: value (i.e., how attractively a stock is priced relative to its "fundamentals," such as book value and free cash flow), momentum (i.e., whether a company's share price is trending up or down) and quality (i.e., profitability). The sub-advisor seeks to capitalize on the low correlations in returns across these factors by diversifying exposure to securities selected based on such factors. The sub-advisor may, in its discretion, make changes to its quantitative techniques, or use other quantitative techniques that are based on the sub-advisor's proprietary research.

The sub-advisor constructs the Fund's portfolio by investing in the securities comprising the Russell 2500TM Index and adjusting the relative weight of each security based on the security's attractiveness when evaluated based on the factors as described above, subject to the Fund being constrained to long-only positions. Based on the sub-advisor's judgment, the Fund expects that its portfolio will be

overweight with respect to certain securities (i.e., the Fund will hold a greater percentage of those securities than the index) and underweight with respect to others (i.e., the Fund will hold a lesser percentage of those securities than the index), and that such weightings may change over time. The percentage of the Fund's portfolio exposed to any single security will vary from time to time as the weightings of the securities within the Fund change. The degree to which components of the Fund represent certain sectors or industries may change over time.

The Fund lends its portfolio securities to seek to generate additional income.

Principal Risks of Investing in the Fund

The risks associated with an investment in the Fund can increase during times of significant market volatility. There is the risk that you could lose all or a portion of the money you have invested in the Fund. Different risks may be more significant at different times depending on market conditions or other factors. The following risks could affect the value of your investment in the Fund:

- Management Risk: An investment or allocation strategy used by the Advisor or a sub-advisor may fail to produce the intended results.
- Market Risk: The value of the Fund's investments and the net asset values of the shares of the Fund will fluctuate in response to various market and economic factors related to the equity and fixed income markets as well as the financial condition and prospects of companies in which the Fund invests.
- *Growth Investment Risk:* The Fund's investments in growth-oriented securities may be subject to greater price volatility and may be more sensitive to changes in the issuer's current or expected earnings than other equity securities.
- *Value Investment Risk:* The Fund's investments in value-oriented securities may be out of favor and potentially undervalued in the marketplace due to adverse business, industry or other developments. The Fund's investments in value-oriented securities may not reach what the Fund's sub-advisor believes are their full value.
- Quantitative Investment Techniques Risk: Quantitative models may contain design flaws. In addition, quantitative investment techniques may rely on inaccurate assumptions or data inputs, and the Fund may be adversely affected by errors or limitations in the construction and implementation of these techniques.
- Small and Medium Capitalization Company Risk: Small and medium capitalization companies often have narrower markets, fewer products or services to offer and more limited managerial and financial resources than do larger, more established companies. As a result, their performance can be more volatile, and they face a greater risk of business failure, which could increase the volatility and risk of loss of the Fund's assets.
- Derivatives Risk: A derivative is an instrument with a value based on the performance of an underlying currency, security, index or other reference asset. The use of derivatives involves risks different from, or greater than, the risks associated with investing in more traditional investments. Derivatives involve costs, may create leverage and may be illiquid, volatile, and difficult to value. The Fund may not be able to close out or sell a derivative position at a particular time or at an anticipated price. The use of derivatives could also result in a loss if the counterparty to the transaction does not perform as promised, including because of such counterparty's bankruptcy or insolvency. The investment results achieved by the use of derivatives by the Fund may not match or fully offset changes in the value of the underlying currency, security, index or other reference asset that it was attempting to hedge or the investment opportunity the Fund was attempting to pursue.
- Liquidity Risk: Liquidity risk is the risk that certain investments may be difficult or impossible to buy or sell at the time and price that a Fund would like to buy or sell the security.
- Securities Lending Risk: When the Fund lends its portfolio securities, the Fund is subject to the risk that the borrower may fail to return the securities in a timely manner or at all, resulting in a loss to the Fund and/or a delay in recovering the loaned securities. The Fund could also lose money in connection with securities lending transactions if it does not recover the loaned securities and/or the value of the collateral falls, including the value of investments made with cash collateral. Securities lending also may have certain adverse tax consequences. The Fund is not obligated to engage in securities lending, and may discontinue its securities lending activities at any time.

Performance

The bar chart and table that follow illustrate annual returns for Service Shares of the Fund for periods ended December 31. This information is intended to give you some indication of the risks of investing in the Fund by showing changes in the Fund's performance from year to year and how the Fund's average annual returns over time compare with those of a broad measure of market performance. The Fund's past performance (before and after taxes) is not necessarily an indication of how the Fund will perform in the future. The Fund changed its investment strategies on October 9, 2015. The performance set forth below prior to such date is attributable to the previous investment strategies and different sub-advisors.

GUIDEMARK® SMALL/MID CAP CORE FUND – SERVICE SHARES

Calendar Year Returns as of 12/31



2013 2014 2015 2016 2017 2018 2019 2020 2021 2022

The year-to-date performance of the Fund's Service Shares as of June 30, 2023 was 7.96%.

During the period shown on the bar chart, the Fund's best and worst quarters are shown below:

Best Quarter: Quarter ended June 30, 2020 27.45% Worst Quarter: Quarter ended March 31, 2020 -29.92%

Average Annual Total Returns for Periods Ended December 31, 2022			
	One Year	Five Years	Ten Years
Small/Mid Cap Core Fund – Service Shares			
Return Before Taxes	-18.28%	6.76%	9.87%
Return After Taxes on Distributions	-18.71%	5.62%	8.27%
Return After Taxes on Distributions and Sale of Fund Shares	-10.51%	5.30%	7.82%
Russell 2500 TM Index			
(reflects no deduction for fees, expenses or taxes)	-18.37%	5.89%	10.03%

After-tax returns are calculated using the historical highest individual federal marginal income tax rates, and do not reflect the impact of state and local taxes. Actual after-tax returns depend on your tax situation and may differ from those shown. In addition, the after-tax returns shown are not relevant to investors who hold their Fund shares through tax-advantaged arrangements such as 401(k) plans and individual retirement accounts because such accounts are only subject to taxes upon withdrawal. In certain cases, the figure representing "Return After Taxes on Distributions and Sale of Fund Shares" may be higher than the other return figures for the same period. A higher after-tax return results when a capital loss occurs upon redemption and provides an assumed tax deduction that benefits the investor.

Investment Advisor and Sub-Advisor

AssetMark, Inc. ("AssetMark" or the "Advisor") is the investment advisor for the Fund. Goldman Sachs Asset Management, L.P. ("GSAM") is the sub-advisor for the Fund.

Portfolio Manager: The Fund's investment decisions are made by the following portfolio managers:

Portfolio Manager	Position with GSAM	to the Fund
Karhan E. Akcoglu	Vice President	Since 2021
Andrew Alford	Managing Director	Since January 2023

Purchase and Sale of Fund Shares: Financial institutions and intermediaries on behalf of their clients may purchase or sell shares through U.S. Bancorp Fund Services, LLC, doing business as U.S. Bank Global Fund Services, the Fund's transfer agent (or its authorized agent). Institutions and intermediaries that use certain proprietary systems of the Advisor may place orders to buy or sell electronically through those systems. Transactions will only occur on days the New York Stock Exchange is open. The Fund has no investment minimums, however, the financial institutions and intermediaries that sell the Fund's shares may have established minimum values for the accounts that they handle.

Tax Information: The Fund's distributions are taxable, and generally will be taxed as ordinary income, capital gains, or some combination of both, unless you are investing through a tax-advantaged arrangement, such as a 401(k) plan or an individual retirement account. Withdrawals from such tax-advantaged arrangements may be subject to tax.

GUIDEMARK® WORLD EX-US FUND

Investment Objective

GuideMark® World ex-US Fund (the "Fund") seeks capital appreciation over the long term.

Fees and Expenses of the Fund

The following table describes the fees and expenses that you may pay if you buy, hold, and sell shares of the Fund. You may pay other fees, such as brokerage commissions and other fees to financial intermediaries, which are not reflected in the table and example below:

Shareholder Fees (fees paid directly from your investment)	None
Annual Fund Operating Expenses (expenses that you pay each year as a percentage of the value of your investment)	
Management Fees	0.50%
Distribution and/or Service (12b-1) Fees	None
Other Expenses	0.76%
Administrative Service Fees	0.25%
All Other Expenses	0.51%
Acquired Fund Fees and Expenses ⁽¹⁾	0.01%
Total Annual Fund Operating Expenses ⁽²⁾	1.27%
Fee Waiver and/or Expense Assumption ⁽³⁾	-0.10%
Total Annual Fund Operating Expenses (After Fee Waiver and/or Expense Assumption)(2)(3)	1.17%

- (1) "Acquired Fund Fees and Expenses" ("AFFE") are indirect fees and expenses that the Fund incurs from investing in the shares of other investment companies, including money market funds and other mutual funds, closed end funds, business development companies or certain exchange-traded funds.
- (2) Note that the amount of Total Annual Fund Operating Expenses shown in the above table will differ from the Ratio of Expenses to Average Net Assets included in the "Financial Highlights" section of the Prospectus which reflects the operating expenses of the Fund and does not include indirect expenses such as AFFE, but includes the expense reductions generated when the Fund loaned its portfolio securities.
- (3) AssetMark, Inc. ("AssetMark" or the "Advisor") has contractually agreed through July 31, 2024, to waive its advisory fees and/or assume expenses otherwise payable by the Fund to the extent necessary to ensure that Total Annual Fund Operating Expenses (excluding taxes, interest, trading costs, acquired fund fees and expenses, expenses paid with securities lending expense offset credits and non-routine expenses) do not exceed 1.14% of average daily net assets. This expense limitation agreement may not be terminated prior to July 31, 2024 unless the Board of Trustees consents to an earlier revision or termination. Under the expense limitation agreement, AssetMark may recoup waived fees and expenses borne for a three-year period under specified conditions. No recoupment will be paid to AssetMark if the Fund's current Total Annual Fund Operating Expenses exceed the expense limitation in effect at the time fees were waived or expenses were reimbursed.

Example

The following Example is intended to help you compare the cost of investing in Service Shares of the Fund with the cost of investing in other mutual funds. The Example assumes that you invest \$10,000 in Service Shares of the Fund for the time periods indicated and then redeem all of your shares at the end of those periods. The Example also assumes that your investment has a 5% return each year and that the Fund's operating expenses remain the same. The Example reflects adjustments made to the Fund's operating expenses due to the fee waiver and/or expense assumption by the Advisor for the 1-year number only. Although your actual costs may be higher or lower, based on these assumptions your costs would be:

1 Year	3 Years	5 Years	10 Years
\$119	\$393	\$687	\$1,525

Portfolio Turnover

The Fund pays transaction costs, such as commissions, when it buys and sells securities (or "turns over" its portfolio). A higher portfolio turnover rate may indicate higher transaction costs and may result in higher taxes when Fund shares are held in a taxable account. These costs, which are not reflected in annual fund operating expenses or in the Example, affect the Fund's performance. During the most recent fiscal year, the Fund's portfolio turnover rate was 54.13% of the average value of its portfolio.

Principal Investment Strategies of the Fund

Under normal circumstances, the Fund invests at least 80% of its assets in equity securities. The Fund invests primarily in equity securities incorporated or traded outside the United States. Generally, the Fund's assets will be invested in securities of companies located in developed countries. The Fund considers developed countries to be those defined by the MSCI World ex-USA Index. The Fund will, under normal circumstances, invest in a minimum of three countries outside of the United States.

The Fund's investments in equity securities may include common stocks, unit stocks, stapled securities, exchange-traded funds ("ETFs") and preferred stocks of companies of any size capitalization. The Fund also may invest in depositary receipts, including American Depositary Receipts ("ADRs") of foreign companies and Global Depositary Receipts ("GDRs"). Depositary receipts are typically issued by a U.S. or foreign bank or trust company and evidence ownership of underlying securities issued by a foreign corporation.

The Fund also may invest in derivatives such as futures, forwards and other similar instruments in order to (i) "equitize" cash balances by gaining exposure to relevant equity markets; and (ii) hedge exposure to foreign currencies. The Fund may engage in currency futures and currency forwards for the purpose of hedging exposures within the Fund to non-dollar-denominated assets. In general, the use of currency derivatives for hedging may reduce the overall risk level of the Fund, albeit at a cost that may lower overall performance. To the extent that derivatives have economic characteristics similar to equity securities, they will be counted as such for purposes of the Fund's 80% investment policy.

The sub-advisor uses a rules-based methodology that emphasizes quantitatively-based stock selection, portfolio construction and efficient implementation. The Fund seeks to capture common sources of active equity returns, including the following factors: value (i.e., how attractively a stock is priced relative to its "fundamentals," such as book value and free cash flow), momentum (i.e., whether a company's share price is trending up or down) and quality (i.e., profitability). The sub-advisor seeks to capitalize on the low correlations in returns across these factors by diversifying exposure to securities selected based on such factors. The sub-advisor may, in its discretion, make changes to its quantitative techniques, or use other quantitative techniques that are based on the sub-advisor's proprietary research.

The sub-advisor constructs the Fund's portfolio by investing in the securities comprising the MSCI World ex-USA Index and adjusting the relative weight of each security based on the security's attractiveness when evaluated based on the factors as described above, subject to the Fund being constrained to long-only positions. Based on the sub-advisor's judgment, the Fund expects that its portfolio will be overweight with respect to certain securities (i.e., the Fund will hold a greater percentage of those securities than the index) and underweight with respect to others (i.e., the Fund will hold a lesser percentage of those securities than the index), and that such weightings may change over time. The percentage of the Fund's portfolio exposed to any single security will vary from time to time as the weightings of the securities within the Fund change. The degree to which components of the Fund represent certain sectors or industries may change over time.

The Fund lends its portfolio securities to seek to generate additional income.

Principal Risks of Investing in the Fund

The risks associated with an investment in the Fund can increase during times of significant market volatility. There is the risk that you could lose all or a portion of the money you have invested in the Fund. Different risks may be more significant at different times depending on market conditions or other factors. The following risks could affect the value of your investment in the Fund:

- Management Risk: An investment or allocation strategy used by the Advisor or a sub-advisor may fail to produce the intended results.
- *Market Risk:* The value of the Fund's investments and the net asset values of the shares of the Fund will fluctuate in response to various market and economic factors related to the equity and fixed income markets as well as the financial condition and prospects of companies in which the Fund invests.
- *Growth Investment Risk:* The Fund's investments in growth-oriented securities may be subject to greater price volatility and may be more sensitive to changes in the issuer's current or expected earnings than other equity securities.
- *Value Investment Risk:* The Fund's investments in value-oriented securities may be out of favor and potentially undervalued in the marketplace due to adverse business, industry or other developments. The Fund's investments in value-oriented securities may not reach what the Fund's sub-advisor believes are their full value.
- Quantitative Investment Techniques Risk: Quantitative models may contain design flaws. In addition, quantitative investment techniques may rely on inaccurate assumptions or data inputs, and the Fund may be adversely affected by errors or limitations in the construction and implementation of these techniques.
- Small and Medium Capitalization Company Risk: Small and medium capitalization companies often have narrower markets, fewer products or services to offer and more limited managerial and financial resources than do larger, more established companies. As a result, their performance can be more volatile, and they face a greater risk of business failure, which could increase the volatility and risk of loss of the Fund's assets.
- Foreign Securities Risk: The risks of investing in ADRs, GDRs and foreign securities can increase the potential for losses in the Fund and may include currency fluctuations, political and economic instability, less government regulation, less publicly available information, limited trading markets, differences in financial reporting standards, fewer protections for passive investors and less stringent regulation of securities markets.

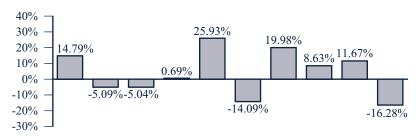
- Derivatives Risk: A derivative is an instrument with a value based on the performance of an underlying currency, security, index or other reference asset. The use of derivatives involves risks different from, or greater than, the risks associated with investing in more traditional investments. Derivatives involve costs, may create leverage, and may be illiquid, volatile, and difficult to value. The Fund may not be able to close out or sell a derivative position at a particular time or at an anticipated price. In addition, the use of currency derivatives may not match or fully offset changes in the value of the underlying non-dollar-denominated or bank assets. The use of derivatives could also result in a loss if the counterparty to the transaction does not perform as promised, including because of such counterparty's bankruptcy or insolvency. The investment results achieved by the use of derivatives by the Fund may not match or fully offset changes in the value of the underlying currency, security, index or other reference asset that it was attempting to hedge or the investment opportunity the Fund was attempting to pursue. For example, with currency derivatives, there may be an imperfect correlation between a Fund's portfolio holdings of securities denominated in a particular currency and the currencies underlying the currency derivatives entered into by the Fund.
- Liquidity Risk: Liquidity risk is the risk that certain investments may be difficult or impossible to buy or sell at the time and price that a Fund would like to buy or sell the security.
- Exchange-Traded Funds Risk: An ETF may represent a portfolio of securities, or may use derivatives in pursuit of its stated objective. The risks of owning an ETF generally reflect the risks of owning the underlying securities held by the ETF, although a lack of liquidity in an ETF could result in it being more volatile. In addition, ETF shares may trade at a premium or discount relative to their net asset value. ETFs have management fees and other expenses which the Fund will indirectly bear.
- Securities Lending Risk: When the Fund lends its portfolio securities, the Fund is subject to the risk that the borrower may fail to return the securities in a timely manner or at all, resulting in a loss to the Fund and/or a delay in recovering the loaned securities. The Fund could also lose money in connection with securities lending transactions if it does not recover the loaned securities and/or the value of the collateral falls, including the value of investments made with cash collateral. Securities lending also may have certain adverse tax consequences. The Fund is not obligated to engage in securities lending, and may discontinue its securities lending activities at any time.

Performance

The bar chart and table that follow illustrate annual returns for Service Shares of the Fund for periods ended December 31. This information is intended to give you some indication of the risks of investing in the Fund by showing changes in the Fund's performance from year to year and how the Fund's average annual returns over time compare with those of a broad measure of market performance. The Fund's past performance (before and after taxes) is not necessarily an indication of how the Fund will perform in the future. The Fund changed its investment strategies on October 9, 2015. The performance set forth below prior to such date is attributable to the previous investment strategies and different sub-advisors.

GUIDEMARK® WORLD EX-US FUND – SERVICE SHARES

Calendar Year Returns as of 12/31



2013 2014 2015 2016 2017 2018 2019 2020 2021 2022

The year-to-date performance of the Fund's Service Shares as of June 30, 2023 was 10.52%.

During the period shown on the bar chart, the Fund's best and worst quarters are shown below:

Best Quarter: Quarter ended December 31, 2022 17.76% Worst Quarter: Quarter ended March 31, 2020 -22.94%

Average Annual Total Returns for Periods Ended December 31, 2022			
	One Year	Five Years	Ten Years
World ex-US Fund – Service Shares			
Return Before Taxes	-16.28%	0.92%	3.22%
Return After Taxes on Distributions	-16.66%	0.67%	2.97%
Return After Taxes on Distributions and Sale of Fund Shares	-8.98%	0.91%	2.68%
MSCI World ex-USA Index			
(reflects no deduction for fees, expenses or taxes)	-13.82%	2.32%	5.11%

After-tax returns are calculated using the historical highest individual federal marginal income tax rates, and do not reflect the impact of state and local taxes. Actual after-tax returns depend on your tax situation and may differ from those shown. In addition, the after-tax returns shown are not relevant to investors who hold their Fund shares through tax-advantaged arrangements such as 401(k) plans and individual retirement accounts because such accounts are only subject to taxes upon withdrawal. In certain cases, the figure representing "Return After Taxes on Distributions and Sale of Fund Shares" may be higher than the other return figures for the same period. A higher after-tax return results when a capital loss occurs upon redemption and provides an assumed tax deduction that benefits the investor.

Investment Advisor and Sub-Advisor

AssetMark, Inc. ("AssetMark" or the "Advisor") is the investment advisor for the Fund. Goldman Sachs Asset Management, L.P. ("GSAM") is the sub-advisor for the Fund.

Portfolio Manager: The Fund's investment decisions are made by the following portfolio managers:

Portfolio Manager	Position with GSAM	Length of Service to the Fund
Karhan E. Akcoglu	Vice President	Since 2021
Andrew Alford	Managing Director	Since January 2023

Purchase and Sale of Fund Shares: Financial institutions and intermediaries on behalf of their clients may purchase or sell shares through U.S. Bancorp Fund Services, LLC, doing business as U.S. Bank Global Fund Services, the Fund's transfer agent (or its authorized agent). Institutions and intermediaries that use certain proprietary systems of the Advisor may place orders to buy or sell electronically through those systems. Transactions will only occur on days the New York Stock Exchange is open. The Fund has no investment minimums, however, the financial institutions and intermediaries that sell the Fund's shares may have established minimum values for the accounts that they handle.

Tax Information: The Fund's distributions are taxable, and generally will be taxed as ordinary income, capital gains, or some combination of both, unless you are investing through a tax-advantaged arrangement, such as a 401(k) plan or an individual retirement account. Withdrawals from such tax-advantaged arrangements may be subject to tax.

GUIDEMARK® CORE FIXED INCOME FUND

Investment Objective

GuideMark® Core Fixed Income Fund (the "Fund") seeks to provide current income consistent with low volatility of principal.

Fees and Expenses of the Fund

The following table describes the fees and expenses that you may pay if you buy, hold, and sell shares of the Fund. You may pay other fees, such as brokerage commissions and other fees to financial intermediaries, which are not reflected in the table and example below:

Shareholder Fees (fees paid directly from your investment)	None
Annual Fund Operating Expenses (expenses that you pay each year as a percentage of the value of your investment)	
Management Fees	0.40%
Distribution and/or Service (12b-1) Fees	None
Other Expenses	0.59%
Administrative Service Fees	0.25%
All Other Expenses	0.34%
Total Annual Fund Operating Expenses	0.99%
Fee Waiver and/or Expense Assumption ⁽¹⁾	-0.04%
Total Annual Fund Operating Expenses (After Fee Waiver and/or Expense Assumption)(1)(2)	0.95%

- (1) AssetMark, Inc. ("AssetMark" or the "Advisor") has contractually agreed through July 31, 2024, to waive its advisory fees and/or assume expenses otherwise payable by the Fund to the extent necessary to ensure that Total Annual Fund Operating Expenses (excluding taxes, interest, trading costs, acquired fund fees and expenses, expenses paid with securities lending expense offset credits and non-routine expenses) do not exceed 0.94% of average daily net assets. This expense limitation agreement may not be terminated prior to July 31, 2024 unless the Board of Trustees consents to an earlier revision or termination. Under the expense limitation agreement, AssetMark may recoup waived fees and expenses borne for a three-year period under specified conditions. No recoupment will be paid to AssetMark if the Fund's current Total Annual Fund Operating Expenses exceed the expense limitation in effect at the time fees were waived or expenses were reimbursed.
- (2) Note that the amount of Total Annual Fund Operating Expenses shown in the above table will differ from the Ratio of Expenses to Average Net Assets included in the "Financial Highlights" section of the Prospectus which reflects the operating expenses of the Fund and includes the expense reductions generated when the Fund loaned its portfolio securities.

Example

The following Example is intended to help you compare the cost of investing in Service Shares of the Fund with the cost of investing in other mutual funds. The Example assumes that you invest \$10,000 in Service Shares of the Fund for the time periods indicated and then redeem all of your shares at the end of those periods. The Example also assumes that your investment has a 5% return each year and that the Fund's operating expenses remain the same. The Example reflects adjustments made to the Fund's operating expenses due to the fee waiver and/or expense assumption by the Advisor for the 1-year number only. Although your actual costs may be higher or lower, based on these assumptions your costs would be:

1 Year	3 Years	5 Years	10 Years
\$97	\$311	\$543	\$1,209

Portfolio Turnover

The Fund pays transaction costs, such as commissions, when it buys and sells securities (or "turns over" its portfolio). A higher portfolio turnover rate may indicate higher transaction costs and may result in higher taxes when Fund shares are held in a taxable account. These costs, which are not reflected in annual fund operating expenses or in the Example, affect the Fund's performance. During the most recent fiscal year, the Fund's portfolio turnover rate was 252.14% of the average value of its portfolio.

Principal Investment Strategies of the Fund

Under normal circumstances, the Fund will invest at least 80% of its assets in fixed income securities.

The Fund will primarily invest in fixed income securities that are rated investment grade or better (i.e., rated in one of the four highest rating categories by a Nationally Recognized Statistical Rating Organization ("NRSRO") or determined to be of comparable quality by the Fund's sub-advisor if the security is unrated). The fixed income securities in which the Fund invests may have maturities of any length.

The Fund is designed to allow the sub-advisor to invest in the core sectors of the U.S. domestic fixed income market (as defined by the Fund's benchmark index) while seeking to maintain the Fund's duration within a relatively close range to the duration of the Fund's benchmark index. Duration is a measure of the sensitivity of the price of a debt security (or a portfolio of debt securities) to changes in interest rates. The prices of debt securities with shorter durations generally will be less affected by changes in interest rates than the prices of debt securities with longer durations.

The sub-advisor combines top-down views with bottom-up driven research to manage the Fund's assets. Top-down views set by the portfolio management team determine risk targets, sector allocation, duration and yield curve positioning. Sector teams are responsible for credit research and building bottom-up driven sector portfolios that meet the targets set by the portfolio management team.

While the Fund will primarily invest in fixed income securities that are rated investment grade, the Fund may, at times, hold debt securities that are rated below investment grade as a result of downgrades in the rating of the securities subsequent to their purchase by the Fund.

The Fund may buy and sell certain types of exchange-traded and over-the-counter derivative instruments for duration and risk management purposes and otherwise in pursuit of the Fund's investment objective. The types of derivatives in which the Fund may invest include, but are not limited to, futures contracts, swaps agreements and options.

The Fund lends its portfolio securities to seek to generate additional income.

Principal Risks of Investing in the Fund

The risks associated with an investment in the Fund can increase during times of significant market volatility. There is the risk that you could lose all or a portion of the money you have invested in the Fund. Different risks may be more significant at different times depending on market conditions or other factors. The following risks could affect the value of your investment in the Fund:

- Management Risk: An investment or allocation strategy used by the Advisor or a sub-advisor may fail to produce the intended results.
- *Market Risk:* The value of the Fund's investments and the net asset values of the shares of the Fund will fluctuate in response to various market and economic factors related to the equity and fixed income markets as well as the financial condition and prospects of companies or issuers in which the Fund invests.
- *Interest Rate Risk:* The market value of fixed income securities will fluctuate with changes in interest rates. For example, when interest rates rise, the market value of fixed income securities declines. If the market value of the Fund's investments decreases, investors in the Fund may lose money.
- Mortgage- and Asset-Backed Securities Risk: Mortgage- and asset-backed securities are subject to prepayment risk, which is the risk that the borrower will prepay some or all of the principal owed to the issuer. If that happens, the Fund may have to replace the security by investing the proceeds in a less attractive security.
- Derivatives Risk: A derivative is an instrument with a value based on the performance of an underlying currency, security, index or other reference asset. The use of derivatives involves risks different from, or greater than, the risks associated with investing in more traditional investments. Derivatives involve costs, may create leverage, and may be illiquid, volatile, and difficult to value. The Fund may not be able to close out or sell a derivative position at a particular time or at an anticipated price. The use of derivatives could also result in a loss if the counterparty to the transaction does not perform as promised, including because of such counterparty's bankruptcy or insolvency. The investment results achieved by the use of derivatives by the Fund may not match or fully offset changes in the value of the underlying currency, security, index or other reference asset that it was attempting to hedge or the investment opportunity the Fund was attempting to pursue.
- Debt/Fixed Income Securities Risk: An increase in interest rates typically causes a fall in the value of the debt securities in which the Fund may invest. Conversely, very low or negative interest rates may heighten the Fund's susceptibility to interest rate risk and diminish yield and performance. The value of your investment in the Fund may change in response to changes in the credit ratings of the debt securities in the Fund's portfolio. Interest rates in the United States have been rising from at, or near, historic lows, which may increase the Fund's exposure to risks associated with rising interest rates. Moreover, rising interest rates or lack of market participants may lead to decreased liquidity in the bond and loan markets, making it more difficult for the Fund to sell its holdings at a time when the Fund's manager might wish to sell. Lower rated securities ("junk bonds") are generally subject to greater risk of loss of your money than higher rated securities. Issuers may (increase) decrease prepayments of principal when interest rates (fall) increase, affecting the maturity of the debt security and causing the value of the security to decline. To the extent the Fund or an Underlying Fund invests in derivatives tied to fixed income markets, the Fund or Underlying Fund may be more substantially exposed to these risks than a fund that does not invest in derivatives.
- *Credit Risk:* Individual issues of fixed income securities may be subject to the credit risk of the issuer. The issuer of a fixed income security may experience financial problems, causing it to be unable to meet its payment obligations.
- Tax Risk Inflation-Indexed Securities: Any increase in the principal amount of an inflation-indexed security may be included for tax purposes in the Fund's gross income, even though no cash attributable to such gross income has been received by the Fund. In such

event, the Fund may be required to make annual distributions to shareholders that exceed the cash it has otherwise received. In order to pay such distributions, the Fund may be required to raise cash by selling portfolio investments. The sale of such investments could result in capital gains to the Fund and additional capital gain distributions to shareholders. In addition, adjustments during the taxable year for deflation to an inflation-indexed bond held by the Fund may cause amounts previously distributed to shareholders in the taxable year as income to be characterized as a return of capital.

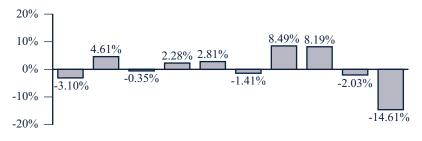
- U.S. Government Agency Obligations Risk: Government agency obligations have different levels of credit support and, therefore, different degrees of credit risk. Some securities issued by agencies and instrumentalities of the U.S. Government are supported by the full faith and credit of the United States, but others are neither insured nor guaranteed by the U.S. Government. For example, Connecticut Avenue Securities issued by the Federal National Mortgage Association and Structured Agency Credit Risk debt notes issued by the Federal Home Loan Mortgage Association carry no guarantee whatsoever and the risk of default associated with these securities would be borne by the Fund. The U.S. Department of the Treasury has the authority to provide financial support to these debt obligations, but no assurance can be given that the U.S. Government will do so.
- Liquidity Risk: Liquidity risk is the risk that certain investments may be difficult or impossible to buy or sell at the time and price that a Fund would like to buy or sell the security.
- Inflation-Indexed Securities Risk: Inflation-indexed securities have a tendency to react to changes in real interest rates. Real interest rates represent nominal (stated) interest rates lowered by the anticipated effect of inflation. In general, the price of an inflation-indexed security can decrease when real interest rates increase, and can increase when real interest rates decrease. Interest payments on inflation-indexed securities will fluctuate as the principal and/or interest is adjusted for inflation and can be unpredictable.
- *Maturity Risk:* The Fund may invest in fixed income securities with a range of maturities. Generally, the longer a security's maturity, the greater the risk that interest rate fluctuations may adversely affect the value of the security.
- Portfolio Turnover Risk: Depending on market and other conditions, the Fund may experience a high portfolio turnover, which may result in higher brokerage costs and transaction costs (which could reduce investment returns). Distributions of net short-term capital gains are taxable as ordinary income when Fund shares are held in a taxable account. A fund with a high portfolio turnover rate (a measure of how frequently assets within a fund are bought and sold) is more likely to generate short-term capital gains than a fund with a low portfolio turnover rate.
- Variable Rate Securities Risk: Changes in interest rates on variable rate securities may lag behind changes in market rates, causing the value of such securities to decline during periods of rising interest rates until their interest rates reset to market rates. During periods of declining interest rates, interest rates on variable rate securities generally reset downward, and their market value is unlikely to rise to the same extent as the value of comparable fixed rate securities.
- Collateralized Debt Obligations Risk: Collateralized debt obligations ("CDOs") are subject to the following risks: (i) the possibility that distributions from collateral securities will not be adequate to make interest or other payments; (ii) the quality of the collateral may decline in value or quality or go into default or be downgraded; (iii) a Fund may invest in tranches of a CDO that are subordinate to other classes; and (iv) the risk of disputes with the issuer, difficulty in valuing the security or unexpected investment results.
- Extension Risk: As interest rates rise, repayments of principal on certain debt securities, including, but not limited to, floating rate loans and mortgage-related securities, may occur at a slower rate than expected and the expected maturity of those securities could lengthen as a result. Securities that are subject to extension risk generally have a greater potential for loss when prevailing interest rates rise, which could cause their values to fall sharply. Interest-only and principal-only securities are especially sensitive to interest rate changes, which can affect not only their prices but can also change the income flows and repayment assumptions about those investments.
- Securities Lending Risk: When the Fund lends its portfolio securities, the Fund is subject to the risk that the borrower may fail to return the securities in a timely manner or at all, resulting in a loss to the Fund and/or a delay in recovering the loaned securities. The Fund could also lose money in connection with securities lending transactions if it does not recover the loaned securities and/or the value of the collateral falls, including the value of investments made with cash collateral. Securities lending also may have certain adverse tax consequences. The Fund is not obligated to engage in securities lending, and may discontinue its securities lending activities at any time.

Performance

The bar chart and table that follow illustrate annual returns for Service Shares of the Fund for periods ended December 31. This information is intended to give you some indication of the risks of investing in the Fund by showing changes in the Fund's performance from year to year and how the Fund's average annual returns over time compare with those of a broad measure of market performance. The Fund's past performance (before and after taxes) is not necessarily an indication of how the Fund will perform in the future.

GUIDEMARK® CORE FIXED INCOME FUND - SERVICE SHARES

Calendar Year Returns as of 12/31



2013 2014 2015 2016 2017 2018 2019 2020 2021 2022

The year-to-date performance of the Fund's Service Shares as of June 30, 2023 was 2.35%.

During the period shown on the bar chart, the Fund's best and worst quarters are shown below:

Best Quarter: Quarter ended June 30, 2020 4.44% Worst Quarter: Quarter ended March 31, 2022 -6.30%

Average Annual Total Returns for Periods Ended December 31, 2022			
	One Year	Five Years	Ten Years
Core Fixed Income Fund – Service Shares			
Return Before Taxes	-14.61%	-0.65%	0.28%
Return After Taxes on Distributions	-15.37%	-1.53%	-0.58%
Return After Taxes on Distributions and Sale of Fund Shares	-8.64%	-0.79%	-0.10%
Bloomberg U.S. Aggregate Bond Index			
(reflects no deduction for fees, expenses or taxes)	-13.01%	0.02%	1.06%

After-tax returns are calculated using the historical highest individual federal marginal income tax rates, and do not reflect the impact of state and local taxes. Actual after-tax returns depend on your tax situation and may differ from those shown. In addition, the after-tax returns shown are not relevant to investors who hold their Fund shares through tax-advantaged arrangements such as 401(k) plans and individual retirement accounts because such accounts are only subject to taxes upon withdrawal. In certain cases, the figure representing "Return After Taxes on Distributions and Sale of Fund Shares" may be higher than the other return figures for the same period. A higher after-tax return results when a capital loss occurs upon redemption and provides an assumed tax deduction that benefits the investor.

Investment Advisor and Sub-Advisor

AssetMark, Inc. ("AssetMark" or the "Advisor") is the investment advisor for the Fund. Wellington Management Company LLP ("Wellington Management") is the sub-advisor for the Fund.

I anoth of Service

Portfolio Managers: The Fund's investment decisions are made by the following portfolio managers:

Portfolio Manager	Position with Wellington Management	to the Fund
Campe Goodman, CFA	Senior Managing Director and Fixed Income Portfolio Manager	Since 2012
Joseph F. Marvan, CFA	Senior Managing Director and Fixed Income Portfolio Manager	Since 2012
Robert D. Burn, CFA	Senior Managing Director and Fixed Income Portfolio Manager	Since 2016

Purchase and Sale of Fund Shares: Financial institutions and intermediaries on behalf of their clients may purchase or sell shares through U.S. Bancorp Fund Services, LLC, doing business as U.S. Bank Global Fund Services, the Fund's transfer agent (or its authorized agent). Institutions and intermediaries that use certain proprietary systems of the Advisor may place orders to buy or sell electronically through those systems. Transactions will only occur on days the New York Stock Exchange is open. The Fund has no investment minimums, however, the financial institutions and intermediaries that sell the Fund's shares may have established minimum values for the accounts that they handle.

Tax Information: The Fund's distributions are taxable, and generally will be taxed as ordinary income, capital gains, or some combination of both, unless you are investing through a tax-advantaged arrangement, such as a 401(k) plan or an individual retirement account. Withdrawals from such tax-advantaged arrangements may be subject to tax.

GUIDEPATH® GROWTH ALLOCATION FUND

Investment Objective

GuidePath® Growth Allocation Fund (the "Fund") seeks to maximize total return, consisting of a combination of long-term capital appreciation and current income, while moderating risk and volatility in the portfolio.

Fees and Expenses of the Fund

The following table describes the fees and expenses that you may pay if you buy, hold, and sell shares of the Fund. You may pay other fees, such as brokerage commissions and other fees to financial intermediaries, which are not reflected in the table and example below:

Shareholder Fees (fees paid directly from your investment)	None
Annual Fund Operating Expenses (expenses that you pay each year as a percentage of the value of your investment)	
Management Fees	0.25%
Distribution and/or Service (12b-1) Fees	None
Other Expenses	0.44%
Administrative Service Fees	0.25%
All Other Expenses	0.19%
Acquired Fund Fees and Expenses ⁽¹⁾	0.15%
Total Annual Fund Operating Expenses ⁽²⁾	0.84%

 [&]quot;Acquired Fund Fees and Expenses" ("AFFE") are indirect fees and expenses that the Fund incurs from investing in the shares of other investment companies, including money market funds and other mutual funds, closed end funds, business development companies or certain exchange-traded funds.

Example

The following Example is intended to help you compare the cost of investing in Service Shares of the Fund with the cost of investing in other mutual funds. The Example assumes that you invest \$10,000 in Service Shares of the Fund for the time periods indicated and then redeem all of your shares at the end of those periods. The Example also assumes that your investment has a 5% return each year and that the Fund's operating expenses remain the same. Although your actual costs may be higher or lower, based on these assumptions your costs would be:

1 Year	3 Years	5 Years	10 Years
\$86	\$268	\$466	\$1.037

Portfolio Turnover

The Fund pays transaction costs, such as commissions, when it buys and sells securities (or "turns over" its portfolio). A higher portfolio turnover rate may indicate higher transaction costs and may result in higher taxes when Fund shares are held in a taxable account. These costs, which are not reflected in annual fund operating expenses or in the Example, affect the Fund's performance. During the most recent fiscal year, the Fund's portfolio turnover rate was 22.84% of the average value of its portfolio.

Principal Investment Strategies of the Fund

The Fund operates as a fund of funds, investing primarily in registered mutual funds, including exchange-traded funds ("ETFs"). The funds in which the Fund may invest are referred to herein as the "Underlying Funds." The Advisor believes that investing in Underlying Funds provides the Fund with an efficient means of creating a portfolio that provides investors with indirect exposure to a broad range of securities. By investing in the Fund, you will indirectly bear fees and expenses of the Underlying Funds in addition to the Fund's direct fees and expenses. In order to obtain exposure to certain markets, asset classes or active management styles, the Fund may buy Underlying Funds managed by the Advisor or its affiliates, which, in turn, invest in various securities, including ETFs. The Fund may also invest directly in securities and other exchange-traded products, such as exchange-traded notes ("ETNs").

In seeking to maximize total return, under normal circumstances, the Fund's assets are allocated, either directly or indirectly via the Underlying Funds, among various asset classes, including domestic and international equity securities (including American Depositary Receipts ("ADRs") and Global Depositary Receipts ("GDRs")) and domestic and international fixed income securities. The intention is to capture broad capital market returns, while seeking to balance the pursuit of maximum total return against the control of risk in the portfolio.

⁽²⁾ Note that the amount of Total Annual Fund Operating Expenses shown in the above table will differ from the Ratio of Expenses to Average Net Assets included in the "Financial Highlights" section of the Prospectus which reflects the operating expenses of the Fund and does not include indirect expenses such as AFFE, but includes the expense reductions generated when the Fund loaned its portfolio securities.

In addition to the general allocation into equity, fixed income and cash equivalent asset classes, the Fund's assets are also typically allocated among a variety of sub-asset classes. The Fund's equity investments typically include, either directly or indirectly via the Underlying Funds, a mix of weightings of larger and smaller capitalization equity securities, growth and value stocks, and equity securities from developed and emerging international markets. The Fund's fixed income investments may be expected to be allocated, either directly or indirectly via the Underlying Funds, among corporate bonds, mortgage-backed or asset-backed securities, securities issued by the U.S. and foreign governments or their agencies and instrumentalities, and to higher-yielding bonds (sometimes referred to as "junk bonds"), including emerging market debt. Typically, a significant portion of the Fund's fixed income allocation will be in non-investment grade fixed income investments with varying maturities.

The Advisor's asset allocation decisions are based on different factors and analytical approaches, derived from asset allocation approaches developed by various research providers and considered by the Advisor in constructing the Fund's portfolio.

The Fund's asset allocation mix among equity, fixed income and cash equivalent money market securities is intended to generally remain consistent for longer periods of time. Under normal circumstances, the Fund is expected to allocate between 65% and 100% of its assets to equity securities or investments that provide exposure to equity securities. Over time, the asset allocation mix may change as a result of changing capital market assumptions. Under normal market conditions, the Fund is expected to allocate approximately 99% of its assets to equity securities or investments that provide exposure to equity securities and 1% of its assets to fixed income securities or investments that provide exposure to fixed income securities, including cash equivalents. The Fund also may allocate significant assets to international equity markets: up to 45% to developed international markets and up to 35% to emerging markets.

The Fund may invest in Underlying Funds that use derivatives for risk management purposes or as part of their investment strategies. An Underlying Fund may use derivatives to enhance returns, to manage or adjust the risk profile of the Underlying Fund, to replace more traditional direct investments, or to obtain exposure to certain markets.

The Fund lends its portfolio securities to seek to generate additional income.

Principal Risks of Investing in the Fund

The risks associated with an investment in the Fund can increase during times of significant market volatility. There is the risk that you could lose all or a portion of the money you have invested in the Fund. The Fund is subject to a number of risks either directly or indirectly through its investments in Underlying Funds. For purposes of this section, the term "Fund" should be read to mean the Fund and the Underlying Funds. The following risks could affect the value of your investment in the Fund:

- Fund of Funds Risk: The Fund is subject to fund of funds risk, which means that the ability of the Fund to meet its investment objective is directly related to the ability of the Underlying Funds to meet their investment objectives. There can be no assurance that either the Fund or the Underlying Funds will achieve their investment objectives. Additionally, each Fund may invest in other investment companies for which the Advisor or an affiliate serves as investment advisor (i.e., affiliated Underlying Funds). Such investments in the Underlying Funds could create a conflict of interest for the Advisor in managing the Fund's assets. By investing in the Fund, you will indirectly bear fees and expenses of the Underlying Funds in addition to the Fund's direct fees and expenses.
- Management Risk: An investment or allocation strategy used by the Advisor may fail to produce the intended results.
- Market Risk: The value of the Fund's investments and the net asset values of the shares of the Fund will fluctuate in response to various market and economic factors related to the equity and fixed income markets as well as the financial condition and prospects of companies in which the Fund invests.
- Exchange-Traded Funds Risk: An ETF may represent a portfolio of securities, or may use derivatives in pursuit of its stated objective. The risks of owning an ETF generally reflect the risks of owning the underlying securities held by the ETF, although a lack of liquidity in an ETF could result in it being more volatile. In addition, ETF shares may trade at a premium or discount relative to their net asset value. ETFs have management fees and other expenses which the Fund will indirectly bear.
- *Value Investment Risk:* The Fund's investments in value-oriented securities may be out of favor and potentially undervalued in the marketplace due to adverse business, industry or other developments. The Fund's investments in value-oriented securities may not reach what the Fund's Advisor believes are their full value.
- *Growth Investment Risk:* The Fund's investments in growth-oriented securities may be subject to greater price volatility and may be more sensitive to changes in the issuer's current or expected earnings than other equity securities.
- Small and Medium Capitalization Company Risk: Small and medium capitalization companies often have narrower markets, fewer products or services to offer and more limited managerial and financial resources than do larger, more established companies. As a result, their performance can be more volatile, and they face a greater risk of business failure, which could increase the volatility and risk of loss of the Fund's assets.
- Foreign Securities Risk: The risks of investing in foreign securities (including ADRs and GDRs) can increase the potential for losses in the Fund and may include currency fluctuations, political and economic instability, less government regulation, less publicly available information, limited trading markets, differences in financial reporting standards, fewer protections for passive investors and less stringent regulation of securities markets.

- Foreign Exchange Trading Risk: The trading of foreign currencies directly generates risks separate from those faced from the risks of inactive or indirect exposures to non-dollar denominated instruments, insofar as the Fund may experience a loss from the buying and selling of currencies without any related exposure to non-dollar-denominated assets.
- Emerging Markets Risk: In addition to the risks generally associated with investing in foreign securities described above, countries with emerging markets may also have relatively unstable governments, fewer shareholder protections, and more limited economies and securities markets.
- *Interest Rate Risk:* The market value of fixed income securities will fluctuate with changes in interest rates. For example, when interest rates rise, the market value of fixed income securities declines. If the market value of the Fund's investments decreases, investors in the Fund may lose money.
- High-Yield Debt Securities Risk: High-yield debt securities or "junk bonds" are debt securities rated below investment grade by an NRSRO. Junk bonds are subject to greater credit risk than higher-grade securities, have a greater risk of default and are considered speculative. Issuers of junk bonds are more likely to experience financial difficulties that may impair their ability to make principal and interest payments.
- Mortgage- and Asset-Backed Securities Risk: Mortgage- and asset-backed securities are subject to prepayment risk, which is the risk that the borrower will prepay some or all of the principal owed to the issuer. If that happens, the Fund may have to replace the security by investing the proceeds in a less attractive security.
- Derivatives Risk: A derivative is an instrument with a value based on the performance of an underlying currency, security, index or other reference asset. The use of derivatives involves risks different from, or greater than, the risks associated with investing in more traditional investments. Derivatives involve costs, may create leverage, and may be illiquid, volatile, and difficult to value. The Fund may not be able to close out or sell a derivative position at a particular time or at an anticipated price. The use of derivatives could also result in a loss if the counterparty to the transaction does not perform as promised, including because of such counterparty's bankruptcy or insolvency. The investment results achieved by the use of derivatives by the Fund may not match or fully offset changes in the value of the underlying currency, security, index or other reference asset that it was attempting to hedge or the investment opportunity the Fund was attempting to pursue.
- *Credit Risk:* Individual issues of fixed income securities may be subject to the credit risk of the issuer. This means that the issuer of a fixed income security, or in the case of a municipal security, the underlying municipality, may experience financial problems, causing it to be unable to meet its payment obligations.
- *U.S. Government Agency Obligations Risk:* Government agency obligations have different levels of credit support and, therefore, different degrees of credit risk. Some securities issued by agencies and instrumentalities of the U.S. Government are supported by the full faith and credit of the United States, but others are neither insured nor guaranteed by the U.S. Government. The U.S. Department of the Treasury has the authority to provide financial support to these debt obligations, but no assurance can be given that the U.S. Government will do so.
- Debt/Fixed Income Securities Risk: An increase in interest rates typically causes a fall in the value of the debt securities in which the Fund may invest. Conversely, very low or negative interest rates may heighten the Fund's susceptibility to interest rate risk and diminish yield and performance. The value of your investment in the Fund may change in response to changes in the credit ratings of the debt securities in the Fund's portfolio. Interest rates in the United States have been rising from at, or near, historic lows, which may increase the Fund's exposure to risks associated with rising interest rates. Moreover, rising interest rates or lack of market participants may lead to decreased liquidity in the bond and loan markets, making it more difficult for the Fund to sell its holdings at a time when the Fund's manager might wish to sell. Lower rated securities ("junk bonds") are generally subject to greater risk of loss of your money than higher rated securities. Issuers may (increase) decrease prepayments of principal when interest rates (fall) increase, affecting the maturity of the debt security and causing the value of the security to decline. To the extent the Fund or an Underlying Fund invests in derivatives tied to fixed income markets, the Fund or Underlying Fund may be more substantially exposed to these risks than a fund that does not invest in derivatives.
- Securities Lending Risk: When the Fund lends its portfolio securities, the Fund is subject to the risk that the borrower may fail to return the securities in a timely manner or at all, resulting in a loss to the Fund and/or a delay in recovering the loaned securities. The Fund could also lose money in connection with securities lending transactions if it does not recover the loaned securities and/or the value of the collateral falls, including the value of investments made with cash collateral. Securities lending also may have certain adverse tax consequences. The Fund is not obligated to engage in securities lending, and may discontinue its securities lending activities at any time.

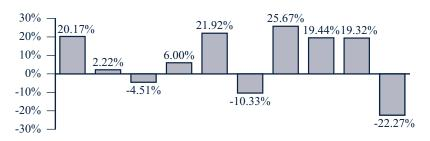
Performance

The bar chart and table that follow illustrate annual returns for Service Shares of the Fund for the periods ended December 31. This information is intended to give you some indication of the risks of investing in the Fund by showing changes in the Fund's performance from year to year and how the Fund's average annual returns over time compare with those of a broad measure of market performance. The Fund's past performance (before and after taxes) is not necessarily an indication of how the Fund will perform in the future. The

Fund changed its investment strategy on January 19, 2016. The performance set forth below prior to January 19, 2016 is attributable to the previous investment strategies.

GUIDEPATH® GROWTH ALLOCATION FUND - SERVICE SHARES

Calendar Year Returns as of 12/31



2013 2014 2015 2016 2017 2018 2019 2020 2021 2022

The year-to-date performance of the Fund's Service Shares as of June 30, 2023 was 15.10%.

During the period shown on the bar chart, the Fund's best and worst quarters are shown below:

Best Quarter: Quarter ended June 30, 2020 21.01% Worst Quarter: Quarter ended March 31, 2020 -20.68%

Average Annual Total Returns for Periods Ended December 31, 2022				
	One Year	Five Years	Ten Years	
Growth Allocation Fund – Service Shares				
Return Before Taxes	-22.27%	4.54%	6.59%	
Return After Taxes on Distributions	-23.00%	3.98%	5.66%	
Return After Taxes on Distributions and Sale of Fund Shares	-12.66%	3.52%	5.13%	
S&P® Target Risk Aggressive Index				
(reflects no deduction for fees, expenses or taxes)	-15.93%	4.72%	7.84%	

After-tax returns are calculated using the historical highest individual federal marginal income tax rates, and do not reflect the impact of state and local taxes. Actual after-tax returns depend on your tax situation and may differ from those shown. In addition, the after-tax returns shown are not relevant to investors who hold their Fund shares through tax-advantaged arrangements such as 401(k) plans and individual retirement accounts because such accounts are only subject to taxes upon withdrawal. In certain cases, the figure representing "Return After Taxes on Distributions and Sale of Fund Shares" may be higher than the other return figures for the same period. A higher after-tax return results when a capital loss occurs upon redemption and provides an assumed tax deduction that benefits the investor.

Investment Advisor

AssetMark, Inc. ("AssetMark" or the "Advisor") is the investment advisor for the Fund.

Portfolio Managers: The Fund's investment decisions are made by the following portfolio managers:

Portfolio Manager	<u>Title</u>	Length of Service to the Fund
Selwyn Crews	Director, Investment Strategies	Since Inception
Christian Chan	Senior Vice President, Chief Investment Officer	Since 2022

Purchase and Sale of Fund Shares: Financial institutions and intermediaries on behalf of their clients may purchase or sell shares through U.S. Bancorp Fund Services, LLC, doing business as U.S. Bank Global Fund Services, the Fund's transfer agent (or its authorized agent). Institutions and intermediaries that use certain proprietary systems of the Advisor may place orders to buy or sell electronically through those systems. Transactions will only occur on days the New York Stock Exchange is open. The Fund has no investment minimums, however, the financial institutions and intermediaries that sell the Fund's shares may have established minimum values for the accounts that they handle.

Tax Information: The Fund's distributions are taxable, and generally will be taxed as ordinary income, capital gains, or some combination of both, unless you are investing through a tax-advantaged arrangement, such as a 401(k) plan or an individual retirement account. Withdrawals from such tax-advantaged arrangements may be subject to tax.

GUIDEPATH® CONSERVATIVE ALLOCATION FUND

Investment Objective

GuidePath® Conservative Allocation Fund (the "Fund") seeks to maximize total return, consisting of a combination of long-term capital appreciation and current income, while moderating risk and volatility in the portfolio.

Fees and Expenses of the Fund

The following table describes the fees and expenses that you may pay if you buy, hold, and sell shares of the Fund. You may pay other fees, such as brokerage commissions and other fees to financial intermediaries, which are not reflected in the table and example below:

Shareholder Fees (fees paid directly from your investment)	None
Annual Fund Operating Expenses (expenses that you pay each year as a percentage of the value of your investment)	
Management Fees	0.25%
Distribution and/or Service (12b-1) Fees	None
Other Expenses	0.46%
Administrative Service Fees	0.25%
All Other Expenses	0.21%
Acquired Fund Fees and Expenses ⁽¹⁾	0.15%
Total Annual Fund Operating Expenses(2)	0.86%
Fee Waiver and/or Expense Assumption ⁽³⁾	-0.16%
Total Annual Fund Operating Expenses (After Fee Waiver and/or Expense Assumption)(2)(3)	0.70%

- (1) "Acquired Fund Fees and Expenses" ("AFFE") are indirect fees and expenses that the Fund incurs from investing in the shares of other investment companies, including money market funds and other mutual funds, closed end funds, business development companies or certain exchange-traded funds.
- (2) Note that the amount of Total Annual Fund Operating Expenses shown in the above table will differ from the Ratio of Expenses to Average Net Assets included in the "Financial Highlights" section of the Prospectus which reflects the operating expenses of the Fund and does not include indirect expenses such as AFFE, but includes the expense reductions generated when the Fund loaned its portfolio securities.
- (3) AssetMark, Inc. ("AssetMark" or the "Advisor") has contractually agreed through July 31, 2024, to waive its advisory fees and/or assume expenses otherwise payable by the Fund to the extent necessary to ensure that Total Annual Fund Operating Expenses (excluding taxes, interest, trading costs, acquired fund fees and expenses, expenses paid with securities lending expense offset credits and non-routine expenses) do not exceed 0.45% of average daily net assets. This expense limitation agreement may not be terminated prior to July 31, 2024 unless the Board of Trustees consents to an earlier revision or termination. Under the expense limitation agreement, AssetMark may recoup waived fees and expenses borne for a three-year period under specified conditions. No recoupment will be paid to AssetMark if the Fund's current Total Annual Fund Operating Expenses exceed the expense limitation in effect at the time fees were waived or expenses were reimbursed.

Example

The following Example is intended to help you compare the cost of investing in Service Shares of the Fund with the cost of investing in other mutual funds. The Example assumes that you invest \$10,000 in Service Shares of the Fund for the time periods indicated and then redeem all of your shares at the end of those periods. The Example also assumes that your investment has a 5% return each year, and that the Fund's operating expenses remain the same. The Example reflects adjustments made to the Fund's operating expenses due to the fee waiver and/or expense assumption by the Advisor for the 1-year number only. Although your actual costs may be higher or lower, based on these assumptions your costs would be:

1 Year	3 Years	5 Years	10 Years
\$72	\$258	\$461	\$1,046

Portfolio Turnover

The Fund pays transaction costs, such as commissions, when it buys and sells securities (or "turns over" its portfolio). A higher portfolio turnover rate may indicate higher transaction costs and may result in higher taxes when Fund shares are held in a taxable account. The Fund does not pay transaction costs when buying and selling shares of other mutual funds, however, the underlying funds pay transaction costs when buying and selling securities for their portfolio. These costs, which are not reflected in annual fund operating expenses or in the Example, affect the Fund's performance. During the most recent fiscal year, the Fund's portfolio turnover rate was 48.39% of the average value of its portfolio.

Principal Investment Strategies of the Fund

The Fund operates as a fund of funds, investing primarily in registered mutual funds, including exchange-traded funds ("ETFs"). The funds in which the Fund may invest are referred to herein as the "Underlying Funds." The Advisor believes that investing in Underlying Funds provides the Fund with an efficient means of creating a portfolio that provides investors with indirect exposure to a broad range of securities. By investing in the Fund, you will indirectly bear fees and expenses of the Underlying Funds in addition to the Fund's direct fees and expenses. In order to obtain exposure to certain markets, asset classes or active management styles, the Fund may buy Underlying Funds managed by the Advisor or its affiliates, which, in turn, invest in various securities, including ETFs. The Fund may also invest directly in securities and other exchange-traded products, such as exchange-traded notes ("ETNs").

In seeking to maximize total return, under normal circumstances, the Fund's assets are allocated, either directly or indirectly via the Underlying Funds, into a diversified portfolio consisting of domestic and international equity securities (including American Depositary Receipts ("ADRs") and Global Depositary Receipts ("GDRs")) and domestic and international fixed income securities. The intention is to capture broad capital market returns over the long term, while seeking to balance the pursuit of maximum total return against the control of risk in the portfolio.

In addition to the general strategic allocation into equity, fixed income and cash equivalent asset classes, the Fund's assets are also typically allocated among a variety of sub-asset classes. The Fund's equity investments typically include, either directly or indirectly via the Underlying Funds, a mix of weightings of larger and smaller capitalization equity securities, growth and value stocks, and equity securities from developed and emerging international markets. The Fund's fixed income investments may be expected to be allocated, either directly or indirectly via the Underlying Funds, among corporate bonds, mortgage-backed or asset-backed securities, securities issued by the U.S. and foreign governments or their agencies and instrumentalities, and to higher-yielding bonds (sometimes referred to as "junk bonds"), including emerging market debt. A significant portion of the Fund's fixed income allocation may be in non-investment grade fixed income investments with varying maturities.

The Advisor's asset allocation decisions will be based on different factors and analytical approaches, derived from asset allocation approaches developed by various research providers and considered by the Advisor in constructing the Fund's portfolio.

Under normal circumstances, the Fund is expected to allocate between 15% and 55% of its assets to equity securities and investments that provide exposure to equity securities and between 45% and 85% of its assets to fixed income securities and investments that provide exposure to fixed income securities. Over time, the asset allocation mix may change as a result of changing capital market assumptions or short-term market opportunities. Under normal market conditions, the Fund is expected to allocate approximately 35% of its assets to equity securities and investments that provide exposure to equity securities and 65% of its assets to fixed income securities and investments that provide exposure to fixed income securities, including cash equivalents. For example, if the Advisor believes that the stock market is undervalued, it may increase the equity allocation, or if the Advisor believes that the stock market is overvalued, it may decrease the equity allocation. Within these ranges, the Advisor has the ability to overweight or underweight certain asset classes in pursuit of increased return or reduced risk in the short to intermediate term. The Fund's portfolio will be rebalanced periodically as a result of asset class performance causing drift away from the targeted asset allocation mix.

The Fund may invest in Underlying Funds that use derivatives to earn income and enhance returns, to manage or adjust their risk profile, to replace more traditional direct investments, or to obtain exposure to certain markets.

The Fund lends its portfolio securities to seek to generate additional income.

Principal Risks of Investing in the Fund

The risks associated with an investment in the Fund can increase during times of significant market volatility. There is the risk that you could lose all or a portion of the money you have invested in the Fund. The Fund is subject to a number of risks either directly or indirectly through its investments in Underlying Funds. For purposes of this section, the term "Fund" should be read to mean the Fund and the Underlying Funds. The following risks could affect the value of your investment in the Fund:

- Fund of Funds Risk: The Fund is subject to fund of funds risk, which means that the ability of the Fund to meet its investment objective is directly related to the ability of the Underlying Funds to meet their investment objectives. There can be no assurance that either the Fund or the Underlying Funds will achieve their investment objectives. Additionally, each Fund may invest in other investment companies for which the Advisor or an affiliate serves as investment advisor (i.e., affiliated Underlying Funds). Such investments in the Underlying Funds could create a conflict of interest for the Advisor in managing the Fund's assets. By investing in the Fund, you will indirectly bear fees and expenses of the Underlying Funds in addition to the Fund's direct fees and expenses.
- Management Risk: An investment or allocation strategy used by the Advisor may fail to produce the intended results.
- *Market Risk:* The value of the Fund's investments and the net asset values of the shares of the Fund will fluctuate in response to various market and economic factors related to the equity and fixed income markets as well as the financial condition and prospects of companies in which the Fund invests.
- Exchange-Traded Funds Risk: An ETF may represent a portfolio of securities, or may use derivatives in pursuit of its stated objective. The risks of owning an ETF generally reflect the risks of owning the underlying securities held by the ETF, although a

lack of liquidity in an ETF could result in it being more volatile. In addition, ETF shares may trade at a premium or discount relative to their net asset value. ETFs have management fees and other expenses which the Fund will indirectly bear.

- Value Investment Risk: The Fund's investments in value-oriented securities may be out of favor and potentially undervalued in the
 marketplace due to adverse business, industry or other developments. The Fund's investments in value-oriented securities may not
 reach what the Fund's Advisor believes are their full value.
- *Growth Investment Risk:* The Fund's investments in growth-oriented securities may be subject to greater price volatility and may be more sensitive to changes in the issuer's current or expected earnings than other equity securities.
- Small and Medium Capitalization Company Risk: Small and medium capitalization companies often have narrower markets, fewer products or services to offer and more limited managerial and financial resources than do larger, more established companies. As a result, their performance can be more volatile, and they face a greater risk of business failure, which could increase the volatility and risk of loss of the Fund's assets.
- Foreign Securities Risk: The risks of investing in foreign securities (including ADRs and GDRs) can increase the potential for losses
 in the Fund and may include currency fluctuations, political and economic instability, less government regulation, less publicly
 available information, limited trading markets, differences in financial reporting standards, fewer protections for passive investors
 and less stringent regulation of securities markets.
- Foreign Exchange Trading Risk: The trading of foreign currencies directly generates risks separate from those faced from the risks of inactive or indirect exposures to non-dollar denominated instruments, insofar as the Fund may experience a loss from the buying and selling of currencies without any related exposure to non-dollar-denominated assets.
- *Emerging Markets Risk:* In addition to the risks generally associated with investing in foreign securities described above, countries with emerging markets may also have relatively unstable governments, fewer shareholder protections, and more limited economies and securities markets.
- *Interest Rate Risk:* The market value of fixed income securities will fluctuate with changes in interest rates. For example, when interest rates rise, the market value of fixed income securities declines. If the market value of the Fund's investments decreases, investors in the Fund may lose money.
- High-Yield Debt Securities Risk: High-yield debt securities or "junk bonds" are debt securities rated below investment grade by an NRSRO. Junk bonds are subject to greater credit risk than higher-grade securities, have a greater risk of default and are considered speculative. Issuers of junk bonds are more likely to experience financial difficulties that may impair their ability to make principal and interest payments.
- Mortgage- and Asset-Backed Securities Risk: Mortgage- and asset-backed securities are subject to prepayment risk, which is the risk
 that the borrower will prepay some or all of the principal owed to the issuer. If that happens, the Fund may have to replace the
 security by investing the proceeds in a less attractive security.
- Derivatives Risk: A derivative is an instrument with a value based on the performance of an underlying currency, security, index or other reference asset. The use of derivatives involves risks different from, or greater than, the risks associated with investing in more traditional investments. Derivatives involve costs, may create leverage, and may be illiquid, volatile, and difficult to value. The Fund may not be able to close out or sell a derivative position at a particular time or at an anticipated price. The use of derivatives could also result in a loss if the counterparty to the transaction does not perform as promised, including because of such counterparty's bankruptcy or insolvency. The investment results achieved by the use of derivatives by the Fund may not match or fully offset changes in the value of the underlying currency, security, index or other reference asset that it was attempting to hedge or the investment opportunity the Fund was attempting to pursue.
- *Credit Risk:* Individual issues of fixed income securities may be subject to the credit risk of the issuer. This means that the issuer of a fixed income security, or in the case of a municipal security, the underlying municipality, may experience financial problems, causing it to be unable to meet its payment obligations.
- *U.S. Government Agency Obligations Risk:* Government agency obligations have different levels of credit support and, therefore, different degrees of credit risk. Some securities issued by agencies and instrumentalities of the U.S. Government are supported by the full faith and credit of the United States, but others are neither insured nor guaranteed by the U.S. Government. The U.S. Department of the Treasury has the authority to provide financial support to these debt obligations, but no assurance can be given that the U.S. Government will do so.
- Debt/Fixed Income Securities Risk: An increase in interest rates typically causes a fall in the value of the debt securities in which the Fund may invest. Conversely, very low or negative interest rates may heighten the Fund's susceptibility to interest rate risk and diminish yield and performance. The value of your investment in the Fund may change in response to changes in the credit ratings of the debt securities in the Fund's portfolio. Interest rates in the United States have been rising from at, or near, historic lows, which may increase the Fund's exposure to risks associated with rising interest rates. Moreover, rising interest rates or lack of market participants may lead to decreased liquidity in the bond and loan markets, making it more difficult for the Fund to sell its holdings at a time when the Fund's manager might wish to sell. Lower rated securities ("junk bonds") are generally subject to greater risk of loss

of your money than higher rated securities. Issuers may (increase) decrease prepayments of principal when interest rates (fall) increase, affecting the maturity of the debt security and causing the value of the security to decline. To the extent the Fund or an Underlying Fund invests in derivatives tied to fixed income markets, the Fund or Underlying Fund may be more substantially exposed to these risks than a fund that does not invest in derivatives.

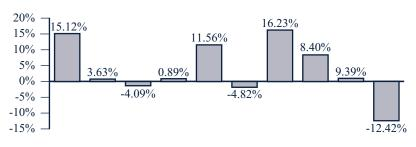
• Securities Lending Risk: When the Fund lends its portfolio securities, the Fund is subject to the risk that the borrower may fail to return the securities in a timely manner or at all, resulting in a loss to the Fund and/or a delay in recovering the loaned securities. The Fund could also lose money in connection with securities lending transactions if it does not recover the loaned securities and/or the value of the collateral falls, including the value of investments made with cash collateral. Securities lending also may have certain adverse tax consequences. The Fund is not obligated to engage in securities lending, and may discontinue its securities lending activities at any time.

Performance

The bar chart and table that follow illustrate annual returns for Service Shares of the Fund for the periods ended December 31. This information is intended to give you some indication of the risks of investing in the Fund by showing changes in the Fund's performance from year to year and how the Fund's average annual returns over time compare with those of a broad measure of market performance. The Fund's past performance (before and after taxes) is not necessarily an indication of how the Fund will perform in the future. The Fund changed its investment strategy on January 19, 2016. The performance set forth below prior to January 19, 2016 is attributable to the previous investment strategies.

GUIDEPATH® CONSERVATIVE ALLOCATION FUND – SERVICE SHARES

Calendar Year Returns as of 12/31



2013 2014 2015 2016 2017 2018 2019 2020 2021 2022

The year-to-date performance of the Fund's Service Shares as of June 30, 2023 was 5.08%.

During the period shown on the bar chart, the Fund's best and worst quarters are shown below:

Best Quarter: Quarter ended June 30, 2020 9.61% Worst Quarter: Quarter ended March 31, 2020 -10.61%

Average Annual Total Returns for Periods Ended December 31, 2022			
	One Year	Five Years	Ten Years
Conservative Allocation Fund – Service Shares			
Return Before Taxes	-12.42%	2.81%	4.00%
Return After Taxes on Distributions	-13.03%	2.06%	2.90%
Return After Taxes on Distributions and Sale of Fund Shares	-7.21%	1.98%	2.92%
S&P® Target Risk Conservative Index			
(reflects no deduction for fees, expenses or taxes)	-13.77%	2.14%	3.62%

After-tax returns are calculated using the historical highest individual federal marginal income tax rates, and do not reflect the impact of state and local taxes. Actual after-tax returns depend on your tax situation and may differ from those shown. In addition, the after-tax returns shown are not relevant to investors who hold their Fund shares through tax-advantaged arrangements such as 401(k) plans and individual retirement accounts because such accounts are only subject to taxes upon withdrawal. In certain cases, the figure representing "Return After Taxes on Distributions and Sale of Fund Shares" may be higher than the other return figures for the same period. A higher after-tax return results when a capital loss occurs upon redemption and provides an assumed tax deduction that benefits the investor.

Investment Advisor

AssetMark, Inc. ("AssetMark" or the "Advisor") is the investment advisor for the Fund.

Portfolio Managers: The Fund's investment decisions are made by the following portfolio managers:

Portfolio Manager
Selwyn Crews
Director, Investment Strategies
Christian Chan
Senior Vice President, Chief Investment Officer

Length of Service to the Fund
Since Inception
Since 2022

Purchase and Sale of Fund Shares: Financial institutions and intermediaries on behalf of their clients may purchase or sell shares through U.S. Bancorp Fund Services, LLC, doing business as U.S. Bank Global Fund Services, the Fund's transfer agent (or its authorized agent). Institutions and intermediaries that use certain proprietary systems of the Advisor may place orders to buy or sell electronically through those systems. Transactions will only occur on days the New York Stock Exchange is open. The Fund has no investment minimums, however, the financial institutions and intermediaries that sell the Fund's shares may have established minimum values for the accounts that they handle.

Tax Information: The Fund's distributions are taxable, and generally will be taxed as ordinary income, capital gains, or some combination of both, unless you are investing through a tax-advantaged arrangement, such as a 401(k) plan or an individual retirement account. Withdrawals from such tax-advantaged arrangements may be subject to tax.

GUIDEPATH® TACTICAL ALLOCATION FUND

Investment Objective

GuidePath® Tactical Allocation Fund (the "Fund") seeks to maximize total return, consisting of a combination of long-term capital appreciation and current income, while moderating risk and volatility in the portfolio.

Fees and Expenses of the Fund

The following table describes the fees and expenses that you may pay if you buy, hold, and sell shares of the Fund. You may pay other fees, such as brokerage commissions and other fees to financial intermediaries, which are not reflected in the table and example below:

Shareholder Fees (fees paid directly from your investment)	None
Annual Fund Operating Expenses (expenses that you pay each year as a percentage of the value of your investment)	
Management Fees	0.35%
Distribution and/or Service (12b-1) Fees	None
Other Expenses	0.45%
Administrative Service Fees	0.25%
All Other Expenses	0.20%
Acquired Fund Fees and Expenses ⁽¹⁾	0.03%
Total Annual Fund Operating Expenses ⁽²⁾	0.83%

^{(1) &}quot;Acquired Fund Fees and Expenses" ("AFFE") are indirect fees and expenses that the Fund incurs from investing in the shares of other investment companies, including money market funds and other mutual funds, closed end funds, business development companies or certain exchange-traded funds.

Example

The following Example is intended to help you compare the cost of investing in Service Shares of the Fund with the cost of investing in other mutual funds. The Example assumes that you invest \$10,000 in Service Shares of the Fund for the time periods indicated and then redeem all of your shares at the end of those periods. The Example also assumes that your investment has a 5% return each year and that the Fund's operating expenses remain the same. Although your actual costs may be higher or lower, based on these assumptions your costs would be:

1 Year	3 Years	5 Years	10 Years
\$85	\$265	\$460	\$1,025

Portfolio Turnover

The Fund pays transaction costs, such as commissions, when it buys and sells securities (or "turns over" its portfolio). A higher portfolio turnover rate may indicate higher transaction costs and may result in higher taxes when Fund shares are held in a taxable account. The Fund does not pay transaction costs when buying and selling shares of other mutual funds, however, the underlying funds pay transaction costs when buying and selling securities for their portfolio. These costs, which are not reflected in annual fund operating expenses or in the Example, affect the Fund's performance. During the most recent fiscal year, the Fund's portfolio turnover rate was 248.27% of the average value of its portfolio.

Principal Investment Strategies of the Fund

In seeking to maximize total return, under normal circumstances, the Fund's assets are allocated into a diversified portfolio consisting of domestic and international equity securities (including American Depositary Receipts ("ADRs") and Global Depositary Receipts ("GDRs")), domestic and international fixed income securities, exchange-traded funds ("ETFs"), mutual funds and cash equivalent money market securities. The Fund's allocation to individual securities may range from 0% to 90% of the Fund's assets.

The asset classes in which the Fund may invest include growth and value stocks, equity securities from developed and emerging international markets, commodity-related securities and domestic and international real estate securities, corporate bonds, mortgage-backed or asset-backed securities, securities issued by the U.S. and foreign governments or their agencies and instrumentalities, and higher-yielding bonds (sometimes referred to as "junk bonds"), including emerging market debt. The Fund may invest in debt obligations of any maturity. A significant portion of the Fund's fixed income allocation may be in non-investment grade fixed income investments with varying maturities, but these allocations may vary significantly over time.

⁽²⁾ Note that the amount of Total Annual Fund Operating Expenses shown in the above table will differ from the Ratio of Expenses to Average Net Assets included in the "Financial Highlights" section of the Prospectus which reflects the operating expenses of the Fund and does not include indirect expenses such as AFFE, but includes the expense reductions generated when the Fund loaned its portfolio securities.

The Fund may allocate assets to various fixed income and equity securities and sectors. Using this type of strategy, the Fund seeks to tactically avoid risk by reducing exposure to unattractive sectors at the appropriate times, while also increasing exposure to attractive sectors on a timely basis.

The Fund may invest in investment companies (collectively, referred to herein as "Underlying Funds") when AssetMark, Inc. ("AssetMark" or the "Advisor") believes that investing in Underlying Funds would provide the Fund with an efficient means of creating exposure to a broad range of securities. The Fund's allocation to Underlying Funds may range from 10% to 100% of the Fund's assets. The Fund may also invest in other exchange-traded products, such as exchange-traded notes ("ETNs"). The ETFs and ETNs in which the Fund invests may include inverse, leveraged, and inverse-leveraged ETFs and ETNs. Inverse ETFs and ETNs are designed to correlate inversely with the performance of an index. Leveraged and inverse-leveraged ETFs and ETNs seek investment results that correspond to two or more times the performance of an index or inverse of the performance of an index, respectively. By investing in the Fund, you will indirectly bear fees and expenses of Underlying Funds in which the Fund may invest in addition to the Fund's direct fees and expenses. In order to obtain exposure to certain markets, asset classes or active management styles, the Fund may buy Underlying Funds managed by the Advisor or its affiliates, which, in turn, invest in various securities, including ETFs. The Fund may invest in Underlying Funds that use alternative strategies (e.g., long/short strategies – equity and fixed income, market-neutral strategies, and absolute return/global macro strategies) and/or use derivatives for risk management purposes or as part of their investment strategies. An Underlying Fund may use derivatives to earn income and enhance returns, to manage or adjust its risk profile, to replace more traditional direct investments, or to obtain exposure to certain markets.

The Advisor's asset allocation decisions will be based on different factors and analytical approaches, including tactical volatility managed asset allocation approaches developed by various research providers selected by the Advisor. The Advisor may utilize a combination of internal and external research constructing the Fund's portfolio.

The Fund's asset allocation mix among equity, fixed income and cash equivalent money market securities is intended to change frequently over time. The Fund does not have a set target asset allocation mix among equities, fixed income securities and cash equivalent investments. If the Advisor believes that the stock market conditions are unfavorable or overvalued, it may significantly increase the allocation to more defensive asset classes such as fixed income or cash equivalent securities. The Advisor also has broad latitude to allocate assets to equity securities in pursuit of perceived opportunities for additional return. Based on these judgments, the Fund's asset allocation mix may significantly change over time in response to opportunities as they are identified.

The Fund lends its portfolio securities to seek to generate additional income.

Principal Risks of Investing in the Fund

The risks associated with an investment in the Fund can increase during times of significant market volatility. There is the risk that you could lose all or a portion of the money you have invested in the Fund. The Fund is subject to a number of risks either directly or indirectly through its investments in Underlying Funds. For purposes of this section, the term "Fund" should be read to mean the Fund and the Underlying Funds. The following risks could affect the value of your investment in the Fund:

- Management Risk: An investment or allocation strategy used by the Advisor may fail to produce the intended results.
- Market Risk: The value of the Fund's investments and the net asset values of the shares of the Fund will fluctuate in response to various market and economic factors related to the equity and fixed income markets as well as the financial condition and prospects of companies in which the Fund invests.
- *Value Investment Risk:* The Fund's investments in value-oriented securities may be out of favor and potentially undervalued in the marketplace due to adverse business, industry or other developments. The Fund's investments in value-oriented securities may not reach what the Fund's Advisor believes are their full value.
- *Growth Investment Risk:* The Fund's investments in growth-oriented securities may be subject to greater price volatility and may be more sensitive to changes in the issuer's current or expected earnings than other equity securities.
- Investments in Underlying Funds Risk: To the extent that the Fund allocates a substantial portion of its assets to Underlying Funds, the ability of the Fund to meet its investment objective will depend on the ability of the Underlying Funds to meet their investment objectives. There can be no assurance that either the Fund or the Underlying Funds will achieve their investment objectives. Additionally, the Fund may invest in other investment companies for which the Advisor or an affiliate serves as investment advisor (i.e., affiliated Underlying Funds). Such investments in the Underlying Funds could create a conflict of interest for the Advisor in managing the Fund's assets. By investing in the Fund, you will indirectly bear fees and expenses of the Underlying Funds in addition to the Fund's direct fees and expenses.
- Exchange-Traded Funds Risk: An ETF may represent a portfolio of securities, or may use derivatives in pursuit of its stated objective. The risks of owning an ETF generally reflect the risks of owning the underlying securities held by the ETF, although a lack of liquidity in an ETF could result in it being more volatile. In addition, ETF shares may trade at a premium or discount relative to their net asset value. ETFs have management fees and other expenses which the Fund will indirectly bear.

- Exchange-Traded Notes Risk: ETNs are debt securities that are traded on an exchange (e.g., the New York Stock Exchange) whose
 returns are linked to the performance of a particular market benchmark or strategy. An ETN generally reflects the risks associated
 with the assets composing the underlying market benchmark or strategy it is designed to track. ETNs also are subject to issuer and
 fixed-income risks.
- Equity Risk: Common stocks are susceptible to general stock market fluctuations and to volatile increases and decreases in value. The stock market may experience declines or stocks in the Fund's portfolio may not increase their earnings at the rate anticipated. The Fund's NAV and investment return will fluctuate based upon changes in the value of its portfolio securities.
- Alternative Strategies Risk: Certain Underlying Funds that use alternative investment strategies may be subject to risks including, but not limited to, derivatives risk, liquidity risk, credit risk and commodities risk. Certain alternative strategies involve the risk that a counterparty to a transaction will not perform as promised, which could result in losses to the Fund. Furthermore, alternative strategies may employ leverage, involve extensive short positions and/or focus on narrow segments of the market, which may magnify the overall risks and volatility associated with such investments.
- Small and Medium Capitalization Company Risk: Small and medium capitalization companies often have narrower markets, fewer products or services to offer and more limited managerial and financial resources than do larger, more established companies. As a result, their performance can be more volatile, and they face a greater risk of business failure, which could increase the volatility and risk of loss of the Fund's assets.
- Foreign Securities Risk: The risks of investing in foreign securities (including ADRs and GDRs) can increase the potential for losses in the Fund and may include currency fluctuations, political and economic instability, less government regulation, less publicly available information, limited trading markets, differences in financial reporting standards, fewer protections for passive investors and less stringent regulation of securities markets.
- Foreign Exchange Trading Risk: The trading of foreign currencies directly generates risks separate from those faced from the risks of inactive or indirect exposures to non-dollar denominated instruments, insofar as the Fund may experience a loss from the buying and selling of currencies without any related exposure to non-dollar-denominated assets.
- Emerging Markets Risk: In addition to the risks generally associated with investing in foreign securities described above, countries with emerging markets may also have relatively unstable governments, fewer shareholder protections, and more limited economies and securities markets.
- *Interest Rate Risk:* The market value of fixed income securities will fluctuate with changes in interest rates. For example, when interest rates rise, the market value of fixed income securities declines. If the market value of the Fund's investments decreases, investors in the Fund may lose money.
- High-Yield Debt Securities Risk: High-yield debt securities or "junk bonds" are debt securities rated below investment grade by an NRSRO. Junk bonds are subject to greater credit risk than higher-grade securities, have a greater risk of default and are considered speculative. Issuers of junk bonds are more likely to experience financial difficulties that may impair their ability to make principal and interest payments.
- Leveraged and Inverse ETF/ETN Risk: Inverse ETFs/ETNs generally use derivatives and short sales that, in combination, are designed to produce returns that move in the opposite direction of the indices they track. To the extent the Fund invests in ETFs/ETNs that seek to provide investment results that are the inverse of the performance of an underlying index, the Fund will indirectly be subject to the risk that the performance of such ETF/ETN will fall as the performance of that ETF or ETN's benchmark rises, a result that is the opposite from traditional mutual funds. The Fund's use of leveraged and inverse-leveraged ETFs and ETNs has the economic effect of creating financial leverage. Financial leverage magnifies exposure to the swings in prices of an asset class and results in increased volatility, which means the Fund will have the potential for greater gains, as well as the potential for greater losses, than if the Fund had not invested in these instruments at all.
- Mortgage- and Asset-Backed Securities Risk: Mortgage- and asset-backed securities are subject to prepayment risk, which is the risk
 that the borrower will prepay some or all of the principal owed to the issuer. If that happens, the Fund may have to replace the
 security by investing the proceeds in a less attractive security.
- Derivatives Risk: A derivative is an instrument with a value based on the performance of an underlying currency, security, index or other reference asset. The use of derivatives involves risks different from, or greater than, the risks associated with investing in more traditional investments. Derivatives involve costs, may create leverage, and may be illiquid, volatile, and difficult to value. The Fund may not be able to close out or sell a derivative position at a particular time or at an anticipated price. The use of derivatives could also result in a loss if the counterparty to the transaction does not perform as promised, including because of such counterparty's bankruptcy or insolvency. The investment results achieved by the use of derivatives by the Fund may not match or fully offset changes in the value of the underlying currency, security, index or other reference asset that it was attempting to hedge or the investment opportunity the Fund was attempting to pursue.

- *Credit Risk:* Individual issues of fixed income securities may be subject to the credit risk of the issuer. This means that the issuer of a fixed income security, or in the case of a municipal security, the underlying municipality, may experience financial problems, causing it to be unable to meet its payment obligations.
- U.S. Government Agency Obligations Risk: Government agency obligations have different levels of credit support and, therefore, different degrees of credit risk. Some securities issued by agencies and instrumentalities of the U.S. Government are supported by the full faith and credit of the United States, but others are neither insured nor guaranteed by the U.S. Government. The U.S. Department of the Treasury has the authority to provide financial support to these debt obligations, but no assurance can be given that the U.S. Government will do so.
- Commodities Risk: The Fund's investment in commodity-linked investments and other commodity/natural resource-related securities may subject the Fund to greater volatility than investments in traditional securities. Commodity-linked investments may have a substantial risk of loss with respect to both principal and interest, and their returns may deviate significantly from the return of the underlying commodity, instruments, or measures. The ability of the Fund to invest in commodity-linked investments without exposing the Fund to Fund-level tax is limited under the Internal Revenue Code of 1986, as amended.
- Real Estate Risk: The value of real estate-linked derivative instruments and other real estate-related securities such as real estate investment trusts ("REITs") may be affected by risks similar to those associated with direct ownership of real estate, in addition to the risks of poor performance by a REIT's manager, changes to tax laws, and failure by the REIT to qualify for favorable treatment. To the extent the Fund invests in REITs, you will indirectly bear fees and expenses of the underlying REITs in addition to the Fund's direct fees and expenses. REITs may have limited diversification and may not exhibit the same (or any) correlation with inflation that real estate or other real estate securities exhibit.
- Debt/Fixed Income Securities Risk: An increase in interest rates typically causes a fall in the value of the debt securities in which the Fund may invest. Conversely, very low or negative interest rates may heighten the Fund's susceptibility to interest rate risk and diminish yield and performance. The value of your investment in the Fund may change in response to changes in the credit ratings of the debt securities in the Fund's portfolio. Interest rates in the United States have been rising from at, or near, historic lows, which may increase the Fund's exposure to risks associated with rising interest rates. Moreover, rising interest rates or lack of market participants may lead to decreased liquidity in the bond and loan markets, making it more difficult for the Fund to sell its holdings at a time when the Fund's manager might wish to sell. Lower rated securities ("junk bonds") are generally subject to greater risk of loss of your money than higher rated securities. Issuers may (increase) decrease prepayments of principal when interest rates (fall) increase, affecting the maturity of the debt security and causing the value of the security to decline. To the extent the Fund or an Underlying Fund invests in derivatives tied to fixed income markets, the Fund or Underlying Fund may be more substantially exposed to these risks than a fund that does not invest in derivatives.
- Portfolio Turnover Risk: Depending on market and other conditions, the Fund may experience a high portfolio turnover, which may result in higher brokerage costs and transaction costs (which could reduce investment returns). Distributions of net short-term capital gains are taxable as ordinary income when Fund shares are held in a taxable account. A fund with a high portfolio turnover rate (a measure of how frequently assets within a fund are bought and sold) is more likely to generate short-term capital gains than a fund with a low portfolio turnover rate.
- Securities Lending Risk: When the Fund lends its portfolio securities, the Fund is subject to the risk that the borrower may fail to return the securities in a timely manner or at all, resulting in a loss to the Fund and/or a delay in recovering the loaned securities. The Fund could also lose money in connection with securities lending transactions if it does not recover the loaned securities and/or the value of the collateral falls, including the value of investments made with cash collateral. Securities lending also may have certain adverse tax consequences. The Fund is not obligated to engage in securities lending, and may discontinue its securities lending activities at any time.

Performance

The bar chart and table that follow illustrate annual returns for Service Shares of the Fund for the periods ended December 31. This information is intended to give you some indication of the risks of investing in the Fund by showing changes in the Fund's performance from year to year and how the Fund's average annual returns over time compare with those of a broad measure of market performance. The Fund's past performance (before and after taxes) is not necessarily an indication of how the Fund will perform in the future. The Fund changed its investment strategy on January 19, 2016 and again on November 22, 2019. The performance set forth below prior to such dates is attributable to the previous investment strategies.

GUIDEPATH® TACTICAL ALLOCATION FUND - SERVICE SHARES

Calendar Year Returns as of 12/31



The year-to-date performance of the Fund's Service Shares as of June 30, 2023 was 7.94%.

During the period shown on the bar chart, the Fund's best and worst quarters are shown below:

Best Quarter:	Quarter ended March 31, 2019	8.45%
Worst Quarter:	Quarter ended March 31, 2020	-14.32%

Average Annual Total Returns for Periods Ended December 31, 2022			
	One Year	Five Years	Ten Years
Tactical Allocation Fund – Service Shares			
Return Before Taxes	-6.20%	4.54%	5.22%
Return After Taxes on Distributions	-7.62%	2.80%	3.93%
Return After Taxes on Distributions and Sale of Fund Shares	-3.33%	3.10%	3.82%
S&P 500 [®] Daily Risk Control 10% Index			
(reflects no deduction for fees, expenses or taxes)	-9.18%	5.04%	8.58%

After-tax returns are calculated using the historical highest individual federal marginal income tax rates, and do not reflect the impact of state and local taxes. Actual after-tax returns depend on your tax situation and may differ from those shown. In addition, the after- tax returns shown are not relevant to investors who hold their Fund shares through tax-advantaged arrangements such as 401(k) plans and individual retirement accounts because such accounts are only subject to taxes upon withdrawal. In certain cases, the figure representing "Return After Taxes on Distributions and Sale of Fund Shares" may be higher than the other return figures for the same period. A higher after-tax return results when a capital loss occurs upon redemption and provides an assumed tax deduction that benefits the investor.

Investment Advisor

AssetMark, Inc. ("AssetMark" or the "Advisor") is the investment advisor for the Fund.

Portfolio Managers: The Fund's investment decisions are made by the following portfolio managers:

Portfolio Manager	Title	Length of Service to the Fund
Selwyn Crews	Director, Investment Strategies	Since Inception
Christian Chan	Senior Vice President, Chief Investment Officer	Since 2022

Purchase and Sale of Fund Shares: Financial institutions and intermediaries on behalf of their clients may purchase or sell shares through U.S. Bancorp Fund Services, LLC, doing business as U.S. Bank Global Fund Services, the Fund's transfer agent (or its authorized agent). Institutions and intermediaries that use certain proprietary systems of the Advisor may place orders to buy or sell electronically through those systems. Transactions will only occur on days the New York Stock Exchange is open. The Fund has no investment minimums, however, the financial institutions and intermediaries that sell the Fund's shares may have established minimum values for the accounts that they handle.

Tax Information: The Fund's distributions are taxable, and generally will be taxed as ordinary income, capital gains, or some combination of both, unless you are investing through a tax-advantaged arrangement, such as a 401(k) plan or an individual retirement account. Withdrawals from such tax-advantaged arrangements may be subject to tax.

Payments to Broker-Dealers and Other Financial Intermediaries: If you purchase Fund shares through a broker-dealer or other financial intermediary (such as a bank), AssetMark and/or its related companies may pay the intermediary for the sale of Fund shares and related services. These payments may create a conflict of interest by influencing the broker-dealer or other intermediary and your salesperson to recommend the Fund over another investment. Ask your salesperson or visit your financial intermediary's website for more information.

GUIDEPATH® ABSOLUTE RETURN ALLOCATION FUND

Investment Objective

GuidePath® Absolute Return Allocation Fund (the "Fund") seeks to achieve consistent absolute positive returns over time regardless of the market environment.

Fees and Expenses of the Fund

The following table describes the fees and expenses that you may pay if you buy, hold, and sell shares of the Fund. You may pay other fees, such as brokerage commissions and other fees to financial intermediaries, which are not reflected in the table and example below:

Shareholder Fees (fees paid directly from your investment)	None
Annual Fund Operating Expenses (expenses that you pay each year as a percentage of the value of your investment)	
Management Fees	0.35%
Distribution and/or Service (12b-1) Fees	None
Other Expenses	0.51%
Administrative Service Fees	0.25%
All Other Expenses	0.26%
Acquired Fund Fees and Expenses ⁽¹⁾	0.26%
Total Annual Fund Operating Expenses ⁽²⁾	1.12%
Fee Waiver and/or Expense Assumption ⁽³⁾	-0.21%
Total Annual Fund Operating Expenses (After Fee Waiver and/or Expense Assumption)(2)(3)	0.91%

- (1) "Acquired Fund Fees and Expenses" ("AFFE") are indirect fees and expenses that the Fund incurs from investing in the shares of other investment companies, including money market funds and other mutual funds, closed end funds, business development companies or certain exchange-traded funds.
- (2) Note that the amount of Total Annual Fund Operating Expenses shown in the above table will differ from the Ratio of Expenses to Average Net Assets included in the "Financial Highlights" section of the Prospectus which reflects the operating expenses of the Fund and does not include indirect expenses such as AFFE, but includes the expense reductions generated when the Fund loaned its portfolio securities.
- (3) AssetMark, Inc. ("AssetMark" or the "Advisor") has contractually agreed through July 31, 2024, to waive its advisory fees and/or assume expenses otherwise payable by the Fund to the extent necessary to ensure that Total Annual Fund Operating Expenses (excluding taxes, interest, trading costs, acquired fund fees and expenses, expenses paid with securities lending expense offset credits and non-routine expenses) do not exceed 0.55% of average daily net assets. This expense limitation agreement may not be terminated prior to July 31, 2024 unless the Board of Trustees consents to an earlier revision or termination. Under the expense limitation agreement, AssetMark may recoup waived fees and expenses borne for a three-year period under specified conditions. No recoupment will be paid to AssetMark if the Fund's current Total Annual Fund Operating Expenses exceed the expense limitation in effect at the time fees were waived or expenses were reimbursed.

Example

The following Example is intended to help you compare the cost of investing in Service Shares of the Fund with the cost of investing in other mutual funds. The Example assumes that you invest \$10,000 in Service Shares of the Fund for the time periods indicated and then redeem all of your shares at the end of those periods. The Example also assumes that your investment has a 5% return each year and that the Fund's operating expenses remain the same. The Example reflects adjustments made to the Fund's operating expenses due to the fee waiver and/or expense assumption by the Advisor for the 1-year number only. Although your actual costs may be higher or lower, based on these assumptions your costs would be:

1 Year	3 Years	5 Years	10 Years
\$93	\$335	\$597	\$1,344

Portfolio Turnover

The Fund pays transaction costs, such as commissions, when it buys and sells securities (or "turns over" its portfolio). A higher portfolio turnover rate may indicate higher transaction costs and may result in higher taxes when Fund shares are held in a taxable account. The Fund does not pay transaction costs when buying and selling shares of other mutual funds, however, the underlying funds pay transaction costs when buying and selling securities for their portfolio. These costs, which are not reflected in annual fund operating expenses or in the Example, affect the Fund's performance. During the most recent fiscal year, the Fund's portfolio turnover rate was 152.99% of the average value of its portfolio.

Principal Investment Strategies of the Fund

The Fund operates as a fund of funds, investing primarily in registered mutual funds, including exchange-traded funds ("ETFs"). The funds in which the Fund may invest are referred to herein as the "Underlying Funds." AssetMark, Inc. ("AssetMark" or the "Advisor") believes that investing in Underlying Funds provides the Fund with an efficient means of creating a portfolio that provides investors with indirect exposure to a broad range of securities. By investing in the Fund, you will indirectly bear fees and expenses of the Underlying Funds in addition to the Fund's direct fees and expenses. In order to obtain exposure to certain markets, asset classes or active management styles, the Fund may buy Underlying Funds managed by the Advisor or its affiliates, which, in turn, invest in various securities, including ETFs. The Fund may also invest directly in securities and other exchange-traded products, such as exchange-traded notes ("ETNs").

The Advisor's asset allocation decisions will be based on different factors and analytical approaches, derived from absolute return asset allocation approaches developed by various research providers and considered by the Advisor in constructing the Fund's portfolio. The research providers' absolute return asset allocation approaches typically utilize fundamental and quantitative analyses of global market and economic conditions and assumptions regarding risks and returns. The Advisor seeks to create a portfolio that is optimized to seek to achieve consistent absolute positive returns over time regardless of the market environment.

In pursuing the Fund's objective, the Fund invests, either directly or indirectly via the Underlying Funds, in fixed income or equity-oriented investments across global markets, using varying active asset allocation strategies among different security types, asset classes, yield and duration, valuation analyses, and currency exposure considerations.

The Fund may utilize an absolute return asset allocation strategy that builds on a foundation of alternative investments, such as long/short equity funds that seek a modest positive return from equity investments, that attempts to stay insulated from general stock market volatility, combined with opportunistic equity and fixed income investments strategically selected to enhance returns. The Fund may invest in Underlying Funds that use alternative strategies and/or use derivatives for risk management purposes or engage in significant use of derivatives as part of their investment strategies. The alternative strategies used by Underlying Funds may include, among others, long/short strategies – equity and fixed income, market-neutral strategies, absolute return/global macro strategies, and risk premium strategies, including market risk transfer strategies, alternative (marketplace) lending and real estate, reinsurance and commodity-linked derivatives. An Underlying Fund may use derivatives to earn income and enhance returns, to manage or adjust the risk profile of the Underlying Fund, to replace more traditional direct investments, or to obtain exposure to certain markets or asset classes, including digital assets such as bitcoin.

The Fund may also utilize absolute return asset allocation strategies that allocate assets to various fixed income instruments and sectors using various passive index-oriented ETFs focusing on instruments such as U.S. Government bonds and notes, corporate bonds, bank loans, mortgage-related securities and asset-backed securities, inflation-protected debt securities, corporate bonds of various quality levels and maturity/duration, and cash equivalent investments. Using this type of strategy, the Fund seeks to tactically avoid risk by reducing exposure at the appropriate times, while increasing exposure to attractive sectors on a timely basis.

The Fund lends its portfolio securities to seek to generate additional income.

Principal Risks of Investing in the Fund

The risks associated with an investment in the Fund can increase during times of significant market volatility. There is the risk that you could lose all or a portion of the money you have invested in the Fund. The Fund is subject to a number of risks either directly or indirectly through its investments in Underlying Funds. For purposes of this section, the term "Fund" should be read to mean the Fund and the Underlying Funds. The following risks could affect the value of your investment in the Fund:

- Fund of Funds Risk: The Fund is subject to fund of funds risk, which means that the ability of the Fund to meet its investment objective is directly related to the ability of the Underlying Funds to meet their investment objectives. There can be no assurance that either the Fund or the Underlying Funds will achieve their investment objectives. Additionally, each Fund may invest in other investment companies for which the Advisor or an affiliate serves as investment advisor (i.e., affiliated Underlying Funds). Such investments in the Underlying Funds could create a conflict of interest for the Advisor in managing the Fund's assets. By investing in the Fund, you will indirectly bear fees and expenses of the Underlying Funds in addition to the Fund's direct fees and expenses.
- Management Risk: An investment or allocation strategy used by the Advisor may fail to produce the intended results.
- Market Risk: The value of the Fund's investments and the net asset values of the shares of the Fund will fluctuate in response to various market and economic factors related to the equity and fixed income markets as well as the financial condition and prospects of companies in which the Fund invests.
- Exchange-Traded Funds Risk: An ETF may represent a portfolio of securities, or may use derivatives in pursuit of its stated objective. The risks of owning an ETF generally reflect the risks of owning the underlying securities held by the ETF, although a lack of liquidity in an ETF could result in it being more volatile. In addition, ETF shares may trade at a premium or discount relative to their net asset value. ETFs have management fees and other expenses which the Fund will indirectly bear.

- Alternative Strategies Risk: Certain Underlying Funds that use alternative investment strategies may be subject to risks including, but not limited to, derivatives risk, liquidity risk, credit risk and commodities risk. Certain alternative strategies involve the risk that a counterparty to a transaction will not perform as promised, which could result in losses to the Fund. Furthermore, alternative strategies may employ leverage, involve extensive short positions and/or focus on narrow segments of the market, which may magnify the overall risks and volatility associated with such investments.
- *Value Investment Risk:* The Fund's investments in value-oriented securities may be out of favor and potentially undervalued in the marketplace due to adverse business, industry or other developments. The Fund's investments in value-oriented securities may not reach what the Fund's Advisor believes are their full value.
- *Growth Investment Risk:* The Fund's investments in growth-oriented securities may be subject to greater price volatility and may be more sensitive to changes in the issuer's current or expected earnings than other equity securities.
- Foreign Securities Risk: The risks of investing in foreign securities (including ADRs and GDRs) can increase the potential for losses in the Fund and may include currency fluctuations, political and economic instability, less government regulation, less publicly available information, limited trading markets, differences in financial reporting standards, fewer protections for passive investors and less stringent regulation of securities markets.
- Foreign Exchange Trading Risk: The trading of foreign currencies directly generates risks separate from those faced from the risks of inactive or indirect exposures to non-dollar denominated instruments, insofar as the Fund may experience a loss from the buying and selling of currencies without any related exposure to non-dollar-denominated assets.
- Emerging Markets Risk: In addition to the risks generally associated with investing in foreign securities described above, countries with emerging markets may also have relatively unstable governments, fewer shareholder protections, and more limited economies and securities markets.
- *Interest Rate Risk:* The market value of fixed income securities will fluctuate with changes in interest rates. For example, when interest rates rise, the market value of fixed income securities declines. If the market value of the Fund's investments decreases, investors in the Fund may lose money.
- *High-Yield Debt Securities Risk:* High-yield debt securities or "junk bonds" are debt securities rated below investment grade by an NRSRO. Junk bonds are subject to greater credit risk than higher-grade securities, have a greater risk of default and are considered speculative. Issuers of junk bonds are more likely to experience financial difficulties that may impair their ability to make principal and interest payments.
- Mortgage- and Asset-Backed Securities Risk: Mortgage- and asset-backed securities are subject to prepayment risk, which is the risk that the borrower will prepay some or all of the principal owed to the issuer. If that happens, the Fund may have to replace the security by investing the proceeds in a less attractive security.
- Liquidity Risk: Liquidity risk is the risk that certain investments may be difficult or impossible to buy or sell at the time and price that a Fund would like to buy or sell the security.
- *Maturity Risk:* The Fund may invest in fixed income securities with a range of maturities. Generally, the longer a security's maturity, the greater the risk that interest rate fluctuations may adversely affect the value of the security.
- *Municipal Securities Risk:* The risk of a municipal security depends on the ability of the issuer, or any entity providing a credit enhancement, to continue to meet its obligations for the payment of interest and principal when due.
- Loan Risk: Loans are subject to risk of loss as a result of borrower default, sensitivity to interest rate and economic changes, valuation difficulties and potential decreased liquidity to a greater extent than other types of investments. The value of any collateral securing a loan may decline, be insufficient to meet the borrower's obligations, or be difficult or costly to liquidate. It may take significantly longer than 7 days for investments in loans to settle, which can adversely affect an Underlying Fund's ability to timely honor redemptions.
- Derivatives Risk: A derivative is an instrument with a value based on the performance of an underlying currency, security, index or other reference asset. The use of derivatives involves risks different from, or greater than, the risks associated with investing in more traditional investments. Derivatives involve costs, may create leverage, and may be illiquid, volatile, and difficult to value. The Fund may not be able to close out or sell a derivative position at a particular time or at an anticipated price. The use of derivatives could also result in a loss if the counterparty to the transaction does not perform as promised, including because of such counterparty's bankruptcy or insolvency. The investment results achieved by the use of derivatives by the Fund may not match or fully offset changes in the value of the underlying currency, security, index or other reference asset that it was attempting to hedge or the investment opportunity the Fund was attempting to pursue.
- Credit Risk: Individual issues of fixed income securities may be subject to the credit risk of the issuer. This means that the issuer of a fixed income security, or in the case of a municipal security, the underlying municipality, may experience financial problems, causing it to be unable to meet its payment obligations.

- *U.S. Government Agency Obligations Risk:* Government agency obligations have different levels of credit support and, therefore, different degrees of credit risk. Some securities issued by agencies and instrumentalities of the U.S. Government are supported by the full faith and credit of the United States, but others are neither insured nor guaranteed by the U.S. Government. The U.S. Department of the Treasury has the authority to provide financial support to these debt obligations, but no assurance can be given that the U.S. Government will do so.
- Debt/Fixed Income Securities Risk: An increase in interest rates typically causes a fall in the value of the debt securities in which the Fund may invest. Conversely, very low or negative interest rates may heighten the Fund's susceptibility to interest rate risk and diminish yield and performance. The value of your investment in the Fund may change in response to changes in the credit ratings of the debt securities in the Fund's portfolio. Interest rates in the United States have been rising from at, or near, historic lows, which may increase the Fund's exposure to risks associated with rising interest rates. Moreover, rising interest rates or lack of market participants may lead to decreased liquidity in the bond and loan markets, making it more difficult for the Fund to sell its holdings at a time when the Fund's manager might wish to sell. Lower rated securities ("junk bonds") are generally subject to greater risk of loss of your money than higher rated securities. Issuers may (increase) decrease prepayments of principal when interest rates (fall) increase, affecting the maturity of the debt security and causing the value of the security to decline. To the extent the Fund or an Underlying Fund invests in derivatives tied to fixed income markets, the Fund or Underlying Fund may be more substantially exposed to these risks than a fund that does not invest in derivatives.
- Bitcoin Investments Risk: Certain Underlying Funds may invest in bitcoin, bitcoin futures contracts and options on bitcoin futures contracts (or options on ETFs that invest in bitcoin or bitcoin futures contracts). Bitcoin operates without central authority (such as a bank) and is not backed by any government, corporation, or other entity. Bitcoin is not generally accepted as legal tender. Regulation of bitcoin and other cryptocurrencies is still developing. Federal, state and/or foreign governments may restrict the development, use, or exchange of bitcoin. The market price of bitcoin has historically been highly volatile. The price of bitcoin could fall sharply (potentially to zero) for various reasons, including, but not limited to, regulatory changes, issues impacting the bitcoin network, events involving entities that facilitate transactions in bitcoin, or changes in user preferences in favor of alternative cryptocurrencies. Furthermore, events that impact other cryptocurrencies may lead to a decline in the value of bitcoin. Cryptocurrency exchanges and other trading venues on which cryptocurrencies trade are relatively new and, in most cases, largely unregulated. Accordingly, cryptocurrency exchanges may be more exposed to fraud and failure than established, regulated exchanges for securities, derivatives and other currencies. Cryptocurrency exchanges are also subject to cyber security risks. Cryptocurrency exchanges have experienced cyber security breaches in the past and may be breached in the future, which could result in the theft and/or loss of bitcoin and impact the value of bitcoin futures. Furthermore, cyber security events, legal or regulatory actions, fraud, and technical glitches, may cause a cryptocurrency exchange to shut down temporarily or permanently, which may also affect the value of bitcoin and/or bitcoin futures.

Shares of ETFs that hold bitcoin and/or bitcoin futures may trade in the secondary market at a premium to or discount from their NAVs, and an Underlying Fund may purchase or sell shares of bitcoin futures ETFs at prices above or below such NAVs. Because the market price of ETF shares depends in part on the demand in the market for the shares, as well as on the value of the ETF's component assets, and because the market price of ETF shares is subject to tracking error, the market price of a bitcoin futures ETF may be more volatile than the underlying bitcoin futures contracts in which the bitcoin futures ETF invests. In addition, an Underlying Fund may not be able to liquidate bitcoin futures ETF holdings at the time or price desired, which may adversely impact the Underlying Fund's performance and in turn, the value of the Fund's investment. Furthermore, there may be times when the exchange halts trading in the shares of a bitcoin futures ETF, in which case the Underlying Fund would be unable to sell them until trading is resumed.

- Bitcoin Market Volatility Risk: Bitcoin has historically exhibited higher price volatility than more traditional asset classes. For instance, the two largest historical drawdowns were during the period from June 8, 2011 to November 18, 2011 and the period from December 17, 2017 to December 14, 2018, when bitcoin experienced a decline of roughly 93% and 84%, respectively. The price of bitcoin and therefore the value of an investment in the Underlying Fund may be negatively impacted by unfavorable investor sentiment resulting from recent developments in the broader digital asset industry, including the fallout from the recent insolvency proceedings of digital asset market participants such as digital asset exchange FTX Trading Ltd., et al. (and its affiliated hedge fund Alameda Research LLC), digital asset hedge fund Three Arrows Capital and digital asset lenders Celsius Network LLC, et al., Voyager Digital Ltd., et al. and BlockFi Inc. The value of bitcoin and, therefore, of an Underlying Fund's bitcoin strategy, could decline rapidly, including to zero, which would adversely affect the Underlying Fund's NAV per share.
- *Insurance-Linked Securities Risk:* The principal risk of investments in insurance-linked securities is that a triggering event (which could include a natural disaster like an earthquake or tornado or a commercial or industrial accident like an aviation disaster or oil spill) occurs, resulting an Underlying Fund losing all or a significant portion of the principal it has invested in the security and the right to additional interest payments with respect to the security. If multiple triggering events occur that impact a significant portion of the portfolio of the Underlying Fund, the Underlying Fund could suffer substantial losses and an investor will lose money. Event-linked or catastrophe bonds carry large uncertainties and major risk exposures to adverse conditions. Certain reinsurance investments may be difficult to value. There is no way to accurately predict whether a triggering event will occur and, because of this significant uncertainty, insurance-linked securities carry a high degree of risk.

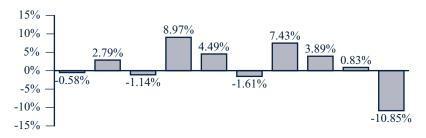
- Marketplace Loan Risk: Investments by Underlying Funds in loans sourced through marketplace lending platforms are subject to additional risks than those applicable to investments in loans generally. If a borrower is unable or fails to make payments on a loan for any reason, an Underlying Fund may not have direct recourse against the borrower or may be otherwise limited in its ability to directly enforce its rights under the loan, whether through the borrower or the marketplace lending platform through which the loan was originated. Borrowings obtained through marketplace lending platforms may not limit borrowers from incurring additional debt which may impair the borrower's ability to repay interest and principal of the original loan. Default history for alternative lending platforms is limited. Future defaults may be higher than historical defaults and the timing of defaults may vary significantly from historical observations. An Underlying Fund may have limited knowledge about the underlying loans to which it has exposure and is dependent upon the platform for information regarding the loans and borrowers' credit information. Such information may be incomplete, inaccurate or outdated and may, therefore, not accurately reflect the borrowers' actual creditworthiness. Disruptions in the business of a platform may also negatively impact the value of loans sourced through that platform. Investments in loans sourced through a marketplace lending platform may also be negatively impacted if the platform or a third-party service provider becomes unable or unwilling to fulfill its obligations in servicing the loans.
- Subordinated Real Estate Loan Risk: An Underlying Fund may acquire or originate subordinated real estate loans secured by single family rental properties, including mezzanine loans in the form of subordinated loans secured by a pledge of the ownership interests of either the entity owning such properties or the entity that owns the interest in the entity owning such properties. In the event a borrower defaults on a subordinated loan and lacks sufficient assets to satisfy such loan, the Underlying Fund may suffer a loss of principal or interest. In the event a borrower declares bankruptcy, the Underlying Fund may not have full recourse to the assets of the borrower, or the assets of the borrower may not be sufficient to satisfy the loan. If a borrower defaults on a loan owned by the Underlying Fund or on debt senior to such loan, or in the event of a borrower bankruptcy, such loan will be satisfied only after the senior debt is paid in full. These types of investments may become unsecured as a result of foreclosure by the senior lender.
- Real Estate Risk: The value of real estate-linked derivative instruments and other real estate-related securities such as real estate investment trusts ("REITs") may be affected by risks similar to those associated with direct ownership of real estate, in addition to the risks of poor performance by a REIT's manager, changes to tax laws, and failure by the REIT to qualify for favorable treatment. To the extent the Fund invests in REITs, you will indirectly bear fees and expenses of the underlying REITs in addition to the Fund's direct fees and expenses. REITs may have limited diversification and may not exhibit the same (or any) correlation with inflation that real estate or other real estate securities exhibit.
- Portfolio Turnover Risk: Depending on market and other conditions, the Fund may experience a high portfolio turnover, which may result in higher brokerage costs and transaction costs (which could reduce investment returns). Distributions of net short-term capital gains are taxable as ordinary income when Fund shares are held in a taxable account. A fund with a high portfolio turnover rate (a measure of how frequently assets within a fund are bought and sold) is more likely to generate short-term capital gains than a fund with a low portfolio turnover rate.
- Securities Lending Risk: When the Fund lends its portfolio securities, the Fund is subject to the risk that the borrower may fail to return the securities in a timely manner or at all, resulting in a loss to the Fund and/or a delay in recovering the loaned securities. The Fund could also lose money in connection with securities lending transactions if it does not recover the loaned securities and/or the value of the collateral falls, including the value of investments made with cash collateral. Securities lending also may have certain adverse tax consequences. The Fund is not obligated to engage in securities lending, and may discontinue its securities lending activities at any time.

Performance

The bar chart and table that follow illustrate annual returns for Service Shares of the Fund for the periods ended December 31. This information is intended to give you some indication of the risks of investing in the Fund by showing changes in the Fund's performance from year to year and how the Fund's average annual returns over time compare with those of a broad measure of market performance. The Fund's past performance (before and after taxes) is not necessarily an indication of how the Fund will perform in the future. The Fund changed its investment strategy on January 19, 2016. The performance set forth below prior to January 19, 2016 is attributable to the previous investment strategies.

GUIDEPATH® ABSOLUTE RETURN ALLOCATION FUND – SERVICE SHARES

Calendar Year Returns as of 12/31



2013 2014 2015 2016 2017 2018 2019 2020 2021 2022

The year-to-date performance of the Fund's Service Shares as of June 30, 2023 was 2.76%.

During the period shown on the bar chart, the Fund's best and worst quarters are shown below:

Best Quarter: Quarter ended June 30, 2020 5.00% Worst Quarter: Quarter ended June 30, 2022 -5.24%

Average Annual Total Returns for Periods Ended December 31, 2022			
	One Year	Five Years	Ten Years
Absolute Return Allocation Fund – Service Shares			
Return Before Taxes	-10.85%	-0.26%	1.28%
Return After Taxes on Distributions	-11.71%	-1.20%	0.34%
Return After Taxes on Distributions and Sale of Fund Shares	-6.42%	-0.56%	0.59%
FTSE 3-Month Treasury Bill Index			
(reflects no deduction for fees, expenses or taxes)	1.50%	1.25%	0.74%

After-tax returns are calculated using the historical highest individual federal marginal income tax rates, and do not reflect the impact of state and local taxes. Actual after-tax returns depend on your tax situation and may differ from those shown. In addition, the after-tax returns shown are not relevant to investors who hold their Fund shares through tax-advantaged arrangements such as 401(k) plans and individual retirement accounts because such accounts are only subject to taxes upon withdrawal. In certain cases, the figure representing "Return After Taxes on Distributions and Sale of Fund Shares" may be higher than the other return figures for the same period. A higher after-tax return results when a capital loss occurs upon redemption and provides an assumed tax deduction that benefits the investor.

Investment Advisor

AssetMark, Inc. ("AssetMark" or the "Advisor") is the investment advisor for the Fund.

Portfolio Managers: The Fund's investment decisions are made by the following portfolio managers:

Portfolio Manager	<u>Title</u>	Length of Service to the Fund
Selwyn Crews	Director, Investment Strategies	Since Inception
Christian Chan	Senior Vice President, Chief Investment Officer	Since 2022

Purchase and Sale of Fund Shares: Financial institutions and intermediaries on behalf of their clients may purchase or sell shares through U.S. Bancorp Fund Services, LLC, doing business as U.S. Bank Global Fund Services, the Fund's transfer agent (or its authorized agent). Institutions and intermediaries that use certain proprietary systems of the Advisor may place orders to buy or sell electronically through those systems. Transactions will only occur on days the New York Stock Exchange is open. The Fund has no investment minimums, however, the financial institutions and intermediaries that sell the Fund's shares may have established minimum values for the accounts that they handle.

Tax Information: The Fund's distributions are taxable, and generally will be taxed as ordinary income, capital gains, or some combination of both, unless you are investing through a tax-advantaged arrangement, such as a 401(k) plan or an individual retirement account. Withdrawals from such tax-advantaged arrangements may be subject to tax.

Payments to Broker-Dealers and Other Financial Intermediaries: If you purchase Fund shares through a broker-dealer or other financial intermediary (such as a bank), AssetMark and/or its related companies may pay the intermediary for the sale of Fund shares and related services. These payments may create a conflict of interest by influencing the broker-dealer or other intermediary and your salesperson to recommend the Fund over another investment. Ask your salesperson or visit your financial intermediary's website for more information.

GUIDEPATH® MULTI-ASSET INCOME ALLOCATION FUND

Investment Objective

GuidePath® Multi-Asset Income Allocation Fund (the "Fund") seeks to maximize current income while moderating risk and volatility in the portfolio. As a secondary objective, the Fund seeks capital appreciation.

Fees and Expenses of the Fund

The following table describes the fees and expenses that you may pay if you buy, hold, and sell shares of the Fund. You may pay other fees, such as brokerage commissions and other fees to financial intermediaries, which are not reflected in the table and example below:

Shareholder Fees (fees paid directly from your investment)	None
Annual Fund Operating Expenses (expenses that you pay each year as a percentage of the value of your investment)	
Management Fees	0.35%
Distribution and/or Service (12b-1) Fees	None
Other Expenses	0.50%
Administrative Service Fees	0.25%
All Other Expenses	0.25%
Acquired Fund Fees and Expenses ⁽¹⁾	0.27%
Total Annual Fund Operating Expenses ⁽²⁾	1.12%

^{(1) &}quot;Acquired Fund Fees and Expenses" ("AFFE") are indirect fees and expenses that the Fund incurs from investing in the shares of other investment companies, including money market funds and other mutual funds, closed end funds, business development companies or certain exchange-traded funds.

Example

The following Example is intended to help you compare the cost of investing in Service Shares of the Fund with the cost of investing in other mutual funds. The Example assumes that you invest \$10,000 in Service Shares of the Fund for the time periods indicated and then redeem all of your shares at the end of those periods. The Example also assumes that your investment has a 5% return each year and that the Fund's operating expenses remain the same. Although your actual costs may be higher or lower, based on these assumptions your costs would be:

1 Year	3 Years	5 Years	10 Years
\$114	\$356	\$617	\$1,363

Portfolio Turnover

The Fund pays transaction costs, such as commissions, when it buys and sells securities (or "turns over" its portfolio). A higher portfolio turnover rate may indicate higher transaction costs and may result in higher taxes when Fund shares are held in a taxable account. The Fund does not pay transaction costs when buying and selling shares of other mutual funds, however, the underlying funds pay transaction costs when buying and selling securities for their portfolio. These costs, which are not reflected in annual fund operating expenses or in the Example, affect the Fund's performance. During the most recent fiscal year, the Fund's portfolio turnover rate was 65.66% of the average value of its portfolio.

Principal Investment Strategies of the Fund

The Fund operates as a fund of funds, investing primarily in registered mutual funds (both actively and passively managed) and exchange-traded funds ("ETFs"). The funds in which the Fund may invest are referred to herein as the "Underlying Funds." AssetMark, Inc. ("AssetMark" or the "Advisor") believes that investing in Underlying Funds provides the Fund with an efficient means of creating a portfolio that provides investors with indirect exposure to a broad range of asset classes. By investing in the Fund, you will indirectly bear fees and expenses of the Underlying Funds in addition to the Fund's direct fees and expenses. In order to obtain exposure to certain markets, asset classes or active management styles, the Fund may buy Underlying Funds managed by the Advisor or its affiliates, which, in turn, invest in various securities, including ETFs. The Fund may also invest directly in securities and other exchange-traded products, such as exchange-traded notes ("ETNs").

The Fund has broad flexibility to allocate its assets among a wide variety of debt and equity securities and real estate investment trusts ("REITs"). As part of its principal investment strategy or for temporary defensive purposes, any portion of the Fund's assets may also be invested in cash and cash equivalents. The Fund may invest in such instruments directly or indirectly through its investment in

⁽²⁾ Note that the amount of Total Annual Fund Operating Expenses shown in the above table will differ from the Ratio of Expenses to Average Net Assets included in the "Financial Highlights" section of the Prospectus which reflects the operating expenses of the Fund and does not include indirect expenses such as AFFE, but includes the expense reductions generated when the Fund loaned its portfolio securities.

Underlying Funds. The Fund's approach is flexible and allows the Advisor to shift the Fund's allocations in response to changing market conditions. As a result, the Fund may at times be invested in a single or multiple asset classes, markets or sectors. The Fund may also take positions in various global currencies and may hold positions in instruments that are denominated in currencies other than the U.S. dollar.

The Advisor's asset allocation decisions are based on different factors and analytical approaches, derived from asset allocation approaches developed by various research providers and considered by the Advisor in constructing the Fund's portfolio. In attempting to achieve the Fund's investment objective, the Advisor monitors and adjusts the Fund's asset allocations as necessary.

Under normal circumstances, the Fund will be expected to allocate between 40% and 80% of its assets to equity securities and investments that provide exposure to equity securities and between 20% to 60% of its assets to fixed income securities and investments that provide exposure to fixed income securities. Over time, the asset allocation mix may change as a result of changing capital market assumptions or short-term market opportunities. Under normal market conditions, the Fund will be expected to allocate approximately 60% of its assets to equity securities and investments that provide exposure to equity securities and 40% of its assets to fixed income securities, including cash equivalents.

The Fund's fixed income allocation may include, but is not limited to, investments made directly or indirectly via the Underlying Funds in debt securities of governments, government agencies and supranational entities, debt securities of corporations, preferred stock, bank loans, convertible securities, mortgage- or asset-backed securities, inflation-linked securities and other securitized or collateralized debt obligations. The Fund's fixed income allocation may also include higher-yielding bonds (sometimes referred to as "junk bonds"), including emerging market debt. It is possible that a significant portion of the Fund's fixed income allocation may be invested, directly or indirectly, in non-investment grade fixed income investments with varying maturities.

The Fund may invest, directly or indirectly, in domestic and international equities (including American Depositary Receipts ("ADRs") and Global Depositary Receipts ("GDRs")). The Fund's equity allocation may include investments made directly or indirectly via the Underlying Funds in both small- and large-capitalization companies and both growth and value stocks. The Fund's equity allocation may also include equity securities from emerging international markets, and both domestic and international real estate securities.

The Fund may invest in Underlying Funds that use alternative strategies (e.g., long/short strategies – equity and fixed income, market-neutral strategies, and absolute return/global macro strategies) and/or use derivatives for risk management purposes or as part of their investment strategies. An Underlying Fund may use derivatives to earn income and enhance returns, to manage or adjust the risk and duration exposure profile of the Underlying Fund, to replace more traditional direct investments or to obtain exposure to certain markets, interest rates, sectors or individual issuers. The derivatives used by an Underlying Fund may allow the Underlying Fund to obtain net long or net negative (short) exposures to selected interest rates, countries, duration or credit risks. An Underlying Fund may also use derivatives to hedge or gain exposure to currencies.

The Fund lends its portfolio securities to seek to generate additional income.

Principal Risks of Investing in the Fund

The risks associated with an investment in the Fund can increase during times of significant market volatility. There is the risk that you could lose all or a portion of the money you have invested in the Fund. The Fund is subject to a number of risks either directly or indirectly through its investments in Underlying Funds. For purposes of this section, the term "Fund" should be read to mean the Fund and the Underlying Funds. The following risks could affect the value of your investment in the Fund:

- Fund of Funds Risk: The Fund is subject to fund of funds risk, which means that the ability of the Fund to meet its investment objective is directly related to the ability of the Underlying Funds to meet their investment objectives. There can be no assurance that either the Fund or the Underlying Funds will achieve their investment objectives. Additionally, each Fund may invest in other investment companies for which the Advisor or an affiliate serves as investment advisor (i.e., affiliated Underlying Funds). Such investments in the Underlying Funds could create a conflict of interest for the Advisor in managing the Fund's assets. By investing in the Fund, you will indirectly bear fees and expenses of the Underlying Funds in addition to the Fund's direct fees and expenses.
- Management Risk: An investment or allocation strategy used by the Advisor may fail to produce the intended results.
- *Market Risk:* The value of the Fund's investments and the net asset values of the shares of the Fund will fluctuate in response to various market and economic factors related to the equity, fixed income and currency markets as well as the financial condition and prospects of companies in which the Fund invests.
- Exchange-Traded Funds Risk: An ETF may represent a portfolio of securities, or may use derivatives in pursuit of its stated objective. The risks of owning an ETF generally reflect the risks of owning the underlying securities held by the ETF, although a lack of liquidity in an ETF could result in it being more volatile. In addition, ETF shares may trade at a premium or discount relative to their net asset value. ETFs have management fees and other expenses which the Fund will indirectly bear.
- *Value Investment Risk:* The Fund's investments in value-oriented securities may be out of favor and potentially undervalued in the marketplace due to adverse business, industry or other developments. The Fund's investments in value-oriented securities may not reach what the Fund's Advisor believes are their full value.

- Growth Investment Risk: The Fund's investments in growth-oriented securities may be subject to greater price volatility and may be more sensitive to changes in the issuer's current or expected earnings than other equity securities.
- Small and Medium Capitalization Company Risk: Small and medium capitalization companies often have narrower markets, fewer products or services to offer and more limited managerial and financial resources than do larger, more established companies. As a result, their performance can be more volatile, and they face a greater risk of business failure, which could increase the volatility and risk of loss of the Fund's assets.
- Foreign Securities Risk: The risks of investing in foreign securities (including ADRs and GDRs) can increase the potential for losses
 in the Fund and may include currency fluctuations, political and economic instability, less government regulation, less publicly
 available information, limited trading markets, differences in financial reporting standards, fewer protections for passive investors
 and less stringent regulation of securities markets.
- Foreign Exchange Trading Risk: The trading of foreign currencies directly generates risks separate from those faced from the risks of inactive or indirect exposures to non-dollar denominated instruments, insofar as the Fund may experience a loss from the buying and selling of currencies without any related exposure to non-dollar-denominated assets.
- Emerging Markets Risk: In addition to the risks generally associated with investing in foreign securities described above, countries with emerging markets may also have relatively unstable governments, fewer shareholder protections, and more limited economies and securities markets. Additionally, trading in the currencies of emerging market countries may face periods of limited liquidity or the political risk of exchange controls or currency repatriation restrictions.
- *Interest Rate Risk:* The market value of fixed income securities will fluctuate with changes in interest rates. For example, when interest rates rise, the market value of fixed income securities declines. If the market value of the Fund's investments decreases, investors in the Fund may lose money.
- High-Yield Debt Securities Risk: High-yield debt securities or "junk bonds" are debt securities rated below investment grade by an NRSRO. Junk bonds are subject to greater credit risk than higher-grade securities, have a greater risk of default and are considered speculative. Issuers of junk bonds are more likely to experience financial difficulties that may impair their ability to make principal and interest payments.
- Mortgage- and Asset-Backed Securities Risk: Mortgage- and asset-backed securities are subject to prepayment risk, which is the risk
 that the borrower will prepay some or all of the principal owed to the issuer. If that happens, the Fund may have to replace the
 security by investing the proceeds in a less attractive security.
- Derivatives Risk: A derivative is an instrument with a value based on the performance of an underlying currency, security, index or other reference asset. The use of derivatives involves risks different from, or greater than, the risks associated with investing in more traditional investments. Derivatives involve costs, may create leverage, and may be illiquid, volatile, and difficult to value. The Fund may not be able to close out or sell a derivative position at a particular time or at an anticipated price. The use of derivatives could also result in a loss if the counterparty to the transaction does not perform as promised, including because of such counterparty's bankruptcy or insolvency. The investment results achieved by the use of derivatives by the Fund may not match or fully offset changes in the value of the underlying currency, security, index or other reference asset that it was attempting to hedge or the investment opportunity the Fund was attempting to pursue.
- Credit Risk: Individual issues of fixed income securities may be subject to the credit risk of the issuer. This means that the issuer of a fixed income security, or in the case of a municipal security, the underlying municipality, may experience financial problems, causing it to be unable to meet its payment obligations.
- *U.S. Government Agency Obligations Risk:* Government agency obligations have different levels of credit support and, therefore, different degrees of credit risk. Some securities issued by agencies and instrumentalities of the U.S. Government are supported by the full faith and credit of the United States, but others are neither insured nor guaranteed by the U.S. Government. The U.S. Department of the Treasury has the authority to provide financial support to these debt obligations, but no assurance can be given that the U.S. Government will do so.
- Real Estate Risk: The value of real estate-linked derivative instruments and other real estate-related securities such as real estate investment trusts ("REITs") may be affected by risks similar to those associated with direct ownership of real estate, in addition to the risks of poor performance by a REIT's manager, changes to tax laws, and failure by the REIT to qualify for favorable treatment. To the extent the Fund invests in REITs, you will indirectly bear fees and expenses of the underlying REITs in addition to the Fund's direct fees and expenses. REITs may have limited diversification and may not exhibit the same (or any) correlation with inflation that real estate or other real estate securities exhibit.
- Liquidity Risk: Liquidity risk is the risk that certain investments may be difficult or impossible to buy or sell at the time and price that a Fund would like to buy or sell the security.
- *Maturity Risk:* The Fund may invest in fixed income securities with a range of maturities. Generally, the longer a security's maturity, the greater the risk that interest rate fluctuations may adversely affect the value of the security.

- Convertible Securities Risk: The value of convertible securities tends to decline as interest rates rise and, because of the conversion feature, tends to vary with fluctuations in the market value of the underlying securities.
- Municipal Securities Risk: The risk of a municipal security depends on the ability of the issuer, or any entity providing a credit enhancement, to continue to meet its obligations for the payment of interest and principal when due.
- Loan Risk: Loans are subject to risk of loss as a result of borrower default, sensitivity to interest rate and economic changes, valuation difficulties and potential decreased liquidity to a greater extent than other types of investments. The value of any collateral securing a loan may decline, be insufficient to meet the borrower's obligations, or be difficult or costly to liquidate. It may take significantly longer than 7 days for investments in loans to settle, which can adversely affect an Underlying Fund's ability to timely honor redemptions.
- Alternative Strategies Risk: Certain Underlying Funds that use alternative investment strategies may be subject to risks including, but not limited to, derivatives risk, liquidity risk, credit risk and commodities risk. Certain alternative strategies involve the risk that a counterparty to a transaction will not perform as promised, which could result in losses to the Fund. Furthermore, alternative strategies may employ leverage, involve extensive short positions and/or focus on narrow segments of the market, which may magnify the overall risks and volatility associated with such investments.
- Debt/Fixed Income Securities Risk: An increase in interest rates typically causes a fall in the value of the debt securities in which the Fund may invest. Conversely, very low or negative interest rates may heighten the Fund's susceptibility to interest rate risk and diminish yield and performance. The value of your investment in the Fund may change in response to changes in the credit ratings of the debt securities in the Fund's portfolio. Interest rates in the United States have been rising from at, or near, historic lows, which may increase the Fund's exposure to risks associated with rising interest rates. Moreover, rising interest rates or lack of market participants may lead to decreased liquidity in the bond and loan markets, making it more difficult for the Fund to sell its holdings at a time when the Fund's manager might wish to sell. Lower rated securities ("junk bonds") are generally subject to greater risk of loss of your money than higher rated securities. Issuers may (increase) decrease prepayments of principal when interest rates (fall) increase, affecting the maturity of the debt security and causing the value of the security to decline. To the extent the Fund or an Underlying Fund invests in derivatives tied to fixed income markets, the Fund or Underlying Fund may be more substantially exposed to these risks than a fund that does not invest in derivatives.
- Securities Lending Risk: When the Fund lends its portfolio securities, the Fund is subject to the risk that the borrower may fail to return the securities in a timely manner or at all, resulting in a loss to the Fund and/or a delay in recovering the loaned securities. The Fund could also lose money in connection with securities lending transactions if it does not recover the loaned securities and/or the value of the collateral falls, including the value of investments made with cash collateral. Securities lending also may have certain adverse tax consequences. The Fund is not obligated to engage in securities lending, and may discontinue its securities lending activities at any time.

Performance

The bar chart and table that follow illustrate annual returns for Service Shares of the Fund for the periods ended December 31. This information is intended to give you some indication of the risks of investing in the Fund by showing changes in the Fund's performance from year to year and how the Fund's average annual returns over time compare with those of a broad measure of market performance. The Fund's past performance (before and after taxes) is not necessarily an indication of how the Fund will perform in the future. The Fund changed its investment strategy on January 19, 2016. The performance set forth below prior to January 19, 2016 is attributable to the previous investment strategies.

GUIDEPATH® MULTI-ASSET INCOME ALLOCATION FUND – SERVICE SHARES

Calendar Year Returns as of 12/31



The year-to-date performance of the Fund's Service Shares as of June 30, 2023 was 2.84%.

During the period shown on the bar chart, the Fund's best and worst quarters are shown below:

Best Quarter: Quarter ended June 30, 2020 9.71% Worst Quarter: Quarter ended March 31, 2020 -18.38%

Average Annual Total Returns for Periods Ended December 31, 2022			
	One Year	Five Years	Ten Years
Multi-Asset Income Allocation Fund – Service Shares			
Return Before Taxes	-12.21%	1.50%	3.10%
Return After Taxes on Distributions	-13.21%	0.48%	1.94%
Return After Taxes on Distributions and Sale of Fund Shares	-6.96%	0.89%	2.01%
Morningstar Multi-Asset High Income Index			
(reflects no deduction for fees, expenses or taxes)	-16.65%	-1.14%	1.92%

After-tax returns are calculated using the historical highest individual federal marginal income tax rates, and do not reflect the impact of state and local taxes. Actual after-tax returns depend on your tax situation and may differ from those shown. In addition, the after-tax returns shown are not relevant to investors who hold their Fund shares through tax-advantaged arrangements such as 401(k) plans and individual retirement accounts because such accounts are only subject to taxes upon withdrawal. In certain cases, the figure representing "Return After Taxes on Distributions and Sale of Fund Shares" may be higher than the other return figures for the same period. A higher after-tax return results when a capital loss occurs upon redemption and provides an assumed tax deduction that benefits the investor.

Investment Advisor

AssetMark, Inc. ("AssetMark" or the "Advisor") is the investment advisor for the Fund.

Portfolio Managers: The Fund's investment decisions are made by the following portfolio managers:

Portfolio Manager	<u>Title</u>	Length of Service to the Fund
Selwyn Crews	Director, Investment Strategies	Since Inception
Christian Chan	Senior Vice President, Chief Investment Officer	Since 2022

Purchase and Sale of Fund Shares: Financial institutions and intermediaries on behalf of their clients may purchase or sell shares through U.S. Bancorp Fund Services, LLC, doing business as U.S. Bank Global Fund Services, the Fund's transfer agent (or its authorized agent). Institutions and intermediaries that use certain proprietary systems of the Advisor may place orders to buy or sell electronically through those systems. Transactions will only occur on days the New York Stock Exchange is open. The Fund has no investment minimums, however, the financial institutions and intermediaries that sell the Fund's shares may have established minimum values for the accounts that they handle.

Tax Information: The Fund's distributions are taxable, and generally will be taxed as ordinary income, capital gains, or some combination of both, unless you are investing through a tax-advantaged arrangement, such as a 401(k) plan or an individual retirement account. Withdrawals from such tax-advantaged arrangements may be subject to tax.

Payments to Broker-Dealers and Other Financial Intermediaries: If you purchase Fund shares through a broker-dealer or other financial intermediary (such as a bank), AssetMark and/or its related companies may pay the intermediary for the sale of Fund shares and related services. These payments may create a conflict of interest by influencing the broker-dealer or other intermediary and your salesperson to recommend the Fund over another investment. Ask your salesperson or visit your financial intermediary's website for more information.

GUIDEPATH® FLEXIBLE INCOME ALLOCATION FUND

Investment Objective

GuidePath® Flexible Income Allocation Fund (the "Fund") seeks to provide current income while moderating risk and volatility in the portfolio. As a secondary objective, the Fund seeks capital appreciation.

Fees and Expenses of the Fund

The following table describes the fees and expenses that you may pay if you buy, hold, and sell shares of the Fund. You may pay other fees, such as brokerage commissions and other fees to financial intermediaries, which are not reflected in the table and example below:

Shareholder Fees (fees paid directly from your investment)	None
Annual Fund Operating Expenses	
(expenses that you pay each year as a percentage of the value of your investment)	
Management Fees	0.25%
Distribution and/or Service (12b-1) Fees	None
Other Expenses	0.45%
Administrative Service Fees	0.25%
All Other Expenses	0.20%
Acquired Fund Fees and Expenses ⁽¹⁾	0.14%
Total Annual Fund Operating Expenses ⁽²⁾	0.84%
Fee Waiver and/or Expense Assumption ⁽³⁾	-0.09%
Total Annual Fund Operating Expenses	
(After Fee Waiver and/or Expense Assumption)(2)(3)	0.75%

- (1) "Acquired Fund Fees and Expenses" ("AFFE") are indirect fees and expenses that the Fund incurs from investing in the shares of other investment companies, including money market funds and other mutual funds, closed end funds, business development companies or certain exchange-traded funds.
- (2) Note that the amount of Total Annual Fund Operating Expenses shown in the above table will differ from the Ratio of Expenses to Average Net Assets included in the "Financial Highlights" section of the Prospectus which reflects the operating expenses of the Fund and does not include indirect expenses such as AFFE, but includes the expense reductions generated when the Fund loaned its portfolio securities.
- (3) AssetMark, Inc. ("AssetMark" or the "Advisor") has contractually agreed through July 31, 2024 to waive its advisory fees and/or assume expenses otherwise payable by the Fund to the extent necessary to ensure that Total Annual Fund Operating Expenses (excluding taxes, interest, trading costs, acquired fund fees and expenses, expenses paid with securities lending expense offset credits and non-routine expenses) do not exceed 0.50% of average daily net assets. This expense limitation agreement may not be terminated prior to July 31, 2024 unless the Board of Trustees consents to an earlier revision or termination. Under the expense limitation agreement, AssetMark may recoup waived fees and expenses borne for a three-year period under specified conditions. No recoupment will be paid to AssetMark if the Fund's current Total Annual Fund Operating Expenses exceed the expense limitation in effect at the time fees were waived or expenses were reimbursed.

Example

The following Example is intended to help you compare the cost of investing in Service Shares of the Fund with the cost of investing in other mutual funds. The Example assumes that you invest \$10,000 in Service Shares of the Fund for the time periods indicated and then redeem all of your shares at the end of those periods. The Example also assumes that your investment has a 5% return each year and that the Fund's operating expenses remain the same. The Example reflects adjustments made to the Fund's operating expenses due to the fee waiver and/or expense assumption by the Advisor for the 1-year number only. Although your actual costs may be higher or lower, based on these assumptions your costs would be:

1 Year	3 Years	5 Years	10 Years
\$77	\$259	\$457	\$1.029

Portfolio Turnover

The Fund pays transaction costs, such as commissions, when it buys and sells securities (or "turns over" its portfolio). A higher portfolio turnover rate may indicate higher transaction costs and may result in higher taxes when Fund shares are held in a taxable account. The Fund does not pay transaction costs when buying and selling shares of other mutual funds, however, the underlying funds pay transaction costs when buying and selling securities for their portfolio. These costs, which are not reflected in annual fund operating expenses or in the Example, affect the Fund's performance. During the most recent fiscal year, the Fund's portfolio turnover rate was 483.66% of the average value of its portfolio.

Principal Investment Strategies of the Fund

The Fund operates as a fund of funds, investing primarily in registered mutual funds (both actively and passively managed) and exchange-traded funds ("ETFs"). The funds in which the Fund may invest are referred to herein as the "Underlying Funds." AssetMark, Inc. ("AssetMark" or the "Advisor") believes that investing in Underlying Funds provides the Fund with an efficient means of creating a portfolio that provides investors with indirect exposure to a broad range of fixed income and equity securities. By investing in the Fund, you will indirectly bear fees and expenses of the Underlying Funds in addition to the Fund's direct fees and expenses. In order to obtain exposure to certain markets, asset classes or active management styles, the Fund may buy Underlying Funds managed by the Advisor or its affiliates, which, in turn, invest in various securities, including ETFs. The Fund may also invest directly in securities and other exchange-traded products, such as exchange-traded notes ("ETNs").

The Advisor's asset allocation decisions will be based on different factors and analytical approaches, derived from volatility managed and income focused asset allocation approaches developed by various research providers and considered by the Advisor in constructing the Fund's portfolio. The research providers' volatility managed and income focused asset allocation approaches typically utilize fundamental and quantitative analyses of global market and economic conditions and assumptions regarding risks and returns. The Advisor seeks to create a portfolio that is optimized to seek to achieve consistent returns over time regardless of the market environment while also seeking to generate high levels of income.

In pursuing the Fund's objective, the Fund invests, either directly or indirectly via the Underlying Funds, in various types of domestic and international fixed income securities, domestic and international equity securities (including American Depositary Receipts ("ADRs") and Global Depositary Receipts ("GDRs")) and cash equivalent money market securities.

The asset classes in which the Fund may invest, either directly or indirectly via the Underlying Funds, include, but are not limited to, debt securities of governments, government agencies and supranational entities, debt securities of corporations, preferred stock, bank loans, convertible securities, mortgage- or asset-backed securities, inflation-linked securities and other securitized or collateralized debt obligations, higher-yielding bonds (sometimes referred to as "junk bonds"), including emerging market debt, dividend-paying securities of small- and large-capitalization companies, growth and value stocks, equity securities from developed and emerging market countries, and both domestic and international real estate securities. The Fund may also take positions in various global currencies and may hold positions in instruments that are denominated in currencies other than the U.S. dollar. It is possible that a significant portion of the Fund's assets may be invested, directly or indirectly, in non-investment grade fixed income investments with varying maturities.

The Fund may allocate assets to passive index-oriented ETFs that provide exposure to various fixed income and equity securities and sectors. Using this type of strategy, the Fund seeks to tactically avoid risk by reducing exposure to unattractive sectors at the appropriate times, while also increasing exposure to attractive sectors on a timely basis. The Fund may also invest in inverse, leveraged, and inverse-leveraged ETFs and ETNs. Inverse ETFs and ETNs are designed to correlate inversely with the performance of an index. Leveraged and inverse-leveraged ETFs and ETNs seek investment results that correspond to two or more times the performance of an index or inverse of the performance of an index, respectively.

The Fund may utilize an asset allocation strategy that builds on a foundation of alternative investments, such as long/short equity funds that seek a modest positive return from equity investments, that attempts to stay insulated from general stock market volatility, combined with opportunistic equity and fixed income investments strategically selected to enhance returns. The Fund's alternative strategies may also include diversified risk premium strategies, including market risk transfer strategies, alternative (marketplace) lending and real estate, reinsurance and commodity-linked derivatives, including, but not limited to, commodity futures contracts and bitcoin futures contracts and options thereon.

The Fund's asset allocation mix among fixed income, equity and cash equivalent money market securities is intended to change over time. The Fund does not have a set target asset allocation mix. If the Advisor believes that market conditions are unfavorable or overvalued, it may significantly increase the allocation to more defensive asset classes. The Advisor also has broad latitude to allocate assets to equity securities in pursuit of perceived opportunities for additional return. Based on these judgments, the Fund's asset allocation mix may significantly change over time in response to opportunities as they are identified.

The Fund may invest in Underlying Funds that use derivatives for risk management purposes or engage in significant use of derivatives as part of their investment strategies. An Underlying Fund may use derivatives to earn income and enhance returns, to manage or adjust the risk and duration exposure profile of the Underlying Fund, to replace more traditional direct investments or to obtain exposure to certain markets, interest rates, sectors or individual issuers. The derivatives used by an Underlying Fund may allow the Underlying Fund to obtain net long or net negative (short) exposures to selected interest rates, countries, duration or credit risks. An Underlying Fund may also use derivatives to hedge or gain exposure to currencies.

The Fund lends its portfolio securities to seek to generate additional income.

Principal Risks of Investing in the Fund

The risks associated with an investment in the Fund can increase during times of significant market volatility. There is the risk that you could lose all or a portion of the money you have invested in the Fund. The Fund is subject to a number of risks either directly or

indirectly through its investments in Underlying Funds. For purposes of this section, the term "Fund" should be read to mean the Fund and the Underlying Funds. The following risks could affect the value of your investment in the Fund:

- Fund of Funds Risk: The Fund is subject to fund of funds risk, which means that the ability of the Fund to meet its investment objective is directly related to the ability of the Underlying Funds to meet their investment objectives. There can be no assurance that either the Fund or the Underlying Funds will achieve their investment objectives. Additionally, each Fund may invest in other investment companies for which the Advisor or an affiliate serves as investment advisor (i.e., affiliated Underlying Funds). Such investments in the Underlying Funds could create a conflict of interest for the Advisor in managing the Fund's assets. By investing in the Fund, you will indirectly bear fees and expenses of the Underlying Funds in addition to the Fund's direct fees and expenses.
- Management Risk: An investment or allocation strategy used by the Advisor may fail to produce the intended results.
- *Market Risk:* The value of the Fund's investments and the net asset values of the shares of the Fund will fluctuate in response to various market and economic factors related to the equity, fixed income and currency markets as well as the financial condition and prospects of companies in which the Fund invests.
- *Value Investment Risk:* The Fund's investments in value-oriented securities may be out of favor and potentially undervalued in the marketplace due to adverse business, industry or other developments. The Fund's investments in value-oriented securities may not reach what the Fund's Advisor believes are their full value.
- Growth Investment Risk: The Fund's investments in growth-oriented securities may be subject to greater price volatility and may be more sensitive to changes in the issuer's current or expected earnings than other equity securities.
- Exchange-Traded Funds Risk: An ETF may represent a portfolio of securities, or may use derivatives in pursuit of its stated objective. The risks of owning an ETF generally reflect the risks of owning the underlying securities held by the ETF, although a lack of liquidity in an ETF could result in it being more volatile. In addition, ETF shares may trade at a premium or discount relative to their net asset value. ETFs have management fees and other expenses which the Fund will indirectly bear.
- Foreign Securities Risk: The risks of investing in foreign securities (including ADRs and GDRs) can increase the potential for losses in the Fund and may include currency fluctuations, political and economic instability, less government regulation, less publicly available information, limited trading markets, differences in financial reporting standards, fewer protections for passive investors and less stringent regulation of securities markets.
- Foreign Exchange Trading Risk: The trading of foreign currencies directly generates risks separate from those faced from the risks of inactive or indirect exposures to non-dollar denominated instruments, insofar as the Fund may experience a loss from the buying and selling of currencies without any related exposure to non-dollar-denominated assets.
- *Emerging Markets Risk:* In addition to the risks generally associated with investing in foreign securities described above, countries with emerging markets may also have relatively unstable governments, fewer shareholder protections, and more limited economies and securities markets. Additionally, trading in the currencies of emerging market countries may face periods of limited liquidity or the political risk of exchange controls or currency repatriation restrictions.
- *Interest Rate Risk:* The market value of fixed income securities will fluctuate with changes in interest rates. For example, when interest rates rise, the market value of fixed income securities declines. If the market value of the Fund's investments decreases, investors in the Fund may lose money.
- High-Yield Debt Securities Risk: High-yield debt securities or "junk bonds" are debt securities rated below investment grade by an NRSRO. Junk bonds are subject to greater credit risk than higher-grade securities, have a greater risk of default and are considered speculative. Issuers of junk bonds are more likely to experience financial difficulties that may impair their ability to make principal and interest payments.
- Mortgage- and Asset-Backed Securities Risk: Mortgage- and asset-backed securities are subject to prepayment risk, which is the risk that the borrower will prepay some or all of the principal owed to the issuer. If that happens, the Fund may have to replace the security by investing the proceeds in a less attractive security.
- Alternative Strategies Risk: Certain Underlying Funds that use alternative investment strategies may be subject to risks including, but not limited to, derivatives risk, liquidity risk, credit risk and commodities risk. Certain alternative strategies involve the risk that a counterparty to a transaction will not perform as promised, which could result in losses to the Fund. Furthermore, alternative strategies may employ leverage, involve extensive short positions and/or focus on narrow segments of the market, which may magnify the overall risks and volatility associated with such investments.
- Derivatives Risk: A derivative is an instrument with a value based on the performance of an underlying currency, security, index or other reference asset. The use of derivatives involves risks different from, or greater than, the risks associated with investing in more traditional investments. Derivatives involve costs, may create leverage, and may be illiquid, volatile, and difficult to value. The Fund may not be able to close out or sell a derivative position at a particular time or at an anticipated price. The use of derivatives could also result in a loss if the counterparty to the transaction does not perform as promised, including because of such counterparty's bankruptcy or insolvency. The investment results achieved by the use of derivatives by the Fund may not match or fully offset

changes in the value of the underlying currency, security, index or other reference asset that it was attempting to hedge or the investment opportunity the Fund was attempting to pursue. For example, with currency derivatives, there may be an imperfect correlation between a Fund's portfolio holdings of securities denominated in a particular currency and the currencies underlying the currency derivatives entered into by the Fund.

- Debt/Fixed Income Securities Risk: An increase in interest rates typically causes a fall in the value of the debt securities in which the Fund may invest. Conversely, very low or negative interest rates may heighten the Fund's susceptibility to interest rate risk and diminish yield and performance. The value of your investment in the Fund may change in response to changes in the credit ratings of the debt securities in the Fund's portfolio. Interest rates in the United States have been rising from at, or near, historic lows, which may increase the Fund's exposure to risks associated with rising interest rates. Moreover, rising interest rates or lack of market participants may lead to decreased liquidity in the bond and loan markets, making it more difficult for the Fund to sell its holdings at a time when the Fund's manager might wish to sell. Lower rated securities ("junk bonds") are generally subject to greater risk of loss of your money than higher rated securities. Issuers may (increase) decrease prepayments of principal when interest rates (fall) increase, affecting the maturity of the debt security and causing the value of the security to decline. To the extent the Fund or an Underlying Fund invests in derivatives tied to fixed income markets, the Fund or Underlying Fund may be more substantially exposed to these risks than a fund that does not invest in derivatives.
- *Credit Risk:* Individual issues of fixed income securities may be subject to the credit risk of the issuer. This means that the issuer of a fixed income security, or in the case of a municipal security, the underlying municipality, may experience financial problems, causing it to be unable to meet its payment obligations.
- *U.S. Government Agency Obligations Risk:* Government agency obligations have different levels of credit support and, therefore, different degrees of credit risk. Some securities issued by agencies and instrumentalities of the U.S. Government are supported by the full faith and credit of the United States, but others are neither insured nor guaranteed by the U.S. Government. The U.S. Department of the Treasury has the authority to provide financial support to these debt obligations, but no assurance can be given that the U.S. Government will do so.
- Liquidity Risk: Liquidity risk is the risk that certain investments may be difficult or impossible to buy or sell at the time and price that a Fund would like to buy or sell the security.
- *Maturity Risk*: The Fund may invest in fixed income securities with a range of maturities. Generally, the longer a security's maturity, the greater the risk that interest rate fluctuations may adversely affect the value of the security.
- Convertible Securities Risk: The value of convertible securities tends to decline as interest rates rise and, because of the conversion feature, tends to vary with fluctuations in the market value of the underlying securities.
- *Municipal Securities Risk:* The risk of a municipal security depends on the ability of the issuer, or any entity providing a credit enhancement, to continue to meet its obligations for the payment of interest and principal when due.
- Loan Risk: Loans are subject to risk of loss as a result of borrower default, sensitivity to interest rate and economic changes, valuation difficulties and potential decreased liquidity to a greater extent than other types of investments. The value of any collateral securing a loan may decline, be insufficient to meet the borrower's obligations, or be difficult or costly to liquidate. It may take significantly longer than 7 days for investments in loans to settle, which can adversely affect an Underlying Fund's ability to timely honor redemptions.
- Leveraged and Inverse ETF/ETN Risk: Inverse ETFs/ETNs generally use derivatives and short sales that, in combination, are designed to produce returns that move in the opposite direction of the indices they track. To the extent the Fund invests in ETFs/ETNs that seek to provide investment results that are the inverse of the performance of an underlying index, the Fund will indirectly be subject to the risk that the performance of such ETF/ETN will fall as the performance of that ETF or ETN's benchmark rises, a result that is the opposite from traditional mutual funds. The Fund's use of leveraged and inverse-leveraged ETFs and ETNs has the economic effect of creating financial leverage. Financial leverage magnifies exposure to the swings in prices of an asset class and results in increased volatility, which means the Fund will have the potential for greater gains, as well as the potential for greater losses, than if the Fund had not invested in these instruments at all.
- Small and Medium Capitalization Company Risk: Small and medium capitalization companies often have narrower markets, fewer products or services to offer and more limited managerial and financial resources than do larger, more established companies. As a result, their performance can be more volatile, and they face a greater risk of business failure, which could increase the volatility and risk of loss of the Fund's assets.
- Bitcoin Investments Risk: Certain Underlying Funds may invest in bitcoin, bitcoin futures contracts and options on bitcoin futures contracts (or options on ETFs that invest in bitcoin or bitcoin futures contracts). Bitcoin operates without central authority (such as a bank) and is not backed by any government, corporation, or other entity. Bitcoin is not generally accepted as legal tender. Regulation of bitcoin and other cryptocurrencies is still developing. Federal, state and/or foreign governments may restrict the development, use, or exchange of bitcoin. The market price of bitcoin has historically been highly volatile. The price of bitcoin could fall sharply (potentially to zero) for various reasons, including, but not limited to, regulatory changes, issues impacting the bitcoin network,

events involving entities that facilitate transactions in bitcoin, or changes in user preferences in favor of alternative cryptocurrencies. Furthermore, events that impact other cryptocurrencies may lead to a decline in the value of bitcoin. Cryptocurrency exchanges and other trading venues on which cryptocurrencies trade are relatively new and, in most cases, largely unregulated. Accordingly, cryptocurrency exchanges may be more exposed to fraud and failure than established, regulated exchanges for securities, derivatives and other currencies. Cryptocurrency exchanges are also subject to cyber security risks. Cryptocurrency exchanges have experienced cyber security breaches in the past and may be breached in the future, which could result in the theft and/or loss of bitcoin and impact the value of bitcoin futures. Furthermore, cyber security events, legal or regulatory actions, fraud, and technical glitches, may cause a cryptocurrency exchange to shut down temporarily or permanently, which may also affect the value of bitcoin and/or bitcoin futures.

Shares of ETFs that hold bitcoin and/or bitcoin futures may trade in the secondary market at a premium to or discount from their NAVs, and an Underlying Fund may purchase or sell shares of bitcoin futures ETFs at prices above or below such NAVs. Because the market price of ETF shares depends in part on the demand in the market for the shares, as well as on the value of the ETF's component assets, and because the market price of ETF shares is subject to tracking error, the market price of a bitcoin futures ETF may be more volatile than the underlying bitcoin futures contracts in which the bitcoin futures ETF invests. In addition, an Underlying Fund may not be able to liquidate bitcoin futures ETF holdings at the time or price desired, which may adversely impact the Underlying Fund's performance and in turn, the value of the Fund's investment. Furthermore, there may be times when the exchange halts trading in the shares of a bitcoin futures ETF, in which case the Underlying Fund would be unable to sell them until trading is resumed.

- Bitcoin Market Volatility Risk: Bitcoin has historically exhibited higher price volatility than more traditional asset classes. For instance, the two largest historical drawdowns were during the period from June 8, 2011 to November 18, 2011 and the period from December 17, 2017 to December 14, 2018, when bitcoin experienced a decline of roughly 93% and 84%, respectively. The price of bitcoin and therefore the value of an investment in the Underlying Fund may be negatively impacted by unfavorable investor sentiment resulting from recent developments in the broader digital asset industry, including the fallout from the recent insolvency proceedings of digital asset market participants such as digital asset exchange FTX Trading Ltd., et al. (and its affiliated hedge fund Alameda Research LLC), digital asset hedge fund Three Arrows Capital and digital asset lenders Celsius Network LLC, et al., Voyager Digital Ltd., et al. and BlockFi Inc. The value of bitcoin and, therefore, of an Underlying Fund's bitcoin strategy, could decline rapidly, including to zero, which would adversely affect the Underlying Fund's NAV per share.
- Insurance-Linked Securities Risk: The principal risk of investments in insurance-linked securities is that a triggering event (which could include a natural disaster like an earthquake or tornado or a commercial or industrial accident like an aviation disaster or oil spill) occurs, resulting an Underlying Fund losing all or a significant portion of the principal it has invested in the security and the right to additional interest payments with respect to the security. If multiple triggering events occur that impact a significant portion of the portfolio of the Underlying Fund, the Underlying Fund could suffer substantial losses and an investor will lose money. Event-linked or catastrophe bonds carry large uncertainties and major risk exposures to adverse conditions. Certain reinsurance investments may be difficult to value. There is no way to accurately predict whether a triggering event will occur and, because of this significant uncertainty, insurance-linked securities carry a high degree of risk.
- Marketplace Loan Risk: Investments by Underlying Funds in loans sourced through marketplace lending platforms are subject to additional risks than those applicable to investments in loans generally. If a borrower is unable or fails to make payments on a loan for any reason, an Underlying Fund may not have direct recourse against the borrower or may be otherwise limited in its ability to directly enforce its rights under the loan, whether through the borrower or the marketplace lending platform through which the loan was originated. Borrowings obtained through marketplace lending platforms may not limit borrowers from incurring additional debt which may impair the borrower's ability to repay interest and principal of the original loan. Default history for alternative lending platforms is limited. Future defaults may be higher than historical defaults and the timing of defaults may vary significantly from historical observations. An Underlying Fund may have limited knowledge about the underlying loans to which it has exposure and is dependent upon the platform for information regarding the loans and borrowers' credit information. Such information may be incomplete, inaccurate or outdated and may, therefore, not accurately reflect the borrowers' actual creditworthiness. Disruptions in the business of a platform may also negatively impact the value of loans sourced through that platform. Investments in loans sourced through a marketplace lending platform may also be negatively impacted if the platform or a third-party service provider becomes unable or unwilling to fulfill its obligations in servicing the loans.
- Subordinated Real Estate Loan Risk: An Underlying Fund may acquire or originate subordinated real estate loans secured by single family rental properties, including mezzanine loans in the form of subordinated loans secured by a pledge of the ownership interests of either the entity owning such properties or the entity that owns the interest in the entity owning such properties. In the event a borrower defaults on a subordinated loan and lacks sufficient assets to satisfy such loan, the Underlying Fund may suffer a loss of principal or interest. In the event a borrower declares bankruptcy, the Underlying Fund may not have full recourse to the assets of the borrower, or the assets of the borrower may not be sufficient to satisfy the loan. If a borrower defaults on a loan owned by the Underlying Fund or on debt senior to such loan, or in the event of a borrower bankruptcy, such loan will be satisfied only after the senior debt is paid in full. These types of investments may become unsecured as a result of foreclosure by the senior lender.

- Real Estate Risk: The value of real estate-linked derivative instruments and other real estate-related securities such as real estate investment trusts ("REITs") may be affected by risks similar to those associated with direct ownership of real estate, in addition to the risks of poor performance by a REIT's manager, changes to tax laws, and failure by the REIT to qualify for favorable treatment. To the extent the Fund invests in REITs, you will indirectly bear fees and expenses of the underlying REITs in addition to the Fund's direct fees and expenses. REITs may have limited diversification and may not exhibit the same (or any) correlation with inflation that real estate or other real estate securities exhibit.
- Portfolio Turnover Risk: Depending on market and other conditions, the Fund may experience a high portfolio turnover, which may result in higher brokerage costs and transaction costs (which could reduce investment returns). Distributions of net short-term capital gains are taxable as ordinary income when Fund shares are held in a taxable account. A fund with a high portfolio turnover rate (a measure of how frequently assets within a fund are bought and sold) is more likely to generate short-term capital gains than a fund with a low portfolio turnover rate.
- Securities Lending Risk: When the Fund lends its portfolio securities, the Fund is subject to the risk that the borrower may fail to return the securities in a timely manner or at all, resulting in a loss to the Fund and/or a delay in recovering the loaned securities. The Fund could also lose money in connection with securities lending transactions if it does not recover the loaned securities and/or the value of the collateral falls, including the value of investments made with cash collateral. Securities lending also may have certain adverse tax consequences. The Fund is not obligated to engage in securities lending, and may discontinue its securities lending activities at any time.

Performance

The bar chart and table that follow illustrate annual returns for Service Shares of the Fund for the periods ended December 31. This information is intended to give you some indication of the risks of investing in the Fund by showing changes in the Fund's performance from year to year and how the Fund's average annual returns over time compare with those of a broad measure of market performance. The Fund's past performance (before and after taxes) is not necessarily an indication of how the Fund will perform in the future. The Fund changed its investment strategy on January 19, 2016 and again on May 14, 2017. The performance set forth below prior to such dates is attributable to the previous investment strategies.

GUIDEPATH® FLEXIBLE INCOME ALLOCATION FUND – SERVICE SHARES

Calendar Year Returns as of 12/31



2013 2014 2015 2016 2017 2018 2019 2020 2021 2022

The year-to-date performance of the Fund's Service Shares as of June 30, 2023 was 3.32%.

During the period shown on the bar chart, the Fund's best and worst quarters are shown below:

Best Quarter:	Quarter ended June 30, 2020	8.65%
Worst Quarter:	Quarter ended June 30, 2022	-6.16%

Average Annual Total Returns for Periods Ended December 31, 2022 One Year Five Years Ten Years Flexible Income Allocation Fund – Service Shares Return Before Taxes 0.81% 1.30% -14.16% Return After Taxes on Distributions -0.35% 0.27% -14.71% Return After Taxes on Distributions and Sale of Fund Shares -8.26% 0.18% 0.58% Bloomberg U.S. Aggregate Bond Index (reflects no deduction for fees, expenses or taxes) -13.01% 0.02% 1.06%

After-tax returns are calculated using the historical highest individual federal marginal income tax rates, and do not reflect the impact of state and local taxes. Actual after-tax returns depend on your tax situation and may differ from those shown. In addition, the after-tax returns shown are not relevant to investors who hold their Fund shares through tax-advantaged arrangements such as 401(k) plans and

individual retirement accounts because such accounts are only subject to taxes upon withdrawal. In certain cases, the figure representing "Return After Taxes on Distributions and Sale of Fund Shares" may be higher than the other return figures for the same period. A higher after-tax return results when a capital loss occurs upon redemption and provides an assumed tax deduction that benefits the investor.

Investment Advisor

AssetMark, Inc. ("AssetMark" or the "Advisor") is the investment advisor for the Fund.

Portfolio Managers: The Fund's investment decisions are made by the following portfolio managers:

Portfolio Manager	Title	Length of Service to the Fund
Selwyn Crews	Director, Investment Strategies	Since Inception
Christian Chan	Senior Vice President, Chief Investment Officer	Since 2022

Purchase and Sale of Fund Shares: Financial institutions and intermediaries on behalf of their clients may purchase or sell shares through U.S. Bancorp Fund Services, LLC, doing business as U.S. Bank Global Fund Services, the Fund's transfer agent (or its authorized agent). Institutions and intermediaries that use certain proprietary systems of the Advisor may place orders to buy or sell electronically through those systems. Transactions will only occur on days the New York Stock Exchange is open. The Fund has no investment minimums, however, the financial institutions and intermediaries that sell the Fund's shares may have established minimum values for the accounts that they handle.

Tax Information: The Fund's distributions are taxable, and generally will be taxed as ordinary income, capital gains, or some combination of both, unless you are investing through a tax-advantaged arrangement, such as a 401(k) plan or an individual retirement account. Withdrawals from such tax-advantaged arrangements may be subject to tax.

Payments to Broker-Dealers and Other Financial Intermediaries: If you purchase Fund shares through a broker-dealer or other financial intermediary (such as a bank), AssetMark and/or its related companies may pay the intermediary for the sale of Fund shares and related services. These payments may create a conflict of interest by influencing the broker-dealer or other intermediary and your salesperson to recommend the Fund over another investment. Ask your salesperson or visit your financial intermediary's website for more information.

GUIDEPATH® MANAGED FUTURES STRATEGY FUND

Investment Objective

GuidePath® Managed Futures Strategy Fund (the "Fund") seeks to generate a positive absolute return over time.

Fees and Expenses of the Fund

The following table describes the fees and expenses that you may pay if you buy, hold, and sell shares of the Fund. You may pay other fees, such as brokerage commissions and other fees to financial intermediaries, which are not reflected in the table and example below:

Shareholder Fees (fees paid directly from your investment)	None
Annual Fund Operating Expenses (expenses that you pay each year as a percentage of the value of your investment)	
Management Fees	1.05%
Distribution and/or Service (12b-1) Fees	None
Other Expenses	0.47%
Administrative Service Fees	0.25%
All Other Expenses	0.22%
Total Annual Fund Operating Expenses ⁽¹⁾	1.52%

⁽¹⁾ Note that the amount of Total Annual Fund Operating Expenses shown in the above table will differ from the Ratio of Expenses to Average Net Assets included in the "Financial Highlights" section of the Prospectus which reflects the operating expenses of the Fund and includes the expense reductions generated when the Fund loaned its portfolio securities.

Example

The following Example is intended to help you compare the cost of investing in Service Shares of the Fund with the cost of investing in other mutual funds. The Example assumes that you invest \$10,000 in Service Shares of the Fund for the time periods indicated and then redeem all of your shares at the end of those periods. The Example also assumes that your investment has a 5% return each year and that the Fund's operating expenses remain the same. Although your actual costs may be higher or lower, based on these assumptions your costs would be:

1 Year	3 Years	5 Years	10 Years
\$155	\$480	\$829	\$1.813

Portfolio Turnover

The Fund pays transaction costs, such as commissions, when it buys and sells securities (or "turns over" its portfolio). A higher portfolio turnover rate may indicate higher transaction costs and may result in higher taxes when Fund shares are held in a taxable account. The Fund does not pay transaction costs when buying and selling shares of other mutual funds, however, the underlying funds pay transaction costs when buying and selling securities for their portfolio. These costs, which are not reflected in annual fund operating expenses or in the Example, affect the Fund's performance. During the most recent fiscal year, the Fund's portfolio turnover rate was 0% of the average value of its portfolio. The portfolio turnover rate does not include purchases and sales of securities or other instruments whose maturities or expiration dates at the time of purchase were one year or less. If these were included, the Fund's portfolio turnover rate would be higher.

Principal Investment Strategies of the Fund

Under normal market conditions, the Fund seeks exposure to various asset classes, which may vary significantly over time but is generally expected to include exposure to equity markets, bond markets, interest rates, commodities, and currencies. The sub-advisor uses proprietary quantitative models to identify price trends in equity, fixed income, currency and commodity instruments across time periods of various lengths. The sub-advisor believes that asset prices may show persistent trading behavior due to a number of behavioral biases among market participants as well as certain risk-management policies that will identify assets to purchase in upward-trending markets and identify assets to sell in downward-trending markets.

Although the Fund seeks exposure across a variety of asset classes, it may emphasize one or two of the asset classes or a limited number of exposures within an asset class. There are no geographic limits on the asset class exposures and there is great flexibility in looking for investments around the globe, including in emerging markets. The Fund may have both "short" and "long" exposures within an asset class based upon potential opportunities. A "short" exposure will benefit when the underlying asset class decreases in price. A "long" exposure will benefit when the underlying asset class increases in price.

The Fund expects to pursue its investment strategies by making extensive use of a variety of derivative instruments, including futures contracts, forward currency contracts and swaps. A futures contract is a standard binding agreement to buy or sell a specified quantity of an underlying reference asset, such as a specific security, currency or commodity, at a specified price at a specified later date. A forward currency contract involves an obligation to purchase or sell a specific non-U.S. currency in exchange for another currency, which may be U.S. dollars, at a future date, which may be any fixed number of days from the date of the contract agreed upon by the parties, at a price set at the time of the contract. Generally, swap agreements are contracts between the Fund and another party (the swap counterparty) involving the exchange of payments on specified terms over periods ranging from a few days to multiple years.

The Fund may also invest in exchange-traded funds ("ETFs") or exchange-traded notes ("ETNs") through which the Fund can participate in the performance of one or more asset classes.

In connection with the Fund's managed futures strategy, the Fund's portfolio may be concentrated in the financial services industry, which means the Fund may invest more than 25% of its total assets in securities and other obligations (for example, bank certificates of deposit, repurchase agreements and time deposits) of issuers in such industry. A significant portion of the assets of the Fund may be invested directly or indirectly in money market instruments, which may include, but are not limited to, U.S. Government securities, U.S. government agency securities, short-term fixed income securities, overnight and/or fixed term repurchase agreements, money market mutual fund shares, and cash and cash equivalents with one year or less term to maturity. These cash or cash equivalent holdings serve as collateral for certain of the Fund's derivatives positions.

As a result of the Fund's use of derivatives, the Fund may have highly leveraged exposure to one or more asset classes at times. The Investment Company Act of 1940, as amended (the "1940 Act") and the rules and interpretations thereunder impose certain limitations on the Fund's ability to use leverage; however, the Fund is not subject to any additional limitations on its net long and short exposures. For example, the Fund, on average, could hold instruments that provide three to four times the net return (positive or negative) of an unleveraged investment in the equities, bonds, interest rates, commodities, or currencies underlying such instruments. When taking into account derivative instruments and instruments with a maturity of one year or less at the time of acquisition, the Fund's strategy will result in frequent portfolio trading and high portfolio turnover (typically greater than 300% per year). The Advisor expects the Fund's net asset value over short term periods to be volatile because of the significant use of instruments that have a leveraging effect. Volatility is a statistical measurement of the dispersion of returns of a security or fund or index, as measured by the annualized standard deviation of its returns. Higher volatility generally indicates higher risk. The Fund lends its portfolio securities to seek to generate additional income.

Although the Fund does not intend to invest in physical commodities directly, the Fund expects to obtain investment exposure to commodities and commodity related derivatives by investing in a wholly-owned subsidiary organized under the laws of the Cayman Islands that will make commodity-related investments (the "Subsidiary"). Through the Subsidiary, the Fund may invest in "commodity-linked" or "commodity index-linked" investments such as commodity futures contracts and commodity swap agreements.

Principal Risks of Investing in the Fund

The risks associated with an investment in the Fund can increase during times of significant market volatility. There is the risk that you could lose all or a portion of the money you have invested in the Fund. Each risk summarized below is considered a "principal risk" of investing in the Fund, regardless of the order in which it appears. Different risks may be more significant at different times depending on market conditions or other factors. The following risks could affect the value of your investment in the Fund:

- Alternative Strategies Risk: Certain Underlying Funds that use alternative investment strategies may be subject to risks including, but not limited to, derivatives risk, liquidity risk, credit risk and commodities risk. Certain alternative strategies involve the risk that a counterparty to a transaction will not perform as promised, which could result in losses to the Fund. Furthermore, alternative strategies may employ leverage, involve extensive short positions and/or focus on narrow segments of the market, which may magnify the overall risks and volatility associated with such investments.
- Focus Risk: To the extent the Fund concentrates its investments in securities and other obligations of issuers in the financial services industry, the Fund is particularly vulnerable to events affecting companies in such industry. Examples of risks affecting the financial services industry include changes in governmental regulation, issues relating to the availability and cost of capital, changes in interest rates and/or monetary policy and price competition. In addition, financial services companies are often more highly leveraged than other companies, making them inherently riskier.
- Commodities Risk: The Fund's investment in commodity-linked investments and other commodity/natural resource-related securities may subject the Fund to greater volatility than investments in traditional securities. Commodity-linked investments may have a substantial risk of loss with respect to both principal and interest, and their returns may deviate significantly from the return of the underlying commodity, instruments, or measures. The ability of the Fund to invest in commodity-linked investments without exposing the Fund to Fund-level tax is limited under the Internal Revenue Code of 1986, as amended.
- Debt/Fixed Income Securities Risk: An increase in interest rates typically causes a fall in the value of the debt securities in which the Fund may invest. Conversely, very low or negative interest rates may heighten the Fund's susceptibility to interest rate risk and diminish yield and performance. The value of your investment in the Fund may change in response to changes in the credit ratings of the debt securities in the Fund's portfolio. Interest rates in the United States have been rising from at, or near, historic lows, which

may increase the Fund's exposure to risks associated with rising interest rates. Moreover, rising interest rates or lack of market participants may lead to decreased liquidity in the bond and loan markets, making it more difficult for the Fund to sell its holdings at a time when the Fund's manager might wish to sell. Lower rated securities ("junk bonds") are generally subject to greater risk of loss of your money than higher rated securities. Issuers may (increase) decrease prepayments of principal when interest rates (fall) increase, affecting the maturity of the debt security and causing the value of the security to decline. To the extent the Fund or an Underlying Fund invests in derivatives tied to fixed income markets, the Fund or Underlying Fund may be more substantially exposed to these risks than a fund that does not invest in derivatives.

- Convertible Securities Risk: The value of convertible securities tends to decline as interest rates rise and, because of the conversion feature, tends to vary with fluctuations in the market value of the underlying securities.
- *Credit Risk:* Individual issues of fixed income securities may be subject to the credit risk of the issuer. The issuer of a fixed income security may experience financial problems, causing it to be unable to meet its payment obligations.
- Derivatives Risk: A derivative is an instrument with a value based on the performance of an underlying currency, security, index or other reference asset. The use of derivatives involves risks different from, or greater than, the risks associated with investing in more traditional investments. Derivatives involve costs, may create leverage, and may be illiquid, volatile, and difficult to value. The Fund may not be able to close out or sell a derivative position at a particular time or at an anticipated price. The use of derivatives could also result in a loss if the counterparty to the transaction does not perform as promised, including because of such counterparty's bankruptcy or insolvency. The investment results achieved by the use of derivatives by the Fund may not match or fully offset changes in the value of the underlying currency, security, index or other reference asset that it was attempting to hedge or the investment opportunity the Fund was attempting to pursue.
- Leverage Risk: The Fund's use of derivatives such as futures contracts, forward contracts and swaps has the economic effect of creating financial leverage. Financial leverage magnifies exposure to the swings in prices of an asset class underlying a derivatives instrument and results in increased volatility, which means the Fund will have the potential for greater gains, as well as the potential for greater losses, than if the Fund had not invested in derivatives at all.
- *Emerging Markets Risk:* In addition to the risks generally associated with investing in foreign securities described below, countries with emerging markets may also have relatively unstable governments, fewer shareholder protections, and more limited economies and securities markets.
- Equity Risk: Common stocks are susceptible to general stock market fluctuations and to volatile increases and decreases in value. The stock market may experience declines or stocks in the Fund's portfolio may not increase their earnings at the rate anticipated. The Fund's NAV and investment return will fluctuate based upon changes in the value of its portfolio securities.
- Exchange-Traded Funds Risk: An ETF may represent a portfolio of securities, or may use derivatives in pursuit of its stated objective. The risks of owning an ETF generally reflect the risks of owning the underlying securities held by the ETF, although a lack of liquidity in an ETF could result in it being more volatile. In addition, ETF shares may trade at a premium or discount relative to their net asset value. ETFs have management fees and other expenses which the Fund will indirectly bear.
- Foreign Exchange Trading Risk: The trading of foreign currencies directly generates risks separate from those faced from the risks of inactive or indirect exposures to non-dollar denominated instruments, insofar as the Fund may experience a loss from the buying and selling of currencies without any related exposure to non-dollar-denominated assets.
- Foreign Securities Risk: The risks of investing in foreign securities (including ADRs and GDRs) can increase the potential for losses in the Fund and may include currency fluctuations, political and economic instability, less government regulation, less publicly available information, limited trading markets, differences in financial reporting standards, fewer protections for passive investors and less stringent regulation of securities markets.
- *Interest Rate Risk:* The market value of fixed income securities will fluctuate with changes in interest rates. For example, when interest rates rise, the market value of fixed income securities declines. If the market value of the Fund's investments decreases, investors in the Fund may lose money.
- *U.S. Government Agency Obligations Risk:* Government agency obligations have different levels of credit support and, therefore, different degrees of credit risk. Some securities issued by agencies and instrumentalities of the U.S. Government are supported by the full faith and credit of the United States, but others are neither insured nor guaranteed by the U.S. Government. The U.S. Department of the Treasury has the authority to provide financial support to these debt obligations, but no assurance can be given that the U.S. Government will do so.
- Variable Rate Securities Risk: Changes in interest rates on variable rate securities may lag behind changes in market rates, causing the value of such securities to decline during periods of rising interest rates until their interest rates reset to market rates. During periods of declining interest rates, interest rates on variable rate securities generally reset downward, and their market value is unlikely to rise to the same extent as the value of comparable fixed rate securities.
- Liquidity Risk: Liquidity risk is the risk that certain investments may be difficult or impossible to buy or sell at the time and price that a Fund would like to buy or sell the security.

- Management Risk: An investment or allocation strategy used by the Advisor or the sub-advisor may fail to produce the intended results.
- *Market Risk:* The value of the Fund's investments and the net asset values of the shares of the Fund will fluctuate in response to various market and economic factors related to the equity, fixed income and currency markets as well as the financial condition and prospects of companies in which the Fund invests.
- Short Position Risk: The Fund may engage in short position derivative activities. Short position derivatives are speculative and more risky than "long" positions (purchases) because the cost of the replacement security or derivative is unknown. You should be aware that any strategy that includes selling securities short could suffer significant losses. Shorting will also result in higher transaction costs (such as interest and dividends), which reduce the Fund's return, and may result in higher taxes.
- Securities Lending Risk: When the Fund lends its portfolio securities, the Fund is subject to the risk that the borrower may fail to return the securities in a timely manner or at all, resulting in a loss to the Fund and/or a delay in recovering the loaned securities. The Fund could also lose money in connection with securities lending transactions if it does not recover the loaned securities and/or the value of the collateral falls, including the value of investments made with cash collateral. Securities lending also may have certain adverse tax consequences. The Fund is not obligated to engage in securities lending, and may discontinue its securities lending activities at any time.
- Valuation Risk: The Fund is subject to the risk that it has valued certain securities at a higher price than the price at which they can be sold. The risk may be especially pronounced for investments, such as derivatives, that may be classified as illiquid or may become classified as illiquid.
- Wholly-Owned Subsidiary Risk: The Subsidiary will not be subject to all of the investor protections of the 1940 Act. Changes in the laws of the United States and/or the Cayman Islands could affect the ability of the Fund and/or Subsidiary to operate as described herein and could negatively affect the Fund and its shareholders. By investing in the Fund, you indirectly bear the expenses of the Subsidiary. Gains or losses from trading in commodity-linked derivatives, such as those held by the Subsidiary, may be taxed, in part, as long term capital gains or losses and, in part, as short term capital gains or losses. However, because the Subsidiary is a controlled foreign corporation, any income received from its investments will be passed through to the Fund as ordinary income and taxed to Fund shareholders as such.
- Tax Risk Investment in Commodities: The tax treatment of commodity-linked derivative instruments may be adversely affected by changes in legislation, regulations or other legally binding authority. If, as a result of any such adverse action, the income of the Fund from certain commodity-linked derivatives or the Subsidiary was treated as non-qualifying income for purposes of the Fund's qualification as a regulated investment company, the Fund might fail to qualify as such and be subject to federal income tax at the Fund level.

Performance

The bar chart and table that follow illustrate annual returns for the Service Shares of the Fund for the periods ended December 31. This information is intended to give you some indication of the risks of investing in the Fund by showing changes in the Fund's performance from year to year and how the Fund's average annual returns over time compare with those of a broad measure of market performance. The Fund's past performance (before and after taxes) is not necessarily an indication of how the Fund will perform in the future.

GUIDEPATH® MANAGED FUTURES STRATEGY FUND – SERVICE SHARES

Calendar Year Returns as of 12/31



The year-to-date performance of the Fund's Service Shares as of June 30, 2023 was -4.49%.

During the period shown on the bar chart, the Fund's best and worst quarters are shown below:

Best Quarter: Quarter ended March 31, 2022 18.18% Worst Quarter: Quarter ended December 31, 2022 -7.90%

Average Annual Total Returns for Periods Ended December 31, 2022

	One Year	Five Years	Since Inception (January 19, 2016)
Managed Futures Strategy Fund – Service Shares			
Return Before Taxes	36.33%	8.55%	4.68%
Return After Taxes on Distributions	26.30%	5.79%	2.69%
Return After Taxes on Distributions and Sale of Fund Shares	22.92%	5.71%	2.94%
FTSE 3-Month Treasury Bill Index			
(reflects no deduction for fees, expenses or taxes)	1.50%	1.25%	1.05%
SG Trend Index			
(reflects no deduction for fees, expenses or taxes)	27.35%	8.19%	4.39%

After-tax returns are calculated using the historical highest individual federal marginal income tax rates, and do not reflect the impact of state and local taxes. Actual after-tax returns depend on your tax situation and may differ from those shown. In addition, the after-tax returns shown are not relevant to investors who hold their Fund shares through tax-advantaged arrangements such as 401(k) plans and individual retirement accounts because such accounts are only subject to taxes upon withdrawal. In certain cases, the figure representing "Return After Taxes on Distributions and Sale of Fund Shares" may be higher than the other return figures for the same period. A higher after-tax return results when a capital loss occurs upon redemption and provides an assumed tax deduction that benefits the investor.

Investment Advisor and Sub-Advisor

AssetMark, Inc. ("AssetMark" or the "Advisor") is the investment advisor for the Fund. AlphaSimplex Group, LLC ("AlphaSimplex") is the sub-advisor for the Fund.

Portfolio Managers: The Fund's investment decisions are made by the following portfolio managers:

Portfolio Manager	Position with AlphaSimplex	to the Fund
Robert S. Rickard	Portfolio Manager	Since Inception
Alexander D. Healy, Ph.D.	Chief Investment Officer, Portfolio Manager	Since Inception
John C. Perry, Ph.D.	Senior Research Scientist, Portfolio Manager	Since 2017
Philippe P. Lüdi, Ph.D., CFA	Senior Research Scientist, Portfolio Manager	Since Inception
Kathryn M. Kaminski, Ph.D., CAIA	Chief Research Strategist, Portfolio Manager	Since 2018

Purchase and Sale of Fund Shares: Financial institutions and intermediaries on behalf of their clients may purchase or sell shares through U.S. Bancorp Fund Services, LLC, doing business as U.S. Bank Global Fund Services, the Fund's transfer agent (or its authorized agent). Institutions and intermediaries that use certain proprietary systems of the Advisor may place orders to buy or sell electronically through those systems. Transactions will only occur on days the New York Stock Exchange is open. The Fund has no investment minimums, however, the financial institutions and intermediaries that sell the Fund's shares may have established minimum values for the accounts that they handle.

Tax Information: The Fund's distributions are taxable, and generally will be taxed as ordinary income, capital gains, or some combination of both, unless you are investing through a tax-advantaged arrangement, such as a 401(k) plan or an individual retirement account. Withdrawals from such tax-advantaged arrangements may be subject to tax.

Payments to Broker-Dealers and Other Financial Intermediaries: If you purchase Fund shares through a broker-dealer or other financial intermediary (such as a bank), AssetMark and/or its related companies may pay the intermediary for the sale of Fund shares and related services. These payments may create a conflict of interest by influencing the broker-dealer or other intermediary and your salesperson to recommend the Fund over another investment. Ask your salesperson or visit your financial intermediary's website for more information.

GUIDEPATH® CONSERVATIVE INCOME FUND

Investment Objective

GuidePath® Conservative Income Fund (the "Fund") seeks to generate current income. As a secondary objective, the Fund seeks capital preservation.

Fees and Expenses of the Fund

The following table describes the fees and expenses that you may pay if you buy, hold, and sell shares of the Fund. You may pay other fees, such as brokerage commissions and other fees to financial intermediaries, which are not reflected in the table and example below:

Shareholder Fees (fees paid directly from your investment)	None
Annual Fund Operating Expenses	
(expenses that you pay each year as a percentage of the value of your investment)	
Management Fees	0.35%
Distribution and/or Service (12b-1) Fees	None
Other Expenses	0.60%
Administrative Service Fees	0.25%
All Other Expenses	0.35%
Acquired Fund Fees and Expenses ⁽¹⁾	0.08%
Total Annual Fund Operating Expenses ⁽²⁾	1.03%
Fee Waiver and/or Expense Assumption ⁽³⁾	-0.19%
Total Annual Fund Operating Expenses	
(After Fee Waiver and/or Expense Assumption)(2)(3)	0.84%

- (1) "Acquired Fund Fees and Expenses" ("AFFE") are indirect fees and expenses that the Fund incurs from investing in the shares of other investment companies, including money market funds and other mutual funds, closed end funds, business development companies or certain exchange-traded funds.
- (2) Note that the amount of Total Annual Fund Operating Expenses shown in the above table will differ from the Ratio of Expenses to Average Net Assets included in the "Financial Highlights" section of the Prospectus which reflects the operating expenses of the Fund and does not include indirect expenses such as AFFE, but includes the expense reductions generated when the Fund loaned its portfolio securities.
- (3) AssetMark, Inc. ("AssetMark" or the "Advisor") has contractually agreed through July 31, 2024 to waive its advisory fees and/or assume expenses otherwise payable by the Fund to the extent necessary to ensure that Total Annual Fund Operating Expenses (excluding taxes, interest, trading costs, AFFE, expenses paid with securities lending expense offset credits and non-routine expenses) do not exceed 0.64% of average daily net assets. This expense limitation agreement may not be terminated prior to July 31, 2024 unless the Board of Trustees consents to an earlier revision or termination. Under the expense limitation agreement, AssetMark may recoup waived fees and expenses borne for a three-year period under specified conditions. No recoupment will be paid to AssetMark if the Fund's current Total Annual Fund Operating Expenses exceed the expense limitation in effect at the time fees were waived or expenses were reimbursed.

Example

The following Example is intended to help you compare the cost of investing in Shares of the Fund with the cost of investing in other mutual funds. The Example assumes that you invest \$10,000 in Shares of the Fund for the time periods indicated and then redeem all of your shares at the end of those periods. The Example also assumes that your investment has a 5% return each year and that the Fund's operating expenses remain the same. The Example reflects adjustments made to the Fund's operating expenses due to the fee waiver and/or expense assumption by the Advisor for the 1-year number only. Although your actual costs may be higher or lower, based on these assumptions your costs would be:

1 Year	3 Years	5 Years	10 Years
\$86	\$309	\$550	\$1,242

Portfolio Turnover

The Fund pays transaction costs, such as commissions, when it buys and sells securities (or "turns over" its portfolio). A higher portfolio turnover rate may indicate higher transaction costs and may result in higher taxes when Fund shares are held in a taxable account. The Fund does not pay transaction costs when buying and selling shares of other mutual funds, however, the underlying funds pay transaction costs when buying and selling securities for their portfolio. These costs, which are not reflected in annual fund operating expenses or in the Example, affect the Fund's performance. During the most recent fiscal year, the Fund's portfolio turnover rate was 398.32% of the average value of its portfolio.

Principal Investment Strategies of the Fund

The Fund invests primarily in a portfolio of actively and passively managed registered mutual funds and exchange-traded funds ("ETFs"), in addition to direct investments. The funds in which the Fund may invest are referred to herein as the "Underlying Funds." AssetMark, Inc. ("AssetMark" or the "Advisor") believes that investing in Underlying Funds provides the Fund with an efficient means of creating a portfolio that provides investors with indirect exposure to a broad range of investments. By investing in the Fund, you will indirectly bear fees and expenses of the Underlying Funds in addition to the Fund's direct fees and expenses. In order to obtain exposure to certain markets, asset classes or active management styles, the Fund may buy Underlying Funds managed by the Advisor or its affiliates, which, in turn, invest in various securities, including ETFs. The Fund may also invest directly in securities and other exchange-traded products, such as exchange-traded notes ("ETNs").

Under normal circumstances, the Fund will make investments in fixed income securities, including cash equivalents, that primarily have a maturity that is between 0 and 5 years. The asset classes in which the Fund may invest, either directly or indirectly via the Underlying Funds, include, but are not limited to, debt securities of governments, government agencies and supranational entities, debt securities of corporations, preferred stock, bank loans, convertible securities, mortgage- or asset-backed securities, inflation-linked securities and other securitized or collateralized debt obligations and higher-yielding bonds (sometimes referred to as "junk bonds"), including emerging market debt. The Fund may also take positions in various global currencies and may hold positions in instruments that are denominated in currencies other than the U.S. dollar. In pursuit of the Fund's secondary investment objective of capital preservation, the Fund expects under normal circumstances to invest a significant portion of its assets in cash and cash equivalents, including by investing approximately 25% to 50% of the Fund's total assets in money market funds.

In selecting debt securities for the Fund, the Advisor develops an outlook for credit markets, interest rates, currency exchange rates and the economy, analyzes individual credit and prepayment risks, and uses other security selection techniques. The proportion of the Fund's assets committed to investment in securities with particular characteristics (such as quality, sector, interest rate or maturity) varies based on the Advisor's outlook for the U.S. economy and the economies of other countries in the world, the financial markets and other factors.

The Fund may shift its investments from one asset class to another based on the Advisor's analysis of the best opportunities for the Fund's portfolio in a given market. The Fund may invest up to 20% of its total assets in bonds rated below investment grade. The Fund may invest up to 20% of its total assets in securities denominated in foreign currencies and may invest without limit in U.S. dollar-denominated securities of foreign issuers.

The Fund's asset allocation mix may change periodically over time. The Fund does not have a set target asset allocation mix. If the Advisor believes that market conditions are unfavorable or overvalued, it may significantly increase the allocation to more defensive asset classes. Based on these judgments, the Fund's asset allocation mix may significantly change over time in response to opportunities as they are identified. In certain circumstances the Fund may be fully invested in cash equivalents securities for an extended period of time.

The Fund may invest in Underlying Funds that use derivatives for risk management purposes or as part of their investment strategies. An Underlying Fund may use derivatives to earn income and enhance returns, to manage or adjust the risk and duration exposure profile of the Underlying Fund, to replace more traditional direct investments or to obtain exposure to certain markets, interest rates, sectors or individual issuers. The derivatives used by an Underlying Fund may allow the Underlying Fund to obtain net long or net negative (short) exposures to selected interest rates, countries, duration or credit risks. An Underlying Fund may also use derivatives to hedge or gain exposure to currencies.

The Fund lends its portfolio securities to seek to generate additional income.

Principal Risks of Investing in the Fund

The risks associated with an investment in the Fund can increase during times of significant market volatility. There is the risk that you could lose all or a portion of the money you have invested in the Fund. The Fund is subject to a number of risks either directly or indirectly through its investments in Underlying Funds. For purposes of this section, the term "Fund" should be read to mean the Fund and the Underlying Funds. The following risks could affect the value of your investment in the Fund:

- Management Risk: An investment or allocation strategy used by the Advisor may fail to produce the intended results.
- *Market Risk:* The value of the Fund's investments and the net asset values of the shares of the Fund will fluctuate in response to various market and economic factors related to the equity, fixed income and currency markets as well as the financial condition and prospects of companies in which the Fund invests.
- Fund of Funds Risk: The Fund is subject to fund of funds risk, which means that the ability of the Fund to meet its investment objective is directly related to the ability of the Underlying Funds to meet their investment objectives. There can be no assurance that either the Fund or the Underlying Funds will achieve their investment objectives. Additionally, the Fund may invest in other investment companies for which the Advisor or an affiliate serves as investment advisor (i.e., affiliated Underlying Funds). Such investments in the Underlying Funds could create a conflict of interest for the Advisor in managing the Fund's assets. By investing in the Fund, you will indirectly bear fees and expenses of the Underlying Funds in addition to the Fund's direct fees and expenses.

- Money Market Funds Risk. Although money market funds generally seek to preserve the value of an investment at \$1.00 per share, the Fund may lose money by investing in money market funds. A money market fund's sponsor has no legal obligation to provide financial support to the money market fund. The credit quality of a money market fund's holdings can change rapidly in certain markets, and the default of a single holding could have an adverse impact on the money market fund's share price. A money market fund's share price can also be negatively affected during periods of high redemption pressures, illiquid markets and/or significant market volatility.
- Exchange-Traded Funds Risk: An ETF may represent a portfolio of securities, or may use derivatives in pursuit of its stated objective. The risks of owning an ETF generally reflect the risks of owning the underlying securities held by the ETF, although a lack of liquidity in an ETF could result in it being more volatile. In addition, ETF shares may trade at a premium or discount relative to their net asset value. ETFs have management fees and other expenses which the Fund will indirectly bear.
- Exchange-Traded Notes Risk: ETNs are debt securities that are traded on an exchange (e.g., the New York Stock Exchange) whose returns are linked to the performance of a particular market benchmark or strategy. An ETN generally reflects the risks associated with the assets composing the underlying market benchmark or strategy it is designed to track. ETNs also are subject to issuer and fixed-income risks.
- Debt/Fixed Income Securities Risk: An increase in interest rates typically causes a fall in the value of the debt securities in which the Fund may invest. Conversely, very low or negative interest rates may heighten the Fund's susceptibility to interest rate risk and diminish yield and performance. The value of your investment in the Fund may change in response to changes in the credit ratings of the debt securities in the Fund's portfolio. Interest rates in the United States have been rising from at, or near, historic lows, which may increase the Fund's exposure to risks associated with rising interest rates. Moreover, rising interest rates or lack of market participants may lead to decreased liquidity in the bond and loan markets, making it more difficult for the Fund to sell its holdings at a time when the Fund's manager might wish to sell. Lower rated securities ("junk bonds") are generally subject to greater risk of loss of your money than higher rated securities. Issuers may (increase) decrease prepayments of principal when interest rates (fall) increase, affecting the maturity of the debt security and causing the value of the security to decline. To the extent the Fund or an Underlying Fund invests in derivatives tied to fixed income markets, the Fund or Underlying Fund may be more substantially exposed to these risks than a fund that does not invest in derivatives.
- *Interest Rate Risk*: The market value of fixed income securities will fluctuate with changes in interest rates. For example, when interest rates rise, the market value of fixed income securities declines. If the market value of the Fund's investments decreases, investors in the Fund may lose money.
- *Credit Risk:* Individual issues of fixed income securities may be subject to the credit risk of the issuer. This means that the issuer of a fixed income security, or in the case of a municipal security, the underlying municipality, may experience financial problems, causing it to be unable to meet its payment obligations.
- *High-Yield Debt Securities Risk:* High-yield debt securities or "junk bonds" are debt securities rated below investment grade by a nationally recognized statistical rating organizations ("NRSRO"). Junk bonds are subject to greater credit risk than higher-grade securities, have a greater risk of default and are considered speculative. Issuers of junk bonds are more likely to experience financial difficulties that may impair their ability to make principal and interest payments.
- *U.S. Government Agency Obligations Risk:* Government agency obligations have different levels of credit support and, therefore, different degrees of credit risk. Some securities issued by agencies and instrumentalities of the U.S. Government are supported by the full faith and credit of the United States, but others are neither insured nor guaranteed by the U.S. Government. For example, Connecticut Avenue Securities issued by the Federal National Mortgage Association and Structured Agency Credit Risk debt notes issued by the Federal Home Loan Mortgage Association carry no guarantee whatsoever and the risk of default associated with these securities would be borne by the Fund. The U.S. Department of the Treasury has the authority to provide financial support to these debt obligations, but no assurance can be given that the U.S. Government will do so.
- Non-U.S. Government Obligations Risk: For non-U.S. government obligations, there is the risk that payments on a security will not be made when due, or the value of such security will decline, because the security is not issued or guaranteed as to principal or interest by the U.S. government or by agencies or authorities controlled or supervised by and acting as instrumentalities of the U.S. government or supported by the right of the issuer to borrow from the U.S. government.
- Foreign Securities Risk: The risks of investing in foreign securities can increase the potential for losses in the Fund and may include currency fluctuations, political and economic instability, less government regulation, less publicly available information, limited trading markets, differences in financial reporting standards, fewer protections for passive investors and less stringent regulation of securities markets.
- Foreign Exchange Trading Risk: The trading of foreign currencies directly generates risks separate from those faced from the risks of inactive or indirect exposures to non-dollar denominated instruments, insofar as the Fund may experience a loss from the buying and selling of currencies without any related exposure to non-dollar-denominated assets.

- *Emerging Markets Risk:* In addition to the risks generally associated with investing in foreign securities described above, countries with emerging markets may also have relatively unstable governments, fewer shareholder protections, and more limited economies and securities markets. Additionally, trading in the currencies of emerging market countries may face periods of limited liquidity or the political risk of exchange controls or currency repatriation restrictions.
- Collateralized Debt Obligations Risk: Collateralized debt obligations ("CDOs") are subject to the following risks: (i) the possibility that distributions from collateral securities will not be adequate to make interest or other payments; (ii) the quality of the collateral may decline in value or quality or go into default or be downgraded; (iii) a Fund may invest in tranches of a CDO that are subordinate to other classes; and (iv) the risk of disputes with the issuer, difficulty in valuing the security or unexpected investment results.
- *Preferred Stock Risk:* A preferred stock may decline in price, or fail to pay dividends when expected, because the issuer experiences a decline in its financial status. Preferred stocks often behave like debt securities, but have a lower payment priority than the issuer's bonds or other debt securities. Therefore, they may be subject to greater credit risk than those of debt securities. Preferred stocks also may be significantly less liquid than many other securities, such as corporate debt or common stock.
- Convertible Securities Risk: The value of convertible securities may fall when interest rates rise and increase when interest rates fall. The prices of convertible securities with longer maturities tend to be more volatile than those with shorter maturities. Value also tends to change whenever the market value of the underlying common or preferred stock fluctuates. The Fund could lose money if the issuer of a convertible security is unable to meet its financial obligations.
- Mortgage- and Asset-Backed Securities Risk: Payments on mortgage- and asset-backed securities depend upon assets held by the issuer and collections on the underlying mortgages or loans. Issuers of asset-backed securities may have limited ability to enforce the security interest in the underlying assets, and credit enhancements provided to support the securities, if any, may be inadequate to protect investors in the event of default. Mortgage- and asset-backed securities are also subject to prepayment risk, which is the risk that the borrower will prepay some or all of the principal owed to the issuer. If that happens, a Fund may have to replace the security by investing the proceeds in a less attractive security. In certain market conditions, asset-backed securities may experience volatile fluctuations in value and periods of illiquidity.
- Extension Risk: As interest rates rise, repayments of principal on certain debt securities, including, but not limited to, floating rate loans and mortgage-related securities, may occur at a slower rate than expected and the expected maturity of those securities could lengthen as a result. Securities that are subject to extension risk generally have a greater potential for loss when prevailing interest rates rise, which could cause their values to fall sharply. Interest-only and principal-only securities are especially sensitive to interest rate changes, which can affect not only their prices but can also change the income flows and repayment assumptions about those investments.
- Inflation-Linked Securities Risk: Unlike traditional fixed income securities, the principal and interest payments of inflation-linked securities are adjusted periodically based on the inflation rate. The value of the Fund's inflation-linked securities may be vulnerable to changes in expectations of inflation or interest rates and there is no guarantee that the Fund's use of these instruments will be successful.
- Liquidity Risk: Liquidity risk is the risk that certain investments may be difficult or impossible to buy or sell at the time and price that a Fund would like to buy or sell the security.
- *Maturity Risk:* The Fund may invest in fixed income securities with a range of maturities. Generally, the longer a security's maturity, the greater the risk that interest rate fluctuations may adversely affect the value of the security.
- Municipal Securities Risk: The risk of a municipal security depends on the ability of the issuer, or any entity providing a credit enhancement, to continue to meet its obligations for the payment of interest and principal when due.
- Loan Risk: Loans are subject to risk of loss as a result of borrower default, sensitivity to interest rate and economic changes, valuation difficulties and potential decreased liquidity to a greater extent than other types of investments. The value of any collateral securing a loan may decline, be insufficient to meet the borrower's obligations, or be difficult or costly to liquidate. It may take significantly longer than 7 days for investments in loans to settle, which can adversely affect an Underlying Fund's ability to timely honor redemptions.
- Alternative Strategies Risk: Certain Underlying Funds that use alternative investment strategies may be subject to risks including, but not limited to, derivatives risk, liquidity risk, credit risk and commodities risk. Certain alternative strategies involve the risk that a counterparty to a transaction will not perform as promised, which could result in losses to the Fund. Furthermore, alternative strategies may employ leverage, involve extensive short positions and/or focus on narrow segments of the market, which may magnify the overall risks and volatility associated with such investments.
- Derivatives Risk: A derivative is an instrument with a value based on the performance of an underlying currency, security, index or other reference asset. The use of derivatives involves risks different from, or greater than, the risks associated with investing in more traditional investments. Derivatives involve costs, may create leverage, and may be illiquid, volatile, and difficult to value. The Fund may not be able to close out or sell a derivative position at a particular time or at an anticipated price. The use of derivatives could

also result in a loss if the counterparty to the transaction does not perform as promised, including because of such counterparty's bankruptcy or insolvency. The investment results achieved by the use of derivatives by the Fund may not match or fully offset changes in the value of the underlying currency, security, index or other reference asset that it was attempting to hedge or the investment opportunity the Fund was attempting to pursue.

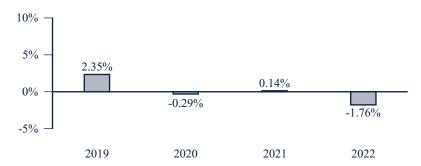
- Portfolio Turnover Risk: Depending on market and other conditions, the Fund may experience a high portfolio turnover, which may
 result in higher brokerage costs and transaction costs (which could reduce investment returns). Distributions of net short-term capital
 gains are taxable as ordinary income when Fund shares are held in a taxable account. A fund with a high portfolio turnover rate (a
 measure of how frequently assets within a fund are bought and sold) is more likely to generate short-term capital gains than a fund
 with a low portfolio turnover rate.
- Securities Lending Risk: When the Fund lends its portfolio securities, the Fund is subject to the risk that the borrower may fail to return the securities in a timely manner or at all, resulting in a loss to the Fund and/or a delay in recovering the loaned securities. The Fund could also lose money in connection with securities lending transactions if it does not recover the loaned securities and/or the value of the collateral falls, including the value of investments made with cash collateral. Securities lending also may have certain adverse tax consequences. The Fund is not obligated to engage in securities lending, and may discontinue its securities lending activities at any time.

Performance

The bar chart and table that follow illustrate annual returns for the Fund for the periods ended December 31. This information is intended to give you some indication of the risks of investing in the Fund by showing how the Fund's average annual returns over time compare with those of a broad measure of market performance. The Fund's past performance (before and after taxes) is not necessarily an indication of how the Fund will perform in the future.

GUIDEPATH® CONSERVATIVE INCOME FUND

Calendar Year Returns as of 12/31



The year-to-date performance of the Fund as of June 30, 2023 was 2.24%.

During the period shown on the bar chart, the Fund's best and worst quarters are shown below:

Best Quarter:	Quarter ended June 30, 2019	0.75%
Worst Quarter:	Ouarter ended March 31, 2022	-1.25%

Average Annual Total Returns for Periods Ended December 31, 2022 Since Inception (April 30, 2018) One Year **Conservative Income Fund** Return Before Taxes 0.27% -1.76% Return After Taxes on Distributions -2.34% -0.20% Return After Taxes on Distributions and Sale of Fund Shares -1.04% 0.01% Bloomberg U.S. Treasury 1-3 Year Bond Index (reflects no deduction for fees, expenses or taxes) -3.82%0.87%

After-tax returns are calculated using the historical highest individual federal marginal income tax rates, and do not reflect the impact of state and local taxes. Actual after-tax returns depend on your tax situation and may differ from those shown. In addition, the after-tax returns shown are not relevant to investors who hold their Fund shares through tax-advantaged arrangements such as 401(k) plans and individual retirement accounts because such accounts are only subject to taxes upon withdrawal. In certain cases, the figure representing "Return After Taxes on Distributions and Sale of Fund Shares" may be higher than the other return figures for the same period. A higher after-tax return results when a capital loss occurs upon redemption and provides an assumed tax deduction that benefits the investor.

Investment Advisor

AssetMark, Inc. ("AssetMark" or the "Advisor") is the investment advisor for the Fund.

Portfolio Managers: The Fund's investment decisions are made by the following portfolio managers:

Portfolio Manager	Title	Length of Service to the Fund
Selwyn Crews	Director, Investment Strategies	Since 2022
Christian Chan	Senior Vice President, Chief Investment Officer	Since 2022

Purchase and Sale of Fund Shares: Financial institutions and intermediaries on behalf of their clients may purchase or sell shares through U.S. Bancorp Fund Services, LLC, doing business as U.S. Bank Global Fund Services, the Fund's transfer agent (or its authorized agent). Institutions and intermediaries that use certain proprietary systems of the Advisor may place orders to buy or sell electronically through those systems. Transactions will only occur on days the New York Stock Exchange is open. The Fund has no investment minimums, however, the financial institutions and intermediaries that sell the Fund's shares may have established minimum values for the accounts that they handle.

Tax Information: The Fund's distributions are taxable, and generally will be taxed as ordinary income, capital gains, or some combination of both, unless you are investing through a tax-advantaged arrangement, such as a 401(k) plan or an individual retirement account. Withdrawals from such tax-advantaged arrangements may be subject to tax.

Payments to Broker-Dealers and Other Financial Intermediaries: If you purchase Fund shares through a broker-dealer or other financial intermediary (such as a bank), AssetMark and/or its related companies may pay the intermediary for the sale of Fund shares and related services. These payments may create a conflict of interest by influencing the broker-dealer or other intermediary and your salesperson to recommend the Fund over another investment. Ask your salesperson or visit your financial intermediary's website for more information.

GUIDEPATH® INCOME FUND

Investment Objective

GuidePath® Income Fund (the "Fund") seeks to generate current income.

Fees and Expenses of the Fund

The following table describes the fees and expenses that you may pay if you buy, hold, and sell shares of the Fund. You may pay other fees, such as brokerage commissions and other fees to financial intermediaries, which are not reflected in the table and example below:

Shareholder Fees (fees paid directly from your investment)	None
Annual Fund Operating Expenses	
(expenses that you pay each year as a percentage of the value of your investment)	
Management Fees	0.45%
Distribution and/or Service (12b-1) Fees	None
Other Expenses	0.40%
Administrative Service Fees	0.25%
All Other Expenses	0.15%
Acquired Fund Fees and Expenses ⁽¹⁾	0.08%
Total Annual Fund Operating Expenses ⁽²⁾	0.93%
Fee Waiver and/or Expense Assumption ⁽³⁾	-0.02%
Total Annual Fund Operating Expenses (After Fee Waiver and/or Expense Assumption)(2)(3)	0.91%

- (1) "Acquired Fund Fees and Expenses" ("AFFE") are indirect fees and expenses that the Fund incurs from investing in the shares of other investment companies, including money market funds and other mutual funds, closed end funds, business development companies or certain exchange-traded funds.
- (2) Note that the amount of Total Annual Fund Operating Expenses shown in the above table will differ from the Ratio of Expenses to Average Net Assets included in the "Financial Highlights" section of the Prospectus which reflects the operating expenses of the Fund and does not include indirect expenses such as AFFE, but includes the expense reductions generated when the Fund loaned its portfolio securities.
- (3) AssetMark, Inc. ("AssetMark" or the "Advisor") has contractually agreed through July 31, 2024 to waive its advisory fees and/or assume expenses otherwise payable by the Fund to the extent necessary to ensure that Total Annual Fund Operating Expenses (excluding taxes, interest, trading costs, AFFE, expenses paid with securities lending expense offset credits and non-routine expenses) do not exceed 0.79% of average daily net assets. This expense limitation agreement may not be terminated prior to July 31, 2024 unless the Board of Trustees consents to an earlier revision or termination. Under the expense limitation agreement, AssetMark may recoup waived fees and expenses borne for a three-year period under specified conditions. No recoupment will be paid to AssetMark if the Fund's current Total Annual Fund Operating Expenses exceed the expense limitation in effect at the time fees were waived or expenses were reimbursed.

Example

The following Example is intended to help you compare the cost of investing in Shares of the Fund with the cost of investing in other mutual funds. The Example assumes that you invest \$10,000 in Shares of the Fund for the time periods indicated and then redeem all of your shares at the end of those periods. The Example also assumes that your investment has a 5% return each year and that the Fund's operating expenses remain the same. The Example reflects adjustments made to the Fund's operating expenses due to the fee waiver and/or expense assumption by the Advisor for the 1-year number only. Although your actual costs may be higher or lower, based on these assumptions your costs would be:

1 Year	3 Years	5 Years	10 Years
\$93	\$294	\$513	\$1,141

Portfolio Turnover

The Fund pays transaction costs, such as commissions, when it buys and sells securities (or "turns over" its portfolio). A higher portfolio turnover rate may indicate higher transaction costs and may result in higher taxes when Fund shares are held in a taxable account. The Fund does not pay transaction costs when buying and selling shares of other mutual funds, however, the underlying funds pay transaction costs when buying and selling securities for their portfolio. These costs, which are not reflected in annual fund operating expenses or in the Example, affect the Fund's performance. During the most recent fiscal year, the Fund's portfolio turnover rate was 300.76% of the average value of its portfolio.

Principal Investment Strategies of the Fund

The Fund invests primarily in a portfolio of actively and passively managed registered mutual funds, exchange-traded funds ("ETFs") and closed-end funds, in addition to direct investments in securities and certain derivatives. The funds in which the Fund may invest are

referred to herein as the "Underlying Funds." AssetMark, Inc. ("AssetMark" or the "Advisor") believes that investing in Underlying Funds provides the Fund with an efficient means of creating a portfolio that provides investors with indirect exposure to a broad range of investments. By investing in the Fund, you will indirectly bear fees and expenses of the Underlying Funds in addition to the Fund's direct fees and expenses. In order to obtain exposure to certain markets, asset classes or active management styles, the Fund may buy Underlying Funds managed by the Advisor or its affiliates, which, in turn, invest in various securities, including ETFs. The Fund may also invest directly in securities and other exchange-traded products, such as exchange-traded notes ("ETNs").

The Advisor's asset allocation decisions will be based on different factors and analytical approaches, derived from volatility-managed and income-focused asset allocation approaches. These approaches typically utilize fundamental and quantitative analyses of global market and economic conditions and assumptions regarding risks and returns. The Advisor seeks to create a portfolio that is optimized to seek high total return and income, managed to contain the potential magnitude of drawdowns in high volatility markets. The Fund may invest up to 20% of its total assets in securities denominated in foreign currencies and may invest without limit in U.S. dollar-denominated securities of foreign issuers.

In pursuing the Fund's objective, the Fund invests, either directly or indirectly via the Underlying Funds, in various types of domestic and international fixed income securities, domestic and international equity securities (including American Depositary Receipts ("ADRs") and Global Depositary Receipts ("GDRs")) and cash equivalent money market securities. The Fund invests in fixed income securities that primarily have a maturity that is between 1 and 10 years and are rated BBB- or higher, or are unrated and deemed to be of comparable quality by the Advisor; provided, however, that the Fund may invest up to 50% of its total assets in bonds rated below investment grade. Under normal circumstances, the Fund's portfolio will have an average duration of 2 to 5 years. In some instances, the Fund's average duration may exceed this range but is not expected to exceed that of the Bloomberg US Aggregate Bond Index. Duration is a measurement of price sensitivity to interest rate changes.

The asset classes in which the Fund may invest, either directly or indirectly via the Underlying Funds, include, but are not limited to, debt securities of governments, government agencies and supranational entities, debt securities of corporations, bank loans, convertible securities, mortgage- or asset-backed securities, inflation-linked securities and other securitized or collateralized debt obligations, higher-yielding bonds (sometimes referred to as "junk bonds"), including emerging market debt, preferred stock, dividend-paying securities of small- and large-capitalization companies, business development companies ("BDCs"), publicly traded real estate investment trusts ("REITs"), non-traded unregistered REITs, ETFs, and pooled investment funds including private investment funds that are not registered under the 1940 Act ("private funds") that provide exposure to pools of whole loans, including those sourced through peer-to-peer or marketplace lending platforms. The Fund may also take positions in various global currencies and may hold positions in instruments that are denominated in currencies other than the U.S. dollar. Under normal circumstances, the Fund will make investments in fixed income securities that primarily have a maturity that is between 1 and 10 years.

In selecting debt securities for the Fund, the Advisor develops an outlook for credit markets, interest rates, currency exchange rates and the economy, analyzes individual credit and prepayment risks, and uses other security selection techniques. The proportion of the Fund's assets committed to investment in securities with particular characteristics (such as quality, sector, interest rate or maturity) varies based on the Advisor's outlook for the U.S. economy and the economies of other countries in the world, the financial markets and other factors.

The Fund may allocate assets to ETFs that provide exposure to various fixed income and equity securities and sectors. Using this type of strategy, the Fund seeks to tactically avoid risk by reducing exposure to unattractive sectors at the appropriate times, while also increasing exposure to attractive sectors on a timely basis. The ETFs in which the Fund may invest include those that invest primarily in senior bank loans (also referred to as leveraged loans). The Fund may also invest in inverse, leveraged, and inverse-leveraged ETFs and ETNs. Inverse ETFs and ETNs are designed to correlate inversely with the performance of an index. Leveraged and inverse-leveraged ETFs and ETNs seek investment results that correspond to two or more times the performance of an index or inverse of the performance of an index, respectively.

The Fund may engage in a strategy of purchasing and selling (writing) call and put options on indexes or ETFs (hereafter referred to as "call options" and "put options"). The writer of a call option receives cash (the "premium") from the purchaser. In return, the purchaser of a call option has the right to any appreciation in the value of the underlying index or ETF over a fixed price (the "exercise price") on a certain date in the future (the "expiration date"). If the purchaser does not exercise the option, the writer of the option retains the premium. If the purchaser exercises the option, the writer of the option pays the purchaser the difference between the value of the underlying index or ETF and the exercise price of the option.

The value of a call option generally increases as the prices of the stocks constituting the underlying index or ETF increase, and decreases as those stocks decrease in price. Conversely, the value of a put option generally increases as the prices of the stocks constituting the underlying index or ETF decrease, and decreases as those stocks increase in price. The premium, the exercise price and the value of the underlying index or ETF will determine the gain or loss realized by the Fund on a written or purchased option. When the Fund has written an option, it generally can repurchase the option prior to the expiration date, ending its obligation. In such case, the difference between the cost of repurchasing the option and the premium received will determine the gain or loss realized by the Fund. While writing call options may reduce the Fund's volatility and provide a source of steady cash flow, it may also reduce the Fund's ability to profit from increases in the value of the underlying index or ETF.

Using the proceeds from its written call options, the Fund may buy put options in an attempt to hedge against a significant market decline in the underlying index or ETF that may occur over a short period of time. In addition, the Fund may write call options or put options on the underlying indexes of the ETFs in which the Fund is invested.

The Fund may invest in Underlying Funds that use derivatives for risk management purposes or as part of their investment strategies. An Underlying Fund may use derivatives to earn income and enhance returns, to manage or adjust the risk and duration exposure profile of the Underlying Fund, to replace more traditional direct investments or to obtain exposure to certain markets, interest rates, sectors or individual issuers. The derivatives used by an Underlying Fund may allow the Underlying Fund to obtain net long or net negative (short) exposures to selected interest rates, countries, duration or credit risks. An Underlying Fund may also use derivatives to hedge or gain exposure to currencies. The Fund may also invest directly in futures contracts. It is anticipated that the Fund may have net economic leverage of up to 30% of the Fund's total assets through its investments in closed-end funds, leveraged ETFs and ETNs, and certain derivatives, such as options and futures contracts.

The Fund's asset allocation mix among equity, fixed income and cash equivalent money market securities is intended to change frequently over time. The Fund does not have a set target asset allocation mix among equities, fixed income securities and cash equivalent investments. If the Advisor believes that the stock market conditions are unfavorable or overvalued, it may significantly increase the allocation to more defensive asset classes such as fixed income or cash equivalent securities. The Advisor also has broad latitude to allocate assets to equity securities in pursuit of perceived opportunities for additional return. Based on these judgments, the Fund's asset allocation mix may significantly change over time in response to opportunities as they are identified. In certain circumstances the Fund may be fully invested in cash equivalent securities for an extended period of time.

The Fund lends its portfolio securities to seek to generate additional income.

Principal Risks of Investing in the Fund

The risks associated with an investment in the Fund can increase during times of significant market volatility. There is the risk that you could lose all or a portion of the money you have invested in the Fund. The Fund is subject to a number of risks either directly or indirectly through its investments in Underlying Funds. For purposes of this section, the term "Fund" should be read to mean the Fund and the Underlying Funds. The following risks could affect the value of your investment in the Fund:

- Fund of Funds Risk: The Fund is subject to fund of funds risk, which means that the ability of the Fund to meet its investment objective is directly related to the ability of the Underlying Funds to meet their investment objectives. There can be no assurance that either the Fund or the Underlying Funds will achieve their investment objectives. Additionally, each Fund may invest in other investment companies for which the Advisor or an affiliate serves as investment advisor (i.e., affiliated Underlying Funds). Such investments in the Underlying Funds could create a conflict of interest for the Advisor in managing the Fund's assets. By investing in the Fund, you will indirectly bear fees and expenses of the Underlying Funds in addition to the Fund's direct fees and expenses.
- · Management Risk: An investment or allocation strategy used by the Advisor may fail to produce the intended results.
- *Market Risk:* The value of the Fund's investments and the net asset values of the shares of the Fund will fluctuate in response to various market and economic factors related to the equity, fixed income and currency markets as well as the financial condition and prospects of companies in which the Fund invests.
- *Value Investment Risk*: The Fund's investments in value-oriented securities may be out of favor and potentially undervalued in the marketplace due to adverse business, industry or other developments. The Fund's investments in value-oriented securities may not reach what the Fund's Advisor believes are their full value.
- Closed-End Fund Risk: Closed-end funds involve investment risks different from those associated with other investment companies. The shares of closed-end funds frequently trade at a premium or discount relative to their net asset value, and many closed-end funds use leverage, or borrowed money, to try to increase returns. In addition, distributions by a closed-end fund may include a return of capital, which would reduce the fund's net asset value and its earnings capacity. Finally, closed-end funds are allowed to invest in a greater amount of illiquid investments than open-end mutual funds.
- Business Development Company Risk: BDCs are closed-end investment companies that have elected to register as BDCs. Shareholders bear both their proportionate share of the Fund's expenses and similar expenses of the BDC when the fund invests in shares of the BDC. BDCs primarily invest in privately-held and small- to medium- capitalization public companies, and are generally considered to be non-rated or below investment grade. The fair values of these investments often are not readily determinable. This could cause the Fund's investments in a BDC to be inaccurately valued, including overvalued. BDC revenues, income (or losses) and valuations can, and often do, fluctuate suddenly and dramatically, and they face considerable risk of loss. In addition, BDCs often borrow funds to make investments and, as a result, are exposed to the risks of leverage. Leverage magnifies the potential loss on amounts invested and therefore increases the risks associated with an investment in a BDC's securities.
- Exchange-Traded Funds Risk: An ETF may represent a portfolio of securities, or may use derivatives in pursuit of its stated objective. The risks of owning an ETF generally reflect the risks of owning the underlying securities held by the ETF, although a lack of liquidity in an ETF could result in it being more volatile. In addition, ETF shares may trade at a premium or discount relative to their net asset value. ETFs have management fees and other expenses which the Fund will indirectly bear.

- Exchange-Traded Notes Risk: ETNs are debt securities that are traded on an exchange (e.g., the New York Stock Exchange) whose returns are linked to the performance of a particular market benchmark or strategy. An ETN generally reflects the risks associated with the assets composing the underlying market benchmark or strategy it is designed to track. ETNs also are subject to issuer and fixed-income risks.
- Leveraged and Inverse ETF/ETN Risk: Inverse ETFs/ETNs generally use derivatives and short sales that, in combination, are designed to produce returns that move in the opposite direction of the indices they track. To the extent the Fund invests in ETFs/ETNs that seek to provide investment results that are the inverse of the performance of an underlying index, the Fund will indirectly be subject to the risk that the performance of such ETF/ETN will fall as the performance of that ETF or ETN's benchmark rises, a result that is the opposite from traditional mutual funds. The Fund's use of leveraged and inverse-leveraged ETFs and ETNs has the economic effect of creating financial leverage. Financial leverage magnifies exposure to the swings in prices of an asset class and results in increased volatility, which means the Fund will have the potential for greater gains, as well as the potential for greater losses, than if the Fund had not invested in these instruments at all.
- *Private Funds Risk:* The Fund's investment in private funds will require it to bear a pro rata share of the vehicles' expenses, including management and performance fees. The fees the Fund pays to invest in a private fund may be higher than if the manager of the private fund managed the Fund's assets directly. Furthermore, private funds, like the other Underlying Funds in which the Fund may invest, are subject to specific risks, depending on the nature of the vehicle, and also may employ leverage such that their returns are more than one times that of their benchmark which could amplify losses suffered by the Fund when compared to unleveraged investments. Shareholders of the private funds are not entitled to the protections of the 1940 Act. The majority of private funds permit redemptions only quarterly (although others are more frequent) and these withdrawal limitations restrict the Advisor's ability to terminate investments in private funds. Additionally, because private funds are not publicly traded, the Fund's investments in them may be more difficult to value than the Fund's investments in publicly traded securities.
- Foreign Securities Risk: The risks of investing in foreign securities (including ADRs and GDRs) can increase the potential for losses in the Fund and may include currency fluctuations, political and economic instability, less government regulation, less publicly available information, limited trading markets, differences in financial reporting standards, fewer protections for passive investors and less stringent regulation of securities markets.
- Foreign Exchange Trading Risk: The trading of foreign currencies directly generates risks separate from those faced from the risks of inactive or indirect exposures to non-dollar denominated instruments, insofar as the Fund may experience a loss from the buying and selling of currencies without any related exposure to non-dollar-denominated assets.
- *Emerging Markets Risk*: In addition to the risks generally associated with investing in foreign securities described above, countries with emerging markets may also have relatively unstable governments, fewer shareholder protections, and more limited economies and securities markets. Additionally, trading in the currencies of emerging market countries may face periods of limited liquidity or the political risk of exchange controls or currency repatriation restrictions.
- Debt/Fixed Income Securities Risk: An increase in interest rates typically causes a fall in the value of the debt securities in which the Fund may invest. Conversely, very low or negative interest rates may heighten the Fund's susceptibility to interest rate risk and diminish yield and performance. The value of your investment in the Fund may change in response to changes in the credit ratings of the debt securities in the Fund's portfolio. Interest rates in the United States have been rising from at, or near, historic lows, which may increase the Fund's exposure to risks associated with rising interest rates. Moreover, rising interest rates or lack of market participants may lead to decreased liquidity in the bond and loan markets, making it more difficult for the Fund to sell its holdings at a time when the Fund's manager might wish to sell. Lower rated securities ("junk bonds") are generally subject to greater risk of loss of your money than higher rated securities. Issuers may (increase) decrease prepayments of principal when interest rates (fall) increase, affecting the maturity of the debt security and causing the value of the security to decline. To the extent the Fund or an Underlying Fund invests in derivatives tied to fixed income markets, the Fund or Underlying Fund may be more substantially exposed to these risks than a fund that does not invest in derivatives.
- *Interest Rate Risk:* The market value of fixed income securities will fluctuate with changes in interest rates. For example, when interest rates rise, the market value of fixed income securities declines. If the market value of the Fund's investments decreases, investors in the Fund may lose money.
- *Credit Risk:* Individual issues of fixed income securities may be subject to the credit risk of the issuer. This means that the issuer of a fixed income security, or in the case of a municipal security, the underlying municipality, may experience financial problems, causing it to be unable to meet its payment obligations.
- *High-Yield Debt Securities Risk:* High-yield debt securities or "junk bonds" are debt securities rated below investment grade by a nationally recognized statistical rating organizations ("NRSRO"). Junk bonds are subject to greater credit risk than higher-grade securities, have a greater risk of default and are considered speculative. Issuers of junk bonds are more likely to experience financial difficulties that may impair their ability to make principal and interest payments.
- Collateralized Debt Obligations Risk: Collateralized debt obligations ("CDOs") are subject to the following risks: (i) the possibility that distributions from collateral securities will not be adequate to make interest or other payments; (ii) the quality of the collateral

may decline in value or quality or go into default or be downgraded; (iii) a Fund may invest in tranches of a CDO that are subordinate to other classes; and (iv) the risk of disputes with the issuer, difficulty in valuing the security or unexpected investment results.

- Preferred Stock Risk: A preferred stock may decline in price, or fail to pay dividends when expected, because the issuer experiences
 a decline in its financial status. Preferred stocks often behave like debt securities, but have a lower payment priority than the issuer's
 bonds or other debt securities. Therefore, they may be subject to greater credit risk than those of debt securities. Preferred stocks also
 may be significantly less liquid than many other securities, such as corporate debt or common stock.
- Convertible Securities Risk: The value of convertible securities may fall when interest rates rise and increase when interest rates fall. The prices of convertible securities with longer maturities tend to be more volatile than those with shorter maturities. Value also tends to change whenever the market value of the underlying common or preferred stock fluctuates. The Fund could lose money if the issuer of a convertible security is unable to meet its financial obligations.
- Mortgage- and Asset-Backed Securities Risk: Payments on mortgage- and asset-backed securities depend upon assets held by the issuer and collections on the underlying mortgages or loans. Issuers of asset-backed securities may have limited ability to enforce the security interest in the underlying assets, and credit enhancements provided to support the securities, if any, may be inadequate to protect investors in the event of default. Mortgage- and asset-backed securities are also subject to prepayment risk, which is the risk that the borrower will prepay some or all of the principal owed to the issuer. If that happens, a Fund may have to replace the security by investing the proceeds in a less attractive security. In certain market conditions, asset-backed securities may experience volatile fluctuations in value and periods of illiquidity.
- Extension Risk: As interest rates rise, repayments of principal on certain debt securities, including, but not limited to, floating rate loans and mortgage-related securities, may occur at a slower rate than expected and the expected maturity of those securities could lengthen as a result. Securities that are subject to extension risk generally have a greater potential for loss when prevailing interest rates rise, which could cause their values to fall sharply. Interest-only and principal-only securities are especially sensitive to interest rate changes, which can affect not only their prices but can also change the income flows and repayment assumptions about those investments.
- Inflation-Linked Securities Risk: Unlike traditional fixed income securities, the principal and interest payments of inflation-linked securities are adjusted periodically based on the inflation rate. The value of the Fund's inflation-linked securities may be vulnerable to changes in expectations of inflation or interest rates and there is no guarantee that the Fund's use of these instruments will be successful.
- Equity Risk. Common stocks are susceptible to general stock market fluctuations and to volatile increases and decreases in value. The stock market may experience declines or stocks in the Fund's portfolio may not increase their earnings at the rate anticipated. The Fund's NAV and investment return will fluctuate based upon changes in the value of its portfolio securities.
- Alternative Strategies Risk: Certain Underlying Funds that use alternative investment strategies may be subject to risks including, but not limited to, derivatives risk, liquidity risk, credit risk and commodities risk. Certain alternative strategies involve the risk that a counterparty to a transaction will not perform as promised, which could result in losses to the Fund. Furthermore, alternative strategies may employ leverage, involve extensive short positions and/or focus on narrow segments of the market, which may magnify the overall risks and volatility associated with such investments.
- Derivatives Risk: A derivative is an instrument with a value based on the performance of an underlying currency, security, index or other reference asset. The use of derivatives involves risks different from, or greater than, the risks associated with investing in more traditional investments. Derivatives involve costs, may create leverage, and may be illiquid, volatile, and difficult to value. The Fund may not be able to close out or sell a derivative position at a particular time or at an anticipated price. The use of derivatives could also result in a loss if the counterparty to the transaction does not perform as promised, including because of such counterparty's bankruptcy or insolvency. The investment results achieved by the use of derivatives by the Fund may not match or fully offset changes in the value of the underlying currency, security, index or other reference asset that it was attempting to hedge or the investment opportunity the Fund was attempting to pursue.
- Options Risk: The value of the Fund's options positions will fluctuate in response to changes in the value of the underlying securities. Writing call options limits the opportunity to profit from an increase in the market value of stocks in exchange for up-front cash at the time of selling the call option. In addition, the Fund continues to bear the risk of declines in the underlying securities on which the option is written. When purchasing put options, the Fund risks losing all or part of the cash paid for purchasing the option. As the writer of a put option, the Fund has a risk of loss should the underlying securities decline in value. If the value of the underlying securities declines below the exercise price of the put option and the put option is exercised, the Fund, as the writer of the put option, will be required to buy the underlying securities at the exercise price, and the Fund will incur a loss to the extent that the current market value of the underlying securities is less than the exercise price of the put option. However, the loss will be offset in part by the premium received from the buyer of the put option. Unusual market conditions or the lack of a ready market for any particular option at a specific time may reduce the effectiveness of the Fund's option strategies, and for these and other reasons the Fund's option strategies may not reduce the Fund's volatility to the extent desired.

- Leverage Risk: The Fund's investments in closed-end funds, leveraged ETFs and ETNs, and derivatives such as futures contracts, forward contracts and swaps have the economic effect of creating financial leverage. Financial leverage magnifies exposure to the swings in prices of an asset class underlying a derivatives instrument and results in increased volatility, which means the Fund will have the potential for greater gains, as well as the potential for greater losses, than if the Fund had not invested in derivatives at all.
- U.S. Government Agency Obligations Risk: Government agency obligations have different levels of credit support and, therefore, different degrees of credit risk. Some securities issued by agencies and instrumentalities of the U.S. Government are supported by the full faith and credit of the United States, but others are neither insured nor guaranteed by the U.S. Government. For example, Connecticut Avenue Securities issued by the Federal National Mortgage Association and Structured Agency Credit Risk debt notes issued by the Federal Home Loan Mortgage Association carry no guarantee whatsoever and the risk of default associated with these securities would be borne by the Fund. The U.S. Department of the Treasury has the authority to provide financial support to these debt obligations, but no assurance can be given that the U.S. Government will do so.
- Non-U.S. Government Obligations Risk: For non-U.S. government obligations, there is the risk that payments on a security will not be made when due, or the value of such security will decline, because the security is not issued or guaranteed as to principal or interest by the U.S. government or by agencies or authorities controlled or supervised by and acting as instrumentalities of the U.S. government or supported by the right of the issuer to borrow from the U.S. government.
- Liquidity Risk: Liquidity risk is the risk that certain investments may be difficult or impossible to buy or sell at the time and price that a Fund would like to buy or sell the security.
- *Maturity Risk*: The Fund may invest in fixed income securities with a range of maturities. Generally, the longer a security's maturity, the greater the risk that interest rate fluctuations may adversely affect the value of the security.
- *Municipal Securities Risk:* The risk of a municipal security depends on the ability of the issuer, or any entity providing a credit enhancement, to continue to meet its obligations for the payment of interest and principal when due.
- Small and Medium Capitalization Company Risk: Small and medium capitalization companies often have narrower markets, fewer products or services to offer and more limited managerial and financial resources than do larger, more established companies. As a result, their performance can be more volatile, and they face a greater risk of business failure, which could increase the volatility and risk of loss of the Fund's assets.
- Loan Risk: Loans are subject to risk of loss as a result of borrower default, sensitivity to interest rate and economic changes, valuation difficulties and potential decreased liquidity to a greater extent than other types of investments. The value of any collateral securing a loan may decline, be insufficient to meet the borrower's obligations, or be difficult or costly to liquidate. It may take significantly longer than 7 days for investments in loans to settle, which can adversely affect an Underlying Fund's ability to timely honor redemptions.
- Senior Loan Risk: Investments in senior loans are subject to loan risk generally. Senior loans typically are below investment grade and are considered speculative because of the credit risk of their issuers. Their issuers are more likely to default on their payments of interest and principal owed, and such defaults could reduce the Fund's NAV and income distributions. In addition, the Fund may have to sell securities at lower prices than it otherwise would to meet cash needs or it may have to maintain a greater portion of its assets in cash equivalents than it otherwise would because of impairments and limited liquidity of the collateral supporting a senior loan, which could negatively affect the Fund's performance.
- Marketplace Loan Risk: Investments in loans sourced through marketplace lending platforms are subject to additional risks than those applicable to investments in loans generally. An Underlying Fund may not have direct recourse against the borrower or may be otherwise limited in its ability to directly enforce its rights under the loan. Default history for alternative lending platforms is limited. Future defaults may be higher than historical defaults and the timing of defaults may vary significantly from historical observations. An Underlying Fund may have limited knowledge about the underlying loans to which it has exposure and is dependent upon the platform for information regarding the loans and borrowers' credit information. Such information may be incomplete, inaccurate or outdated and may, therefore, not accurately reflect the borrowers' actual creditworthiness. In addition, investments in loans sourced through a marketplace lending platform may also be negatively impacted if the platform or a third-party service provider becomes unable or unwilling to fulfill its obligations in servicing the loans.
- Real Estate Risk: The value of real estate-linked derivative instruments and other real estate-related securities such as REITs may be affected by risks similar to those associated with direct ownership of real estate, in addition to the risks of poor performance by a REIT's manager, changes to tax laws, and failure by the REIT to qualify for favorable treatment. To the extent the Fund invests in REITs, you will indirectly bear fees and expenses of the underlying REITs in addition to the Fund's direct fees and expenses. REITs may have limited diversification and may not exhibit the same (or any) correlation with inflation that real estate or other real estate securities exhibit.
- Portfolio Turnover Risk: Depending on market and other conditions, the Fund may experience a high portfolio turnover, which may result in higher brokerage costs and transaction costs (which could reduce investment returns). Distributions of net short-term capital gains are taxable as ordinary income when Fund shares are held in a taxable account. A fund with a high portfolio turnover rate

(a measure of how frequently assets within a fund are bought and sold) is more likely to generate short-term capital gains than a fund with a low portfolio turnover rate.

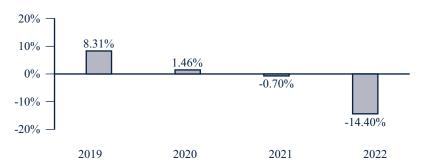
• Securities Lending Risk: When the Fund lends its portfolio securities, the Fund is subject to the risk that the borrower may fail to return the securities in a timely manner or at all, resulting in a loss to the Fund and/or a delay in recovering the loaned securities. The Fund could also lose money in connection with securities lending transactions if it does not recover the loaned securities and/or the value of the collateral falls, including the value of investments made with cash collateral. Securities lending also may have certain adverse tax consequences. The Fund is not obligated to engage in securities lending, and may discontinue its securities lending activities at any time.

Performance

The bar chart and table that follow illustrate annual returns for the Fund for the periods ended December 31. This information is intended to give you some indication of the risks of investing in the Fund by showing how the Fund's average annual returns over time compare with those of a broad measure of market performance. The Fund's past performance (before and after taxes) is not necessarily an indication of how the Fund will perform in the future.

GUIDEPATH® INCOME FUND

Calendar Year Return as of 12/31



The year-to-date performance of the Fund as of June 30, 2023 was 1.53%.

During the period shown on the bar chart, the Fund's best and worst quarters are shown below:

Best Quarter: Quarter ended June 30, 2019 3.15% Worst Quarter: Quarter ended March 31, 2022 -6.82%

Average Annual Total Returns for Periods Ended December 31, 2022

	One Year	Since Inception (April 30, 2018)
Income Fund		
Return Before Taxes	-14.40%	-1.72%
Return After Taxes on Distributions	-14.93%	-2.55%
Return After Taxes on Distributions and Sale of Fund Shares	-8.51%	-1.59%
Bloomberg U.S. Aggregate Bond Index		
(reflects no deduction for fees, expenses or taxes)	-13.01%	0.50%

After-tax returns are calculated using the historical highest individual federal marginal income tax rates, and do not reflect the impact of state and local taxes. Actual after-tax returns depend on your tax situation and may differ from those shown. In addition, the after-tax returns shown are not relevant to investors who hold their Fund shares through tax-advantaged arrangements such as 401(k) plans and individual retirement accounts because such accounts are only subject to taxes upon withdrawal. In certain cases, the figure representing "Return After Taxes on Distributions and Sale of Fund Shares" may be higher than the other return figures for the same period. A higher after-tax return results when a capital loss occurs upon redemption and provides an assumed tax deduction that benefits the investor.

Investment Advisor

AssetMark, Inc. ("AssetMark" or the "Advisor") is the investment advisor for the Fund.

Portfolio Managers: The Fund's investment decisions are made by the following portfolio managers:

Portfolio Manager	Title	to the Fund
Selwyn Crews	Director, Investment Strategies	Since 2022
Christian Chan	Senior Vice President, Chief Investment Officer	Since 2022

Purchase and Sale of Fund Shares: Financial institutions and intermediaries on behalf of their clients may purchase or sell shares through U.S. Bancorp Fund Services, LLC, doing business as U.S. Bank Global Fund Services, the Fund's transfer agent (or its authorized agent). Institutions and intermediaries that use certain proprietary systems of the Advisor may place orders to buy or sell electronically through those systems. Transactions will only occur on days the New York Stock Exchange is open. The Fund has no investment minimums, however, the financial institutions and intermediaries that sell the Fund's shares may have established minimum values for the accounts that they handle.

Tax Information: The Fund's distributions are taxable, and generally will be taxed as ordinary income, capital gains, or some combination of both, unless you are investing through a tax-advantaged arrangement, such as a 401(k) plan or an individual retirement account. Withdrawals from such tax-advantaged arrangements may be subject to tax.

Payments to Broker-Dealers and Other Financial Intermediaries: If you purchase Fund shares through a broker-dealer or other financial intermediary (such as a bank), AssetMark and/or its related companies may pay the intermediary for the sale of Fund shares and related services. These payments may create a conflict of interest by influencing the broker-dealer or other intermediary and your salesperson to recommend the Fund over another investment. Ask your salesperson or visit your financial intermediary's website for more information.

GUIDEPATH® GROWTH AND INCOME FUND

Investment Objective

GuidePath® Growth and Income Fund (the "Fund") seeks capital appreciation. As a secondary objective, the Fund seeks to generate current income.

Fees and Expenses of the Fund

The following table describes the fees and expenses that you may pay if you buy, hold, and sell shares of the Fund. You may pay other fees, such as brokerage commissions and other fees to financial intermediaries, which are not reflected in the table and example below:

Shareholder Fees (fees paid directly from your investment)	None
Annual Fund Operating Expenses	
(expenses that you pay each year as a percentage of the value of your investment)	0.450
Management Fees	0.45%
Distribution and/or Service (12b-1) Fees	None
Other Expenses	0.49%
Administrative Service Fees	0.25%
All Other Expenses	0.24%
Acquired Fund Fees and Expenses ⁽¹⁾	0.06%
Total Annual Fund Operating Expenses ⁽²⁾	1.00%
Expense Recoupment ⁽³⁾	0.05%
Total Annual Fund Operating Expenses (After Fee Waiver and/or Expense Assumption)(2)(3)	1.05%

- (1) "Acquired Fund Fees and Expenses ("AFFE") are indirect fees and expenses that the Fund incurs from investing in the shares of other investment companies, including money market funds and other mutual funds, closed end funds, business development companies or certain exchange-traded funds.
- (2) Note that the amount of Total Annual Fund Operating Expenses shown in the above table will differ from the Ratio of Expenses to Average Net Assets included in the "Financial Highlights" section of the Prospectus which reflects the operating expenses of the Fund and does not include indirect expenses such as AFFE, but includes the expense reductions generated when the Fund loaned its portfolio securities.
- (3) AssetMark, Inc. ("AssetMark" or the "Advisor") has contractually agreed through July 31, 2024 to waive its advisory fees and/or assume expenses otherwise payable by the Fund to the extent necessary to ensure that Total Annual Fund Operating Expenses (excluding taxes, interest, trading costs, AFFE, expenses paid with securities lending expense offset credits and non-routine expenses) do not exceed 0.79% of average daily net assets. This expense limitation agreement may not be terminated prior to July 31, 2024 unless the Board of Trustees consents to an earlier revision or termination. Under the expense limitation agreement, AssetMark may recoup waived fees and expenses borne for a three-year period under specified conditions. No recoupment will be paid to AssetMark if the Fund's current Total Annual Fund Operating Expenses exceed the expense limitation in effect at the time fees were waived or expenses were reimbursed.

Example

The following Example is intended to help you compare the cost of investing in Shares of the Fund with the cost of investing in other mutual funds. The Example assumes that you invest \$10,000 in Shares of the Fund for the time periods indicated and then redeem all of your shares at the end of those periods. The Example also assumes that your investment has a 5% return each year and that the Fund's operating expenses remain the same. The Example reflects adjustments made to the Fund's operating expenses due to the expense recoupment by the Advisor for the 1-year number only. Although your actual costs may be higher or lower, based on these assumptions your costs would be:

1 Year	3 Years	5 Years	10 Years
\$107	\$323	\$557	\$1,229

Portfolio Turnover

The Fund pays transaction costs, such as commissions, when it buys and sells securities (or "turns over" its portfolio). A higher portfolio turnover rate may indicate higher transaction costs and may result in higher taxes when Fund shares are held in a taxable account. The Fund does not pay transaction costs when buying and selling shares of other mutual funds, however, the underlying funds pay transaction costs when buying and selling securities for their portfolio. These costs, which are not reflected in annual fund operating expenses or in the Example, affect the Fund's performance. During the most recent fiscal year, the Fund's portfolio turnover rate was 73.19% of the average value of its portfolio.

Principal Investment Strategies of the Fund

The Fund invests primarily in a portfolio of actively and passively managed registered mutual funds, exchange-traded funds ("ETFs"), closed-end funds and business development companies ("BDCs"), in addition to direct investments. The funds in which the Fund may

invest are referred to herein as the "Underlying Funds." AssetMark, Inc. ("AssetMark" or the "Advisor") believes that investing in Underlying Funds provides the Fund with an efficient means of creating a portfolio that provides investors with indirect exposure to a broad range of investments. By investing in the Fund, you will indirectly bear fees and expenses of the Underlying Funds in addition to the Fund's direct fees and expenses. In order to obtain exposure to certain markets, asset classes or active management styles, the Fund may buy Underlying Funds managed by the Advisor or its affiliates, which, in turn, invest in various securities, including ETFs. The Fund may also invest directly in securities and other exchange-traded products, such as exchange-traded notes ("ETNs").

The Advisor may invest in securities of companies of various market capitalizations. The Fund considers "large capitalization companies" to be companies, at the time of purchase, whose market capitalizations are within the range of the market capitalizations in the Russell 1000® Index. The Fund considers "small-to-medium capitalization companies" to be companies, at the time of purchase, whose market capitalizations are within the range of the market capitalizations in the Russell 2500TM Index.

The Advisor's asset allocation decisions will be based on different factors and analytical approaches, derived from volatility-managed and income-focused asset allocation approaches. These approaches typically utilize fundamental and quantitative analyses of global market and economic conditions and assumptions regarding risks and returns. The Advisor seeks to create a portfolio that is optimized to seek high total return and income, managed to contain the potential magnitude of drawdowns in high volatility markets.

In pursuing the Fund's objective, the Fund invests, either directly or indirectly via the Underlying Funds, in various types of domestic and international fixed income securities, domestic and international equity securities (including American Depositary Receipts ("ADRs") and Global Depositary Receipts ("GDRs")) and cash equivalent money market securities.

The asset classes in which the Fund may invest, either directly or indirectly via the Underlying Funds, include, but are not limited to, debt securities of governments, government agencies and supranational entities, debt securities of corporations, bank loans, convertible securities, mortgage- or asset-backed securities, inflation-linked securities and other securitized or collateralized debt obligations and higher-yielding bonds (sometimes referred to as "junk bonds"), including emerging market debt. The Fund may invest in debt securities of any maturity or quality. The Fund may invest in equity securities which include domestic and foreign common and preferred stock, convertible debt securities, American Depositary Receipts ("ADRs"), business development companies ("BDCs"), Master Limited Partnerships ("MLPs"), publicly traded real estate investment trusts ("REITs"), non-traded unregistered REITs, ETFs and pooled investment funds including private investment funds that are not registered under the 1940 Act ("private funds") that provide exposure to pools of whole loans, including those sourced through peer-to-peer or marketplace lending platforms.

MLPs are businesses organized as limited partnerships that trade their proportionate shares of the partnership (units) on a public exchange. MLPs are required to pay out most or all of their earnings in distributions. The Fund may invest up to 30% of its total assets in securities denominated in foreign currencies and may invest without limit in U.S. dollar-denominated securities of foreign issuers.

In selecting debt securities for the Fund, the Advisor develops an outlook for credit markets, interest rates, currency exchange rates and the economy, analyzes individual credit and prepayment risks, and uses other security selection techniques. The proportion of the Fund's assets committed to investment in securities with particular characteristics (such as quality, sector, interest rate or maturity) varies based on the Advisor's outlook for the U.S. economy and the economies of other countries in the world, the financial markets and other factors.

The Fund may allocate assets to ETFs that provide exposure to various fixed income and equity securities and sectors. Using this type of strategy, the Fund seeks to tactically avoid risk by reducing exposure to unattractive sectors at the appropriate times, while also increasing exposure to attractive sectors on a timely basis. The Fund may also invest in inverse, leveraged, and inverse-leveraged ETFs and ETNs. Inverse ETFs and ETNs are designed to correlate inversely with the performance of an index. Leveraged and inverse-leveraged ETFs and ETNs seek investment results that correspond to two or more times the performance of an index or inverse of the performance of an index, respectively.

The Fund may, at the discretion of the Advisor, engage in a strategy of purchasing and selling (writing) call and put options on indexes or ETFs (hereafter referred to as "call options" and "put options"). The writer of a call option receives cash (the "premium") from the purchaser. In return, the purchaser of a call option has the right to any appreciation in the value of the underlying index or ETF over a fixed price (the "exercise price") on a certain date in the future (the "expiration date"). If the purchaser does not exercise the option, the writer of the option retains the premium. If the purchaser exercises the option, the writer of the option pays the purchaser the difference between the value of the underlying index or ETF and the exercise price of the option.

The value of a call option generally increases as the prices of the stocks constituting the underlying index or ETF increase, and decreases as those stocks decrease in price. Conversely, the value of a put option generally increases as the prices of the stocks constituting the underlying index or ETF decrease, and decreases as those stocks increase in price. The premium, the exercise price and the value of the underlying index or ETF will determine the gain or loss realized by the Fund on a written or purchased option. When the Fund has written an option, it generally can repurchase the option prior to the expiration date, ending its obligation. In such case, the difference between the cost of repurchasing the option and the premium received will determine the gain or loss realized by the Fund. While writing call options may reduce the Fund's volatility and provide a source of steady cash flow, it may also reduce the Fund's ability to profit from increases in the value of the underlying index or ETF.

Using the proceeds from its written call options, the Fund may buy put options in an attempt to hedge against a significant market decline in the underlying index or ETF that may occur over a short period of time. In addition, the Fund may write call options or put options on the underlying indexes of the ETFs in which the Fund is invested.

The Fund may invest in Underlying Funds that use derivatives for risk management purposes or as part of their investment strategies. An Underlying Fund may use derivatives to earn income and enhance returns, to manage or adjust the risk and duration exposure profile of the Underlying Fund, to replace more traditional direct investments or to obtain exposure to certain markets, interest rates, sectors or individual issuers. The derivatives used by an Underlying Fund may allow the Underlying Fund to obtain net long or net negative (short) exposures to selected interest rates, countries, duration or credit risks. An Underlying Fund may also use derivatives to hedge or gain exposure to currencies. The Fund may also invest directly in futures contracts. The Fund may, at the discretion of the Advisor, use futures contracts as a means to implement a volatility-managed strategy. The Fund's volatility targeting component attempts to balance upside return potential during periods of relative market stability while seeking to mitigate losses during periods of heightened market volatility. It is anticipated that the Fund may have net economic leverage of up to 30% of the Fund's total assets through its investments in closed-end funds, leveraged ETFs and ETNs, and certain derivatives, such as options and futures contracts.

The Fund's asset allocation mix among equity, fixed income and cash equivalent money market securities is intended to change frequently over time. The Fund does not have a set target asset allocation mix among equities, fixed income securities and cash equivalent investments. If the Advisor believes that the stock market conditions are unfavorable or overvalued, it may significantly increase the allocation to more defensive asset classes such as fixed income or cash equivalent securities. The Advisor also has broad latitude to allocate assets to equity securities in pursuit of perceived opportunities for additional return. Based on these judgments, the Fund's asset allocation mix may significantly change over time in response to opportunities as they are identified. In certain circumstances the Fund may be substantially or fully invested in cash equivalent securities for an extended period of time.

The Fund lends its portfolio securities to seek to generate additional income.

Principal Risks of Investing in the Fund

The risks associated with an investment in the Fund can increase during times of significant market volatility. There is the risk that you could lose all or a portion of the money you have invested in the Fund. The Fund is subject to a number of risks either directly or indirectly through its investments in Underlying Funds. For purposes of this section, the term "Fund" should be read to mean the Fund and the Underlying Funds. The following risks could affect the value of your investment in the Fund:

- Fund of Funds Risk: The Fund is subject to fund of funds risk, which means that the ability of the Fund to meet its investment objective is directly related to the ability of the Underlying Funds to meet their investment objectives. There can be no assurance that either the Fund or the Underlying Funds will achieve their investment objectives. Additionally, each Fund may invest in other investment companies for which the Advisor or an affiliate serves as investment advisor (i.e., affiliated Underlying Funds). Such investments in the Underlying Funds could create a conflict of interest for the Advisor in managing the Fund's assets. By investing in the Fund, you will indirectly bear fees and expenses of the Underlying Funds in addition to the Fund's direct fees and expenses.
- Management Risk: An investment or allocation strategy used by the Advisor may fail to produce the intended results.
- *Market Risk:* The value of the Fund's investments and the net asset values of the shares of the Fund will fluctuate in response to various market and economic factors related to the equity, fixed income and currency markets as well as the financial condition and prospects of companies in which the Fund invests.
- Growth Investment Risk: The Fund's investments in growth-oriented securities may be subject to greater price volatility and may be more sensitive to changes in the issuer's current or expected earnings than other equity securities.
- *Value Investment Risk*: The Fund's investments in value-oriented securities may be out of favor and potentially undervalued in the marketplace due to adverse business, industry or other developments. The Fund's investments in value-oriented securities may not reach what the Fund's Advisor believes are their full value.
- Closed-End Fund Risk: Closed-end funds involve investment risks different from those associated with other investment companies. The shares of closed-end funds frequently trade at a premium or discount relative to their net asset value, and many closed-end funds use leverage, or borrowed money, to try to increase returns. In addition, distributions by a closed-end fund may include a return of capital, which would reduce the fund's net asset value and its earnings capacity. Finally, closed-end funds are allowed to invest in a greater amount of illiquid investments than open-end mutual funds.
- Business Development Company Risk: BDCs are closed-end investment companies that have elected to register as BDCs. Shareholders bear both their proportionate share of the Fund's expenses and similar expenses of the BDC when the fund invests in shares of the BDC. BDCs primarily invest in privately-held and small- to medium- capitalization public companies, and are generally considered to be non-rated or below investment grade. The fair values of these investments often are not readily determinable. This could cause the Fund's investments in a BDC to be inaccurately valued, including overvalued. BDC revenues, income (or losses) and valuations can, and often do, fluctuate suddenly and dramatically, and they face considerable risk of loss. In addition, BDCs often borrow funds to make investments and, as a result, are exposed to the risks of leverage. Leverage magnifies the potential loss on amounts invested and therefore increases the risks associated with an investment in a BDC's securities.

- Exchange-Traded Funds Risk: An ETF may represent a portfolio of securities, or may use derivatives in pursuit of its stated objective. The risks of owning an ETF generally reflect the risks of owning the underlying securities held by the ETF, although a lack of liquidity in an ETF could result in it being more volatile. In addition, ETF shares may trade at a premium or discount relative to their net asset value. ETFs have management fees and other expenses which the Fund will indirectly bear.
- Exchange-Traded Notes Risk: ETNs are debt securities that are traded on an exchange (e.g., the New York Stock Exchange) whose returns are linked to the performance of a particular market benchmark or strategy. An ETN generally reflects the risks associated with the assets composing the underlying market benchmark or strategy it is designed to track. ETNs also are subject to issuer and fixed-income risks.
- Leveraged and Inverse ETF/ETN Risk: Inverse ETFs/ETNs generally use derivatives and short sales that, in combination, are designed to produce returns that move in the opposite direction of the indices they track. To the extent the Fund invests in ETFs/ETNs that seek to provide investment results that are the inverse of the performance of an underlying index, the Fund will indirectly be subject to the risk that the performance of such ETF/ETN will fall as the performance of that ETF or ETN's benchmark rises, a result that is the opposite from traditional mutual funds. The Fund's use of leveraged and inverse-leveraged ETFs and ETNs has the economic effect of creating financial leverage. Financial leverage magnifies exposure to the swings in prices of an asset class and results in increased volatility, which means the Fund will have the potential for greater gains, as well as the potential for greater losses, than if the Fund had not invested in these instruments at all.
- *Private Funds Risk:* The Fund's investment in private funds will require it to bear a pro rata share of the vehicles' expenses, including management and performance fees. The fees the Fund pays to invest in a private fund may be higher than if the manager of the private fund managed the Fund's assets directly. Furthermore, private funds, like the other Underlying Funds in which the Fund may invest, are subject to specific risks, depending on the nature of the vehicle, and also may employ leverage such that their returns are more than one times that of their benchmark which could amplify losses suffered by the Fund when compared to unleveraged investments. Shareholders of the private funds are not entitled to the protections of the 1940 Act. The majority of private funds permit redemptions only quarterly (although others are more frequent) and these withdrawal limitations restrict the Advisor's ability to terminate investments in private funds. Additionally, because private funds are not publicly traded, the Fund's investments in them may be more difficult to value than the Fund's investments in publicly traded securities.
- Foreign Securities Risk: The risks of investing in foreign securities (including ADRs and GDRs) can increase the potential for losses in the Fund and may include currency fluctuations, political and economic instability, less government regulation, less publicly available information, limited trading markets, differences in financial reporting standards, fewer protections for passive investors and less stringent regulation of securities markets.
- Foreign Exchange Trading Risk: The trading of foreign currencies directly generates risks separate from those faced from the risks of inactive or indirect exposures to non-dollar denominated instruments, insofar as the Fund may experience a loss from the buying and selling of currencies without any related exposure to non-dollar-denominated assets.
- *Emerging Markets Risk*: In addition to the risks generally associated with investing in foreign securities described above, countries with emerging markets may also have relatively unstable governments, fewer shareholder protections, and more limited economies and securities markets. Additionally, trading in the currencies of emerging market countries may face periods of limited liquidity or the political risk of exchange controls or currency repatriation restrictions.
- Debt/Fixed Income Securities Risk: An increase in interest rates typically causes a fall in the value of the debt securities in which the Fund may invest. Conversely, very low or negative interest rates may heighten the Fund's susceptibility to interest rate risk and diminish yield and performance. The value of your investment in the Fund may change in response to changes in the credit ratings of the debt securities in the Fund's portfolio. Interest rates in the United States have been rising from at, or near, historic lows, which may increase the Fund's exposure to risks associated with rising interest rates. Moreover, rising interest rates or lack of market participants may lead to decreased liquidity in the bond and loan markets, making it more difficult for the Fund to sell its holdings at a time when the Fund's manager might wish to sell. Lower rated securities ("junk bonds") are generally subject to greater risk of loss of your money than higher rated securities. Issuers may (increase) decrease prepayments of principal when interest rates (fall) increase, affecting the maturity of the debt security and causing the value of the security to decline. To the extent the Fund or an Underlying Fund invests in derivatives tied to fixed income markets, the Fund or Underlying Fund may be more substantially exposed to these risks than a fund that does not invest in derivatives.
- *Interest Rate Risk:* The market value of fixed income securities will fluctuate with changes in interest rates. For example, when interest rates rise, the market value of fixed income securities declines. If the market value of the Fund's investments decreases, investors in the Fund may lose money.
- *Credit Risk:* Individual issues of fixed income securities may be subject to the credit risk of the issuer. This means that the issuer of a fixed income security, or in the case of a municipal security, the underlying municipality, may experience financial problems, causing it to be unable to meet its payment obligations.
- High-Yield Debt Securities Risk: High-yield debt securities or "junk bonds" are debt securities rated below investment grade by a nationally recognized statistical rating organizations ("NRSRO"). Junk bonds are subject to greater credit risk than higher-grade

securities, have a greater risk of default and are considered speculative. Issuers of junk bonds are more likely to experience financial difficulties that may impair their ability to make principal and interest payments.

- Collateralized Debt Obligations Risk: Collateralized debt obligations ("CDOs") are subject to the following risks: (i) the possibility that distributions from collateral securities will not be adequate to make interest or other payments; (ii) the quality of the collateral may decline in value or quality or go into default or be downgraded; (iii) a Fund may invest in tranches of a CDO that are subordinate to other classes; and (iv) the risk of disputes with the issuer, difficulty in valuing the security or unexpected investment results.
- *Preferred Stock Risk:* A preferred stock may decline in price, or fail to pay dividends when expected, because the issuer experiences a decline in its financial status. Preferred stocks often behave like debt securities, but have a lower payment priority than the issuer's bonds or other debt securities. Therefore, they may be subject to greater credit risk than those of debt securities. Preferred stocks also may be significantly less liquid than many other securities, such as corporate debt or common stock.
- Convertible Securities Risk: The value of convertible securities may fall when interest rates rise and increase when interest rates fall. The prices of convertible securities with longer maturities tend to be more volatile than those with shorter maturities. Value also tends to change whenever the market value of the underlying common or preferred stock fluctuates. The Fund could lose money if the issuer of a convertible security is unable to meet its financial obligations.
- Mortgage- and Asset-Backed Securities Risk: Payments on mortgage- and asset-backed securities depend upon assets held by the issuer and collections on the underlying mortgages or loans. Issuers of asset-backed securities may have limited ability to enforce the security interest in the underlying assets, and credit enhancements provided to support the securities, if any, may be inadequate to protect investors in the event of default. Mortgage- and asset-backed securities are also subject to prepayment risk, which is the risk that the borrower will prepay some or all of the principal owed to the issuer. If that happens, a Fund may have to replace the security by investing the proceeds in a less attractive security. In certain market conditions, asset-backed securities may experience volatile fluctuations in value and periods of illiquidity.
- Extension Risk: As interest rates rise, repayments of principal on certain debt securities, including, but not limited to, floating rate loans and mortgage-related securities, may occur at a slower rate than expected and the expected maturity of those securities could lengthen as a result. Securities that are subject to extension risk generally have a greater potential for loss when prevailing interest rates rise, which could cause their values to fall sharply. Interest-only and principal-only securities are especially sensitive to interest rate changes, which can affect not only their prices but can also change the income flows and repayment assumptions about those investments.
- Inflation-Linked Securities Risk: Unlike traditional fixed income securities, the principal and interest payments of inflation-linked securities are adjusted periodically based on the inflation rate. The value of the Fund's inflation-linked securities may be vulnerable to changes in expectations of inflation or interest rates and there is no guarantee that the Fund's use of these instruments will be successful.
- Real Estate Risk: The value of real estate-linked derivative instruments and other real estate-related securities such as REITs may be affected by risks similar to those associated with direct ownership of real estate, in addition to the risks of poor performance by a REIT's manager, changes to tax laws, and failure by the REIT to qualify for favorable treatment. To the extent the Fund invests in REITs, you will indirectly bear fees and expenses of the underlying REITs in addition to the Fund's direct fees and expenses. REITs may have limited diversification and may not exhibit the same (or any) correlation with inflation that real estate or other real estate securities exhibit.
- *Equity Risk*. Common stocks are susceptible to general stock market fluctuations and to volatile increases and decreases in value. The stock market may experience declines or stocks in the Fund's portfolio may not increase their earnings at the rate anticipated. The Fund's NAV and investment return will fluctuate based upon changes in the value of its portfolio securities.
- Alternative Strategies Risk: Certain Underlying Funds that use alternative investment strategies may be subject to risks including, but not limited to, derivatives risk, liquidity risk, credit risk and commodities risk. Certain alternative strategies involve the risk that a counterparty to a transaction will not perform as promised, which could result in losses to the Fund. Furthermore, alternative strategies may employ leverage, involve extensive short positions and/or focus on narrow segments of the market, which may magnify the overall risks and volatility associated with such investments.
- Derivatives Risk: A derivative is an instrument with a value based on the performance of an underlying currency, security, index or other reference asset. The use of derivatives involves risks different from, or greater than, the risks associated with investing in more traditional investments. Derivatives involve costs, may create leverage, and may be illiquid, volatile, and difficult to value. The Fund may not be able to close out or sell a derivative position at a particular time or at an anticipated price. The use of derivatives could also result in a loss if the counterparty to the transaction does not perform as promised, including because of such counterparty's bankruptcy or insolvency. The investment results achieved by the use of derivatives by the Fund may not match or fully offset changes in the value of the underlying currency, security, index or other reference asset that it was attempting to hedge or the investment opportunity the Fund was attempting to pursue.

- Options Risk: The value of the Fund's options positions will fluctuate in response to changes in the value of the underlying securities. Writing call options limits the opportunity to profit from an increase in the market value of stocks in exchange for up-front cash at the time of selling the call option. In addition, the Fund continues to bear the risk of declines in the underlying securities on which the option is written. When purchasing put options, the Fund risks losing all or part of the cash paid for purchasing the option. As the writer of a put option, the Fund has a risk of loss should the underlying securities decline in value. If the value of the underlying securities declines below the exercise price of the put option and the put option is exercised, the Fund, as the writer of the put option, will be required to buy the underlying securities at the exercise price, and the Fund will incur a loss to the extent that the current market value of the underlying securities is less than the exercise price of the put option. However, the loss will be offset in part by the premium received from the buyer of the put option. Unusual market conditions or the lack of a ready market for any particular option at a specific time may reduce the effectiveness of the Fund's option strategies, and for these and other reasons the Fund's option strategies may not reduce the Fund's volatility to the extent desired.
- Leverage Risk: The Fund's investments in closed-end funds, leveraged ETFs and ETNs, and derivatives such as futures contracts, forward contracts and swaps have the economic effect of creating financial leverage. Financial leverage magnifies exposure to the swings in prices of an asset class underlying a derivatives instrument and results in increased volatility, which means the Fund will have the potential for greater gains, as well as the potential for greater losses, than if the Fund had not invested in derivatives at all.
- U.S. Government Agency Obligations Risk: Government agency obligations have different levels of credit support and, therefore, different degrees of credit risk. Some securities issued by agencies and instrumentalities of the U.S. Government are supported by the full faith and credit of the United States, but others are neither insured nor guaranteed by the U.S. Government. For example, Connecticut Avenue Securities issued by the Federal National Mortgage Association and Structured Agency Credit Risk debt notes issued by the Federal Home Loan Mortgage Association carry no guarantee whatsoever and the risk of default associated with these securities would be borne by the Fund. The U.S. Department of the Treasury has the authority to provide financial support to these debt obligations, but no assurance can be given that the U.S. Government will do so.
- Non-U.S. Government Obligations Risk: For non-U.S. government obligations, there is the risk that payments on a security will not be made when due, or the value of such security will decline, because the security is not issued or guaranteed as to principal or interest by the U.S. government or by agencies or authorities controlled or supervised by and acting as instrumentalities of the U.S. government or supported by the right of the issuer to borrow from the U.S. government.
- Liquidity Risk: Liquidity risk is the risk that certain investments may be difficult or impossible to buy or sell at the time and price that a Fund would like to buy or sell the security.
- *Maturity Risk*: The Fund may invest in fixed income securities with a range of maturities. Generally, the longer a security's maturity, the greater the risk that interest rate fluctuations may adversely affect the value of the security.
- *Municipal Securities Risk:* The risk of a municipal security depends on the ability of the issuer, or any entity providing a credit enhancement, to continue to meet its obligations for the payment of interest and principal when due.
- Small and Medium Capitalization Company Risk: Small and medium capitalization companies often have narrower markets, fewer products or services to offer and more limited managerial and financial resources than do larger, more established companies. As a result, their performance can be more volatile, and they face a greater risk of business failure, which could increase the volatility and risk of loss of the Fund's assets.
- Loan Risk: The value of an investment in a loan is entirely dependent on the borrower's continued and timely payments. If a borrower fails to make interest payments or repay principal when due on a loan in which the Fund has direct or indirect investment exposure, or if the value of a loan decreases, the value of the Fund's investment will be adversely affected. Loans are subject to risk of loss as a result of borrower default, sensitivity to interest rate and economic changes, valuation difficulties and potential decreased liquidity to a greater extent than other types of investments. The value of any collateral securing a loan may decline, be insufficient to meet the borrower's obligations, or be difficult or costly to liquidate. It may take significantly longer than 7 days for investments in loans to settle, which can adversely affect an Underlying Fund's ability to timely honor redemptions.
- Marketplace Loan Risk: Investments in loans sourced through marketplace lending platforms are subject to additional risks than those applicable to investments in loans generally. An Underlying Fund may not have direct recourse against the borrower or may be otherwise limited in its ability to directly enforce its rights under the loan. Default history for alternative lending platforms is limited. Future defaults may be higher than historical defaults and the timing of defaults may vary significantly from historical observations. An Underlying Fund may have limited knowledge about the underlying loans to which it has exposure and is dependent upon the platform for information regarding the loans and borrowers' credit information. Such information may be incomplete, inaccurate or outdated and may, therefore, not accurately reflect the borrowers' actual creditworthiness. In addition, investments in loans sourced through a marketplace lending platform may also be negatively impacted if the platform or a third-party service provider becomes unable or unwilling to fulfill its obligations in servicing the loans.
- Master Limited Partnership Risk. Investing in Master Limited Partnerships ("MLPs") entails risk related to fluctuations in energy prices, decreases in supply of or demand for energy commodities, unique tax consequences due to the partnership structure and various other risks.

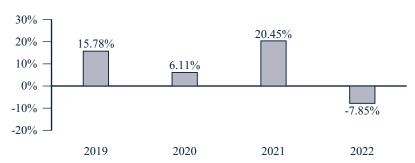
- Portfolio Turnover Risk: Depending on market and other conditions, the Fund may experience a high portfolio turnover, which may result in higher brokerage costs and transaction costs (which could reduce investment returns). Distributions of net short-term capital gains are taxable as ordinary income when Fund shares are held in a taxable account. A fund with a high portfolio turnover rate (a measure of how frequently assets within a fund are bought and sold) is more likely to generate short-term capital gains than a fund with a low portfolio turnover rate.
- Securities Lending Risk: When the Fund lends its portfolio securities, the Fund is subject to the risk that the borrower may fail to return the securities in a timely manner or at all, resulting in a loss to the Fund and/or a delay in recovering the loaned securities. The Fund could also lose money in connection with securities lending transactions if it does not recover the loaned securities and/or the value of the collateral falls, including the value of investments made with cash collateral. Securities lending also may have certain adverse tax consequences. The Fund is not obligated to engage in securities lending, and may discontinue its securities lending activities at any time.

Performance

The bar chart and table that follow illustrate annual returns for the Fund for the periods ended December 31. This information is intended to give you some indication of the risks of investing in the Fund by showing how the Fund's average annual returns over time compare with those of a broad measure of market performance. The Fund's past performance (before and after taxes) is not necessarily an indication of how the Fund will perform in the future.

GUIDEPATH® GROWTH AND INCOME FUND

Calendar Year Return as of 12/31



The year-to-date performance of the Fund as of June 30, 2023 was 5.46%.

During the period shown on the bar chart, the Fund's best and worst quarters are shown below:

Best Quarter:	Quarter ended June 30, 2020	11.74%
Worst Quarter:	Quarter ended March 31, 2020	-16.96%

Average Annual Total Returns for Periods Ended December 31, 2022				
	One Year	Since Inception (April 30, 2018)		
Growth and Income Fund				
Return Before Taxes	-7.85%	5.53%		
Return After Taxes on Distributions	-8.22%	4.28%		
Return After Taxes on Distributions and Sale of Fund Shares	-4.43%	4.09%		
MSCI USA High Dividend Yield Index				
(reflects no deduction for fees, expenses or taxes)	-3.75%	8.52%		

After-tax returns are calculated using the historical highest individual federal marginal income tax rates, and do not reflect the impact of state and local taxes. Actual after-tax returns depend on your tax situation and may differ from those shown. In addition, the after-tax returns shown are not relevant to investors who hold their Fund shares through tax-advantaged arrangements such as 401(k) plans and individual retirement accounts because such accounts are only subject to taxes upon withdrawal. In certain cases, the figure representing "Return After Taxes on Distributions and Sale of Fund Shares" may be higher than the other return figures for the same period. A higher after-tax return results when a capital loss occurs upon redemption and provides an assumed tax deduction that benefits the investor.

Investment Advisor

AssetMark, Inc. ("AssetMark" or the "Advisor") is the investment advisor for the Fund.

Portfolio Managers: The Fund's investment decisions are made by the following portfolio managers:

Portfolio Manager	Title	to the Fund
Selwyn Crews	Director, Investment Strategies	Since 2022
Christian Chan	Senior Vice President, Chief Investment Officer	Since 2022

Purchase and Sale of Fund Shares: Financial institutions and intermediaries on behalf of their clients may purchase or sell shares through U.S. Bancorp Fund Services, LLC, doing business as U.S. Bank Global Fund Services, the Fund's transfer agent (or its authorized agent). Institutions and intermediaries that use certain proprietary systems of the Advisor may place orders to buy or sell electronically through those systems. Transactions will only occur on days the New York Stock Exchange is open. The Fund has no investment minimums, however, the financial institutions and intermediaries that sell the Fund's shares may have established minimum values for the accounts that they handle.

Tax Information: The Fund's distributions are taxable, and generally will be taxed as ordinary income, capital gains, or some combination of both, unless you are investing through a tax-advantaged arrangement, such as a 401(k) plan or an individual retirement account. Withdrawals from such tax-advantaged arrangements may be subject to tax.

Payments to Broker-Dealers and Other Financial Intermediaries: If you purchase Fund shares through a broker-dealer or other financial intermediary (such as a bank), AssetMark and/or its related companies may pay the intermediary for the sale of Fund shares and related services. These payments may create a conflict of interest by influencing the broker-dealer or other intermediary and your salesperson to recommend the Fund over another investment. Ask your salesperson or visit your financial intermediary's website for more information.

MORE INFORMATION ABOUT THE INVESTMENT OBJECTIVES AND PRINCIPAL INVESTMENT STRATEGIES OF THE FUNDS

In the case of a Fund that has a policy of investing, under normal circumstances, either at least 80% or substantially all of its assets in a particular type of investment as of the time of purchase (a "Names Rule Policy"), the Fund's Names Rule Policy may be changed without shareholder approval. No change to a Fund's Names Rule Policy will be made without a minimum of 60 days advance notice being provided to the shareholders of the Fund. For purposes of a Fund's Names Rule Policy, the Fund's assets include net assets plus borrowings for investment purposes, if any.

GUIDEMARK® LARGE CAP CORE FUND

Investment Objective and Principal Investment Strategies

Investment Objective

The investment objective of the GuideMark® Large Cap Core Fund is capital appreciation over the long term. This objective is fundamental, meaning it cannot be changed without shareholder approval. The investment strategies described below are non-fundamental, meaning they may be changed by action of the Board of Trustees of the Fund without shareholder approval.

Principal Investment Strategies

Under normal circumstances, the Fund invests at least 80% of its assets in the securities of large capitalization companies. The Fund considers "large capitalization companies" to be companies, at the time of purchase, whose market capitalizations are within the range of the market capitalizations in the Russell 1000[®] Index.

The Fund also may invest in derivatives such as futures, forwards and other similar instruments in order to "equitize" cash balances by gaining exposure to relevant equity markets. To the extent that derivatives have economic characteristics similar to the securities of large capitalization companies, they will be counted as such for purposes of the Fund's 80% investment policy.

The sub-advisor uses a rules-based methodology that emphasizes quantitatively-based stock selection, portfolio construction and efficient implementation. The Fund seeks to capture common sources of active equity returns, including the following factors: value (i.e., how attractively a stock is priced relative to its "fundamentals," such as book value and free cash flow), momentum (i.e., whether a company's share price is trending up or down) and quality (i.e., profitability). The sub-advisor seeks to capitalize on the low correlations in returns across these factors by diversifying exposure to securities selected based on such factors. The sub-advisor may, in its discretion, make changes to its quantitative techniques, or use other quantitative techniques that are based on the sub-advisor's proprietary research.

The sub-advisor constructs the Fund's portfolio by investing in the securities comprising the Russell 1000[®] Index and adjusting the relative weight of each security based on the security's attractiveness when evaluated based on the factors as described above, subject to the Fund being constrained to long-only positions. Based on the sub-advisor's judgment, the Fund expects that its portfolio will be overweight with respect to certain securities (i.e., the Fund will hold a greater percentage of those securities than the index) and underweight with respect to others (i.e., the Fund will hold a lesser percentage of those securities than the index), and that such weightings may change over time. The percentage of the Fund's portfolio exposed to any single security will vary from time to time as the weightings of the securities within the Fund change. The degree to which components of the Fund represent certain sectors or industries may change over time.

GUIDEMARK® EMERGING MARKETS FUND

Investment Objective and Principal Investment Strategies

Investment Objective

The investment objective of the GuideMark® Emerging Markets Fund is capital appreciation over the long term. This objective is fundamental, meaning it cannot be changed without shareholder approval. The investment strategies described below are non-fundamental, meaning they may be changed by action of the Board of Trustees of the Fund without shareholder approval.

Principal Investment Strategies

Under normal circumstances, the Fund invests at least 80% of its assets in securities and other instruments that provide exposure to emerging market countries. For purposes of this policy, securities and other instruments that provide exposure to emerging market countries include: (i) securities issued by entities which are located, incorporated or have significant business activities in or are impacted by economic developments in developing or emerging market countries, (ii) securities denominated in, or linked to, currencies or interest rates of an emerging market country or countries, and (iii) derivatives or pooled structures (such as exchange-traded funds ("ETFs")) that are linked to emerging markets. The Fund considers emerging market countries to be those defined by the MSCI Emerging Markets Index. The Fund will, under normal circumstances, seek exposure to a minimum of three emerging market countries.

The Fund mainly invests in equity securities of issuers in emerging market countries. The Fund's investments in equity securities may include common stocks, unit stocks, stapled securities, ETFs and preferred stocks of companies of any size capitalization. The Fund also may invest in depositary receipts, including American Depositary Receipts ("ADRs") of foreign companies and Global Depositary Receipts ("GDRs"). Depositary receipts are typically issued by a U.S. or foreign bank or trust company and evidence ownership of underlying securities issued by a foreign corporation.

The Fund also may invest in derivatives such as futures, forwards and other similar instruments in order to (i) "equitize" cash balances by gaining exposure to relevant equity markets; and (ii) hedge exposure to foreign currencies. The Fund may engage in currency futures and currency forwards for the purpose of hedging exposures within the Fund to non-dollar-denominated assets. In general, the use of currency derivatives for hedging may reduce the overall risk level of the Fund, albeit at a cost that may lower overall performance.

The sub-advisor uses a rules-based methodology that emphasizes quantitatively-based stock selection, portfolio construction and efficient implementation. The Fund seeks to capture common sources of active equity returns, including the following factors: value (i.e., how attractively a stock is priced relative to its "fundamentals," such as book value and free cash flow), momentum (i.e., whether a company's share price is trending up or down) and quality (i.e., profitability). The sub-advisor seeks to capitalize on the low correlations in returns across these factors by diversifying exposure to securities selected based on such factors. The sub-advisor may, in its discretion, make changes to its quantitative techniques, or use other quantitative techniques that are based on the sub-advisor's proprietary research.

The sub-advisor constructs the Fund's portfolio by investing in the securities comprising the MSCI Emerging Markets Index and adjusting the relative weight of each security based on the security's attractiveness when evaluated based on the factors as described above, subject to the Fund being constrained to long-only positions. Based on the sub-advisor's judgment, the Fund expects that its portfolio will be overweight with respect to certain securities (i.e., the Fund will hold a greater percentage of those securities than the index) and underweight with respect to others (i.e., the Fund will hold a lesser percentage of those securities than the index), and that such weightings may change over time. The percentage of the Fund's portfolio exposed to any single security will vary from time to time as the weightings of the securities within the Fund change. The degree to which components of the Fund represent certain sectors or industries may change over time.

GUIDEMARK® SMALL/MID CAP CORE FUND

Investment Objective and Principal Investment Strategies

Investment Objective

The investment objective of the GuideMark® Small/Mid Cap Core Fund is capital appreciation over the long term. This objective is fundamental, meaning it cannot be changed without shareholder approval. The investment strategies described below are non-fundamental, meaning they may be changed by action of the Board of Trustees of the Fund without shareholder approval.

Principal Investment Strategies

Under normal circumstances, the Fund invests at least 80% of its assets in the securities of small-to-medium capitalization companies. The Fund considers "small-to-medium capitalization companies" to be companies, at the time of purchase, whose market capitalizations are within the range of the market capitalizations in the Russell 2500TM Index.

The Fund may invest in derivatives such as futures, forwards and other similar instruments in order to "equitize" cash balances by gaining exposure to relevant equity markets. To the extent that derivatives have economic characteristics similar to the securities of small-to-medium capitalization companies, they will be counted as such for purposes of the Fund's 80% investment policy.

The sub-advisor uses a rules-based methodology that emphasizes quantitatively-based stock selection, portfolio construction and efficient implementation. The Fund seeks to capture common sources of active equity returns, including the following factors: value (i.e., how attractively a stock is priced relative to its "fundamentals," such as book value and free cash flow), momentum (i.e., whether a company's share price is trending up or down) and quality (i.e., profitability). The sub-advisor seeks to capitalize on the low correlations in returns across these factors by diversifying exposure to securities selected based on such factors. The sub-advisor may, in its discretion, make changes to its quantitative techniques, or use other quantitative techniques that are based on the sub-advisor's proprietary research.

The sub-advisor constructs the Fund's portfolio by investing in the securities comprising the Russell 2500TM Index and adjusting the relative weight of each security based on the security's attractiveness when evaluated based on the factors as described above, subject to the Fund being constrained to long-only positions. Based on the sub-advisor's judgment, the Fund expects that its portfolio will be overweight with respect to certain securities (i.e., the Fund will hold a greater percentage of those securities than the index) and underweight with respect to others (i.e., the Fund will hold a lesser percentage of those securities than the index), and that such weightings may change over time. The percentage of the Fund's portfolio exposed to any single security will vary from time to time as the weightings of the securities within the Fund change. The degree to which components of the Fund represent certain sectors or industries may change over time.

GUIDEMARK® WORLD EX-US FUND

Investment Objective and Principal Investment Strategies

Investment Objective

The investment objective of the GuideMark® World ex-US Fund is to provide capital appreciation over the long term. This objective is fundamental, meaning it cannot be changed without shareholder approval. The investment strategies described below are non-fundamental, meaning they may be changed by action of the Board of Trustees of the Fund without shareholder approval.

Principal Investment Strategies

Under normal circumstances, the Fund invests at least 80% of its assets in equity securities. The Fund invests primarily in equity securities incorporated or traded outside the United States. Generally, the Fund's assets will be invested in securities of companies located in developed countries. The Fund considers developed countries to be those defined by the MSCI World ex-USA Index. The Fund will, under normal circumstances, invest in a minimum of three countries outside of the United States.

The Fund's investments in equity securities may include common stocks, unit stocks, stapled securities, exchange-traded funds ("ETFs") and preferred stocks of companies of any size capitalization. The Fund also may invest in depositary receipts, including American Depositary Receipts ("ADRs") of foreign companies and Global Depositary Receipts ("GDRs"). Depositary receipts are typically issued by a U.S. or foreign bank or trust company and evidence ownership of underlying securities issued by a foreign corporation.

The Fund also may invest in derivatives such as futures, forwards and other similar instruments in order to (i) "equitize" cash balances by gaining exposure to relevant equity markets; and (ii) hedge exposure to foreign currencies. The Fund may engage in currency futures and currency forwards for the purpose of hedging exposures within the Fund to non-dollar-denominated assets. In general, the use of currency derivatives for hedging may reduce the overall risk level of the Fund, albeit at a cost that may lower overall performance. To the extent that derivatives have economic characteristics similar to equity securities, they will be counted as such for purposes of the Fund's 80% investment policy.

The sub-advisor uses a rules-based methodology that emphasizes quantitatively-based stock selection, portfolio construction and efficient implementation. The Fund seeks to capture common sources of active equity returns, including the following factors: value (i.e., how attractively a stock is priced relative to its "fundamentals," such as book value and free cash flow), momentum (i.e., whether a company's share price is trending up or down) and quality (i.e., profitability). The sub-advisor seeks to capitalize on the low correlations in returns across these factors by diversifying exposure to securities selected based on such factors. The sub-advisor may, in its discretion, make changes to its quantitative techniques, or use other quantitative techniques that are based on the sub-advisor's proprietary research.

The sub-advisor constructs the Fund's portfolio by investing in the securities comprising the MSCI World ex-USA Index and adjusting the relative weight of each security based on the security's attractiveness when evaluated based on the factors as described above, subject to the Fund being constrained to long-only positions. Based on the sub-advisor's judgment, the Fund expects that its portfolio will be overweight with respect to certain securities (i.e., the Fund will hold a greater percentage of those securities than the index) and underweight with respect to others (i.e., the Fund will hold a lesser percentage of those securities than the index), and that such weightings may change over time. The percentage of the Fund's portfolio exposed to any single security will vary from time to time as the weightings of the securities within the Fund change. The degree to which components of the Fund represent certain sectors or industries may change over time.

GUIDEMARK® CORE FIXED INCOME FUND

Investment Objective and Principal Investment Strategies

Investment Objective

The investment objective of the GuideMark® Core Fixed Income Fund is to provide current income consistent with low volatility of principal. This objective is fundamental, meaning that it cannot be changed without shareholder approval. The Fund will also seek capital appreciation.

Principal Investment Strategies

Under normal circumstances, the Fund will invest at least 80% of its assets in fixed income securities.

The Fund will primarily invest in fixed income securities that are rated investment grade or better (i.e., rated in one of the four highest rating categories by an NRSRO or determined to be of comparable quality by the Fund's sub-advisor if the security is unrated). The fixed income securities in which the Fund invests may have maturities of any length. The Fund intends to invest in the following types of fixed income securities:

- Obligations issued or guaranteed by the U.S. Federal Government, U.S. Federal agencies or U.S. government sponsored corporations and agencies
- Obligations of U.S. and non-U.S. corporations denominated in U.S. dollars, such as mortgage bonds, convertible and non-convertible notes and debentures, preferred stocks, commercial paper, certificates of deposit and bankers acceptances used by industrial, utility, finance, commercial banking or bank holding company organizations.
- Mortgage-backed and asset-backed securities (including adjustable rate mortgage loans, fixed rate mortgage loans, collateralized mortgage obligations, multiple class mortgage-backed securities, privately issued mortgage-backed securities and stripped mortgage-backed securities).
- Obligations, including the securities of emerging market issuers, denominated in U.S. dollars of international agencies, supranational entities and foreign governments (or their subdivisions or agencies).
- Obligations issued or guaranteed by U.S. local, city and state governments and agencies.
- Zero Coupon, Deferred Interest, Pay-in-Kind and Capital Appreciation bonds.
- Repurchase Agreements & Reverse Repurchase Agreements
- To Be Announced (TBA)/When Issued (WI) Securities.
- Securities offered pursuant to Rule 144A and Commercial Paper defined under Section 4(2) of the Securities Act of 1933.

The Fund may use exchange-traded and over-the-counter derivatives to manage or adjust the risk profile or duration exposure of the Fund, to replace more traditional direct investments, or to obtain exposure to certain markets. Generally, derivatives are financial contracts whose value depends upon, or is derived from, the value of an underlying asset, reference rate, or index, and may relate to, among other things, stocks, bonds, debt obligations, interest rates, currencies or currency exchange rates, and related indexes. The use of these derivatives transactions may allow the Fund to obtain net long or net negative (short) exposure to selected interest rates, durations or credit risks. The derivatives in which the Fund may invest include, but are not limited to, futures contracts (including, but not limited to, interest rate, total return, index and credit default swaps), options (such as interest rate/bond options and options on swaps), and "to-be-announced" securities. The sub-advisor considers various factors, such as availability and cost, in deciding whether, when and to what extent to enter into derivative transactions. The Fund's investments in derivatives will be made in accordance with applicable regulatory requirements and limitations.

The Fund is designed to allow the sub-advisor to invest in the core sectors of the U.S. domestic fixed income market (as defined by the Fund's benchmark index) while seeking to maintain the Fund's duration within a relatively close range to the duration of the Fund's benchmark index. Duration is a measure of the sensitivity of the price of a debt security (or a portfolio of debt securities) to changes in interest rates. The prices of debt securities with shorter durations generally will be less affected by changes in interest rates than the prices of debt securities with longer durations.

The sub-advisor combines top-down views with bottom-up driven research to manage the Fund's assets. Top-down views set by the portfolio management team determine risk targets, sector allocation, duration and yield curve positioning. Sector teams are responsible for credit research and building bottom-up driven sector portfolios that meet the targets set by the portfolio management team.

GUIDEPATH® GROWTH ALLOCATION FUND

Investment Objective and Principal Investment Strategies

Investment Objective

GuidePath® Growth Allocation Fund seeks to maximize total return, consisting of a combination of long-term capital appreciation and current income, while moderating risk and volatility in the portfolio. The Fund's investment objective is non-fundamental and may be changed by the Board of Trustees of the Fund without shareholder approval (although the Fund would provide notice to shareholders regarding any change).

Principal Investment Strategies

The Fund operates as a fund of funds, investing primarily in registered mutual funds, including ETFs. The Advisor believes that investing in Underlying Funds provides the Fund with an efficient means of creating a portfolio that provides investors with indirect exposure to a broad range of securities. By investing in the Fund, you will indirectly bear fees and expenses of the Underlying Funds in addition to the Fund's direct fees and expenses. In order to obtain exposure to certain markets, asset classes or active management styles, the Fund may buy Underlying Funds managed by the Advisor or its affiliates, which, in turn, invest in various securities, including ETFs. The Fund may also invest directly in securities and other exchanged-traded products, such as ETNs.

In seeking to maximize total return, under normal circumstances, the Fund's assets are allocated, either directly or indirectly via the Underlying Funds, into a diversified portfolio of domestic and international equity securities (including ADRs and GDRs) and domestic and international fixed income securities. The intention is to capture broad capital market returns, while seeking to balance the pursuit of maximum total return against the control of risk in the portfolio.

In addition to the general allocation into equity, fixed income and cash equivalent asset classes, the Fund's assets are also typically allocated among a variety of sub-asset classes. The Fund's equity investments typically include, either directly or indirectly via the Underlying Funds, a mix of weightings of larger and smaller capitalization equity securities, growth and value stocks, and equity securities from developed and emerging international markets. The Fund's fixed income investments may be expected to be allocated, either directly or indirectly via the Underlying Funds, among corporate bonds, mortgage-backed or asset-backed securities; securities issued by the U.S. and foreign governments or their agencies and instrumentalities, and to higher-yielding bonds (sometimes referred to as "junk bonds"), including emerging market debt. Typically, a significant portion of the Fund's fixed income allocation will be in non-investment grade fixed income investments with varying maturities.

The Advisor's asset allocation decisions are based on different factors and analytical approaches, derived from asset allocation approaches developed by various research providers and considered by the Advisor in constructing the Fund's portfolio. The research providers' asset allocation approaches typically utilize fundamental and quantitative analysis regarding long-term capital market expectations, the economic outlook, and assumptions regarding risks and returns.

The Fund's asset allocation mix among equity, fixed income and cash equivalent money market securities is intended to generally remain consistent for longer periods of time. Under normal circumstances, the Fund is expected to allocate between 65% and 100% of its assets to equity securities or investments that provide exposure to equity securities. Over time, the asset allocation mix may change as a result of changing capital market assumptions. Under normal market conditions, the Fund is expected to allocate approximately 99% of its assets to equity securities or investments that provide exposure to equity securities and 1% of its assets to fixed income securities or investments that provide exposure to fixed income securities, including cash equivalents. The Fund also may allocate significant assets to international equity markets: up to 45% to developed international markets and up to 35% to emerging markets.

The Fund may invest in Underlying Funds that use derivatives for risk management purposes or as part of their investment strategies. An Underlying Fund may use derivatives to enhance returns, to manage or adjust the risk profile of the Underlying Fund, to replace more traditional direct investments, or to obtain exposure to certain markets.

GUIDEPATH® CONSERVATIVE ALLOCATION FUND

Investment Objective and Principal Investment Strategies

Investment Objective

GuidePath® Conservative Allocation Fund seeks to maximize total return, consisting of a combination of long-term capital appreciation and current income, while moderating risk and volatility in the portfolio. The Fund's investment objective is non-fundamental and may be changed by the Board of Trustees of the Fund without shareholder approval (although the Fund would provide notice to shareholders regarding any change).

Principal Investment Strategies

The Fund operates as a fund of funds, investing primarily in registered mutual funds, including ETFs. The Advisor believes that investing in Underlying Funds provides the Fund with an efficient means of creating a portfolio that provides investors with indirect exposure to a broad range of securities. By investing in the Fund, you will indirectly bear fees and expenses of the Underlying Funds in addition to the Fund's direct fees and expenses. In order to obtain exposure to certain markets, asset classes or active management styles, the Fund may buy Underlying Funds managed by the Advisor or its affiliates, which, in turn, invest in various securities, including ETFs. The Fund may also invest directly in securities and other exchange-traded products, such as ETNs.

In seeking to maximize total return, under normal circumstances, the Fund's assets are allocated, either directly or indirectly via the Underlying Funds, into a diversified portfolio consisting of domestic and international equity securities (including ADRs and GDRs) and domestic and international fixed income securities. The intention is to capture broad capital market returns over the long term, while seeking to balance the pursuit of maximum total return against the control of risk in the portfolio.

In addition to the general strategic allocation into equity, fixed income and cash equivalent asset classes, the Fund's assets are also typically allocated among a variety of sub-asset classes. The Fund's equity investments typically include, either directly or indirectly via the Underlying Funds, a mix of weightings of larger and smaller capitalization equity securities, growth and value stocks, and equity securities from developed and emerging international markets. The Fund's fixed income investments may be expected to be allocated, either directly or indirectly via the Underlying Funds, among corporate bonds, mortgage-backed or asset-backed securities, securities issued by the U.S. and foreign governments or their agencies and instrumentalities, and to higher-yielding bonds (sometimes referred to as "junk bonds"), including emerging market debt. A significant portion of the Fund's fixed income allocation will be in non-investment grade fixed income investments with varying maturities.

The Advisor's asset allocation decisions will be based on different factors and analytical approaches, derived from asset allocation approaches developed by various research providers and considered by the Advisor in constructing the Fund's portfolio. The research providers' asset allocation approaches typically utilize fundamental and quantitative analysis regarding long-term capital market expectations, the economic outlook, and assumptions regarding risks and returns.

Under normal circumstances, the Fund is expected to allocate between 15% and 55% of its assets to equity securities and investments that provide exposure to equity securities and between 45% and 85% of its assets to fixed income securities and investments that provide exposure to fixed income securities. Over time, the asset allocation mix may change as a result of changing capital market assumptions or short-term market opportunities. Under normal market conditions, the Fund is expected to allocate approximately 35% of its assets to equity securities and investments that provide exposure to equity securities and 65% of its assets to fixed income securities and investments that provide exposure to fixed income securities, including cash equivalents. For example, if the Advisor believes that the stock market is undervalued, it may increase the equity allocation, or if the Advisor believes that the stock market is overvalued, it may decrease the equity allocation. Within these ranges, the Advisor has the ability to overweight or underweight certain asset classes in pursuit of increased return or reduced risk in the short to intermediate term. The Fund's portfolio will be rebalanced periodically as a result of asset class performance causing drift away from the targeted asset allocation mix.

The Fund may invest in Underlying Funds that use derivatives for risk management purposes or as part of their investment strategies. Generally, derivatives are financial contracts whose value depends upon, or is derived from, the value of an underlying asset, reference rate, or index, and may relate to stocks, bonds, interest rates, currencies or currency exchange rates, and related indexes. Examples of derivatives that the Underlying Funds may use include options, futures, forward agreements, swap agreements (including, but not limited to, interest rate, total return and credit default swaps), credit-linked securities, equity participation notes and equity-linked notes. An Underlying Fund may use derivatives to earn income and enhance returns, to manage or adjust the risk profile of the Underlying Fund, to replace more traditional direct investments, or to obtain exposure to certain markets.

GUIDEPATH® TACTICAL ALLOCATION FUND

Investment Objective and Principal Investment Strategies

Investment Objective

GuidePath® Tactical Allocation Fund seeks to maximize total return, consisting of a combination of long-term capital appreciation and current income, while moderating risk and volatility in the portfolio. The Fund's investment objective is non-fundamental and may be changed by the Board of Trustees of the Fund without shareholder approval (although the Fund would provide notice to shareholders regarding any change).

Principal Investment Strategies

In seeking to maximize total return, under normal circumstances, the Fund's assets are allocated into a diversified portfolio consisting of domestic and international equity securities (including ADRs and GDRs), domestic and international fixed income securities, ETFs, mutual funds and cash equivalent money market securities. The Fund's percentage allocation to individual securities may range from 0% - 90% of the Fund's assets. The intention is to allow the Advisor broad flexibility to seek to take advantage of shorter-term opportunities to increase returns or to aggressively mitigate risks, through tactical, and potentially frequent, allocation shifts among asset classes.

The asset classes in which the Fund may invest include growth and value stocks, equity securities from developed and emerging international markets, commodity-related securities and domestic and international real estate securities, corporate bonds, mortgage-backed or asset-backed securities, securities issued by the U.S. and foreign governments or their agencies and instrumentalities, and higher-yielding bonds sometimes referred to as "junk bonds"), including emerging market debt. The Fund may invest in debt obligations of any maturity. A significant portion of the Fund's fixed income allocation may be in non-investment grade fixed income investments with varying maturities, but these allocations may vary significantly over time.

The Fund may allocate assets to various fixed income and equity securities and sectors. Using this type of strategy, the Fund seeks to tactically avoid risk by reducing exposure to unattractive sectors at the appropriate times, while also increasing exposure to attractive sectors on a timely basis.

The Fund may invest in Underlying Funds when the Advisor believes such investments will provide the Fund with an efficient means of creating exposure to a broad range of securities. The percentage allocation to Underlying Funds may range from 10% - 100% of the Fund's assets. The Fund may also invest in other exchange-traded products, such as ETNs. The ETFs and ETNs in which the Fund invests include inverse, leveraged, and inverse-leveraged ETFs and ETNs. Inverse ETFs and ETNs are designed to correlate inversely with the performance of an index. Leveraged and inverse-leveraged ETFs and ETNs seek investment results that correspond to two or more times the performance of an index or inverse of the performance of an index, respectively. By investing in the Fund, you will indirectly bear fees and expenses of the Underlying Funds in which the Fund may invest in addition to the Fund's direct fees and expenses. In order to obtain exposure to certain markets, asset classes or active management styles, the Fund may buy Underlying Funds managed by the Advisor or its affiliates, which, in turn, invest in various securities, including ETFs.

The Fund may also invest in Underlying Funds that use alternative strategies and/or use derivatives for risk management purposes or as part of their investment strategies. The alternative strategies that the Underlying Funds may use include, among others, long/short strategies – equity and fixed income, market-neutral strategies, and absolute return/global macro strategies. Generally, derivatives are financial contracts whose value depends upon, or is derived from, the value of an underlying asset, reference rate, or index, and may relate to stocks, bonds, interest rates, currencies or currency exchange rates, and related indexes. Examples of derivatives that the Underlying Funds may use include options, futures, forward agreements, swap agreements (including, but not limited to, interest rate, total return and credit default swaps), credit-linked securities, equity participation notes and equity-linked notes. An Underlying Fund may use derivatives to earn income and enhance returns, to manage or adjust its risk profile, to replace more traditional direct investments, or to obtain exposure to certain markets.

The Advisor's asset allocation decisions will be based on different factors and analytical approaches, including tactical volatility managed asset allocation approaches developed by various research providers selected by the Advisor. The Advisor may rely on a combination of internal and external research in constructing the Fund's portfolio. The asset allocation approaches considered by the Advisor typically utilize fundamental and quantitative analysis regarding capital market expectations, the economic outlook, and assumptions regarding risks and returns. The Advisor seeks to create a portfolio that is optimized to seek the maximum total return, while maintaining diversification and limiting risk and volatility.

The Fund's asset allocation mix among equity, fixed income and cash equivalent money market securities is intended to change frequently over time. The Fund does not have a set target asset allocation mix among equities, fixed income securities and cash equivalent investments. If the Advisor believes that the stock market conditions are unfavorable or overvalued, it may significantly increase the allocation to more defensive asset classes such as fixed income or cash equivalent securities. The Advisor also has broad latitude to allocate assets to equity securities in pursuit of perceived opportunities for additional return. Based on these judgments, the Fund's asset allocation mix may significantly change over time in response to opportunities as they are identified.

GUIDEPATH® ABSOLUTE RETURN ALLOCATION FUND

Investment Objective and Principal Investment Strategies

Investment Objective

GuidePath® Absolute Return Allocation Fund seeks to achieve consistent absolute positive returns over time regardless of the market environment. The Fund's investment objective is non-fundamental and may be changed by the Board of Trustees of the Fund without shareholder approval (although the Fund would provide notice to shareholders regarding any change).

Principal Investment Strategies

The Fund operates as a fund of funds, investing primarily in registered mutual funds, including ETFs. The Advisor believes that investing in Underlying Funds provides the Fund with an efficient means of creating a portfolio that provides investors with indirect exposure to a broad range of securities. By investing in the Fund, you will indirectly bear fees and expenses of the Underlying Funds in addition to the Fund's direct fees and expenses. In order to obtain exposure to certain markets, asset classes or active management styles, the Fund may buy Underlying Funds managed by the Advisor or its affiliates, which, in turn, invest in various securities, including ETFs. The Fund may also invest directly in securities and other exchange-traded products, such as ETNs.

The Advisor's asset allocation decisions will be based on different factors and analytical approaches, derived from absolute return asset allocation approaches developed by various research providers and considered by the Advisor in constructing the Fund's portfolio. The research providers' absolute return asset allocation approaches typically utilize fundamental and quantitative analyses of global market and economic conditions and assumptions regarding risks and returns. The Advisor seeks to create a portfolio that is optimized to seek to achieve consistent absolute positive returns over time regardless of the market environment.

In pursuing the Fund's objective, the Fund invests, either directly or indirectly via the Underlying Funds, in fixed income or equity-oriented investments across global markets, using varying active asset allocation strategies among different security types, asset classes, yield and duration, valuation analyses, and currency exposure considerations.

The Fund may utilize an absolute return asset allocation strategy that builds on a foundation of alternative investments, such as long/short equity funds that seek a modest positive return from equity investments, that attempts to stay insulated from general stock market volatility, combined with opportunistic equity and fixed income investments strategically selected to enhance returns. Using qualitative and quantitative techniques, the Fund's assets may be oriented more or less toward alternative investments, or toward various types of opportunistic investments.

The Fund may invest in Underlying Funds that use alternative strategies, including Underlying Funds that engage in significant use of derivatives for risk management purposes or engage in significant use of derivatives as part of their investment strategies. The alternative strategies that the Underlying Funds may use include, among others, long/short strategies – equity and fixed income, market-neutral strategies, absolute return/global macro strategies, and risk premium strategies, including market risk transfer strategies, alternative (marketplace) lending and real estate, reinsurance and commodity-linked derivatives. Generally, derivatives are financial contracts whose value depends upon, or is derived from, the value of an underlying asset, reference rate, or index, and may relate to stocks, bonds, interest rates, commodities, currencies or currency exchange rates, and related indexes. Examples of derivatives that the Underlying Funds may use include options, futures (including, but not limited to, commodity futures contracts and bitcoin futures contracts) and options thereon, forward agreements, swap agreements (including, but not limited to, interest rate, total return and credit default swaps), credit-linked securities, equity participation notes and equity linked notes. An Underlying Fund may use derivatives to earn income and enhance returns, to manage or adjust the risk profile of the Underlying Fund, to replace more traditional direct investments, or to obtain exposure to certain markets or asset classes, including digital assets such as bitcoin.

Marketplace lending, which is sometimes also referred to as alternative lending, peer-to-peer lending and online lending, is an alternative to more traditional debt financing done through a bank. There are several different models of marketplace lending platforms, but generally, a platform typically matches consumers, small or medium-sized businesses or other types of borrowers with investors (such as private funds in which the Fund may invest) that are interested in gaining investment exposure to the loans made to such borrowers. Such loans may be secured or unsecured. They are not rated by a nationally recognized statistical rating organization ("NRSRO") and may constitute a high-risk and speculative investment.

The Fund may also utilize absolute return asset allocation strategies that allocate assets to various fixed income instruments and sectors using various passive index-oriented ETFs focusing on instruments such as U.S. Government bonds and notes, corporate bonds, bank loans, mortgage-related securities and asset-backed securities, inflation-protected debt securities, corporate bonds of various quality levels and maturity/duration, and cash equivalent investments. Using this type of strategy, the Fund seeks to tactically avoid risk by reducing exposure at the appropriate times, while increasing exposure to attractive sectors on a timely basis.

GUIDEPATH® MULTI-ASSET INCOME ALLOCATION FUND

Investment Objective and Principal Investment Strategies

Investment Objective

GuidePath® Multi-Asset Income Allocation Fund seeks to maximize current income while moderating risk and volatility in the portfolio. As a secondary objective, the Fund seeks capital appreciation. The Fund's investment objectives are non-fundamental and may be changed by the Board of Trustees of the Fund without shareholder approval (although the Fund would provide notice to shareholders regarding any change).

Principal Investment Strategies

The Fund operates as a fund of funds, investing primarily in registered mutual funds (both actively and passively managed) and ETFs. The Advisor believes that investing in Underlying Funds provides the Fund with an efficient means of creating a portfolio that provides investors with indirect exposure to a broad range of asset classes. By investing in the Fund, you will indirectly bear fees and expenses of the Underlying Funds in addition to the Fund's direct fees and expenses. In order to obtain exposure to certain markets, asset classes or active management styles, the Fund may buy Underlying Funds managed by the Advisor or its affiliates, which, in turn, invest in various securities, including ETFs. The Fund may also invest directly in securities and other exchange-traded products, such as ETNs.

The Fund has broad flexibility to allocate its assets among a wide variety of debt and equity securities and REITs. As part of its principal investment strategy or for temporary defensive purposes, any portion of the Fund's assets may also be invested in cash and cash equivalents. The Fund may invest in such instruments directly or indirectly through its investment in Underlying Funds. The Fund's approach is flexible and allows the Advisor to shift the Fund's allocations in response to changing market conditions. As a result, the Fund may at times be invested in a single or multiple asset classes, markets or sectors. The Fund may also take positions in various global currencies and may hold positions in instruments that are denominated in currencies other than the U.S. dollar.

The Advisor's asset allocation decisions are based on different factors and analytical approaches, derived from asset allocation approaches developed by various research providers and considered by the Advisor in constructing the Fund's portfolio. In attempting to achieve the Fund's investment objective, the Advisor monitors and adjusts the Fund's asset allocations as necessary.

Under normal circumstances, the Fund will be expected to allocate between 40% and 80% of its assets to equity securities and investments that provide exposure to equity securities and between 20% to 60% of its assets to fixed income securities and investments that provide exposure to fixed income securities. Over time, the asset allocation mix may change as a result of changing capital market assumptions or short-term market opportunities. Under normal market conditions, the Fund will be expected to allocate approximately 60% of its assets to equity securities and investments that provide exposure to equity securities and 40% of its assets to fixed income securities, including cash equivalents.

The Fund's fixed income allocation may include, but is not limited to, investments made directly or indirectly via the Underlying Funds in debt securities of governments, government agencies and supranational entities, debt securities of corporations, preferred stock, bank loans, convertible securities, mortgage- or asset-backed securities, inflation-linked securities and other securitized or collateralized debt obligations. The Fund's fixed income allocation may also include higher-yielding bonds (sometimes referred to as "junk bonds"), including emerging market debt. It is possible that a significant portion of the Fund's fixed income allocation may be invested, directly or indirectly, in non-investment grade fixed income investments with varying maturities.

The Fund may invest, directly or indirectly, in domestic and international equities (including ADRs and GDRs). The Fund's equity allocation may include investments made directly or indirectly via the Underlying Funds in both small- and large-capitalization companies and both growth and value stocks. The Fund's equity allocation may also include equity securities from emerging international markets, and both domestic and international real estate securities.

The Fund may invest in Underlying Funds that use alternative strategies (e.g., long/short strategies – equity and fixed income, market-neutral strategies, and absolute return/global macro strategies) and/or use derivatives for risk management purposes or as part of their investment strategies. An Underlying Fund may use derivatives to earn income and enhance returns, to manage or adjust the risk and duration exposure profile of the Underlying Fund, to replace more traditional direct investments or to obtain exposure to certain markets, interest rates, sectors or individual issuers. The derivatives used by an Underlying Fund may allow the Underlying Fund to obtain net long or net negative (short) exposures to selected interest rates, countries, duration or credit risks. An Underlying Fund may also use derivatives to hedge or gain exposure to currencies.

The derivative instruments in which the Underlying Funds may take positions include fixed income and/or currency futures, forwards, options, swaps (including, among others, credit default swaps), credit derivatives and similar instruments. The Underlying Funds may enter into currency-related transactions in both developed and emerging markets involving certain derivative instruments, in an attempt to generate total return and manage risk from differences in global short-term interest rates. These instruments may include currency and cross-currency forwards, currency and cross-currency swaps, and currency index futures contracts.

GUIDEPATH® FLEXIBLE INCOME ALLOCATION FUND

Investment Objective and Principal Investment Strategies

Investment Objective

GuidePath® Flexible Income Allocation Fund seeks to provide current income while moderating risk and volatility in the portfolio. As a secondary objective, the Fund seeks capital appreciation. The Fund's investment objectives are non-fundamental and may be changed by the Board of Trustees of the Fund without shareholder approval (although the Fund would provide notice to shareholders regarding any change).

Principal Investment Strategies

The Fund operates as a fund of funds, investing primarily in registered mutual funds (both actively and passively managed) and ETFs. The Advisor believes that investing in Underlying Funds provides the Fund with an efficient means of creating a portfolio that provides investors with indirect exposure to a broad range of fixed income and equity securities. By investing in the Fund, you will indirectly bear fees and expenses of the Underlying Funds in addition to the Fund's direct fees and expenses. In order to obtain exposure to certain markets, asset classes or active management styles, the Fund may buy Underlying Funds managed by the Advisor or its affiliates, which, in turn, invest in various securities, including ETFs. The Fund may also invest directly in securities and other exchange-traded products, such as ETNs.

The Advisor's asset allocation decisions will be based on different factors and analytical approaches, derived from volatility managed and income focused asset allocation approaches developed by various research providers and considered by the Advisor in constructing the Fund's portfolio. The research providers' volatility managed and income focused asset allocation approaches typically utilize fundamental and quantitative analyses of global market and economic conditions and assumptions regarding risks and returns. The Advisor seeks to create a portfolio that is optimized to seek to achieve consistent returns over time regardless of the market environment while also seeking to generate high levels of income.

In pursuing the Fund's objective, the Fund invests, either directly or indirectly via the Underlying Funds, in various types of domestic and international fixed income securities, domestic and international equity securities (including ADRs and GDRs) and cash equivalent money market securities.

The asset classes in which the Fund may invest, either directly or indirectly via the Underlying Funds, include, but are not limited to, debt securities of governments, government agencies and supranational entities, debt securities of corporations, preferred stock, bank loans, convertible securities, mortgage- or asset-backed securities, inflation-linked securities and other securitized or collateralized debt obligations, higher-yielding bonds (sometimes referred to as "junk bonds"), including emerging market debt, dividend-paying securities of small- and large-capitalization companies, growth and value stocks, equity securities from developed and emerging market countries, and both domestic and international real estate securities. The Fund may also take positions in various global currencies and may hold positions in instruments that are denominated in currencies other than the U.S. dollar. It is possible that a significant portion of the Fund's assets may be invested, directly or indirectly, in non-investment grade fixed income investments with varying maturities.

The Fund may allocate assets to passive index-oriented ETFs that provide exposure to various fixed income and equity securities and sectors. Using this type of strategy, the Fund seeks to tactically avoid risk by reducing exposure to unattractive sectors at the appropriate times, while also increasing exposure to attractive sectors on a timely basis. The Fund may also invest in inverse, leveraged, and inverse-leveraged ETFs and ETNs. Inverse ETFs and ETNs are designed to correlate inversely with the performance of an index. Leveraged and inverse-leveraged ETFs and ETNs seek investment results that correspond to two or more times the performance of an index or inverse of the performance of an index, respectively.

The Fund may utilize an asset allocation strategy that builds on a foundation of alternative investments, such as long/short equity funds that seek a modest positive return from equity investments, that attempts to stay insulated from general stock market volatility, combined with opportunistic equity and fixed income investments strategically selected to enhance returns. The Fund's alternative strategies may also include diversified risk premium strategies, including market risk transfer strategies, alternative (marketplace) lending and real estate, reinsurance and commodity-linked derivatives, including, but not limited to, commodity futures contracts and bitcoin futures contracts and options thereon.

Marketplace lending, which is sometimes also referred to as alternative lending, peer-to-peer lending and online lending, is an alternative to more traditional debt financing done through a bank. There are several different models of marketplace lending platforms, but generally, a platform typically matches consumers, small or medium-sized businesses or other types of borrowers with investors (such as private funds in which the Fund may invest) that are interested in gaining investment exposure to the loans made to such borrowers. Such loans may be secured or unsecured. They are not rated by a nationally recognized statistical rating organization ("NRSRO") and may constitute a high-risk and speculative investment.

The Fund's asset allocation mix among fixed income, equity and cash equivalent money market securities is intended to change over time. The Fund does not have a set target asset allocation mix. If the Advisor believes that market conditions are unfavorable or overvalued, it may significantly increase the allocation to more defensive asset classes. The Advisor also has broad latitude to allocate

assets to equity securities in pursuit of perceived opportunities for additional return. Based on these judgments, the Fund's asset allocation mix may significantly change over time in response to opportunities as they are identified.

The Fund may invest in Underlying Funds that use derivatives for risk management purposes or engage in significant use of derivatives as part of their investment strategies. An Underlying Fund may use derivatives to earn income and enhance returns, to manage or adjust the risk and duration exposure profile of the Underlying Fund, to replace more traditional direct investments or to obtain exposure to certain markets, interest rates, sectors or individual issuers. The derivatives used by an Underlying Fund may allow the Underlying Fund to obtain net long or net negative (short) exposures to selected interest rates, countries, duration or credit risks. An Underlying Fund may also use derivatives to hedge or gain exposure to currencies.

The derivative instruments in which the Underlying Funds may take positions include fixed income and/or currency futures, forwards, options, swaps (including, among others, credit default swaps), credit derivatives and similar instruments. The Underlying Funds may enter into currency-related transactions in both developed and emerging markets involving certain derivative instruments, in an attempt to generate total return and manage risk from differences in global short-term interest rates. These instruments may include currency and cross-currency forwards, currency and cross-currency swaps, and currency index futures contracts.

GUIDEPATH® MANAGED FUTURES STRATEGY FUND

Investment Objective and Principal Investment Strategies

Investment Objective

GuidePath® Managed Futures Strategy Fund seeks to generate a positive absolute return over time. The Fund's investment objective is non-fundamental and may be changed by the Board of Trustees of the Fund without shareholder approval (although the Fund would provide notice to shareholders regarding any change).

Principal Investment Strategies

Under normal market conditions, the Fund seeks exposure to various asset classes, which may vary significantly over time but is generally expected to include exposure to equity markets, bond markets, interest rates, commodities, and currencies. The sub-advisor uses proprietary quantitative models to identify price trends in equity, fixed income, currency and commodity instruments across time periods of various lengths. The sub-advisor believes that asset prices may show persistent trading behavior due to a number of behavioral biases among market participants as well as certain risk-management policies that will identify assets to purchase in upward-trending markets and identify assets to sell in downward-trending markets.

Although the Fund seeks exposure across a variety of asset classes, it may emphasize one or two of the asset classes or a limited number of exposures within an asset class. There are no geographic limits on the asset class exposures and there is great flexibility in looking for investments around the globe, including in emerging markets. The Fund may have both "short" and "long" exposures within an asset class based upon potential opportunities. A "short" exposure will benefit when the underlying asset class decreases in price. A "long" exposure will benefit when the underlying asset class increases in price.

The Fund expects to pursue its investment strategies by making extensive use of a variety of derivative instruments, including futures contracts, forward currency contracts and swaps. A futures contract is a standard binding agreement to buy or sell a specified quantity of an underlying reference asset, such as a specific security, currency or commodity, at a specified price at a specified later date. A forward currency contract involves an obligation to purchase or sell a specific non-U.S. currency in exchange for another currency, which may be U.S. dollars, at a future date, which may be any fixed number of days from the date of the contract agreed upon by the parties, at a price set at the time of the contract. Generally, swap agreements are contracts between the Fund and another party (the swap counterparty) involving the exchange of payments on specified terms over periods ranging from a few days to multiple years. The Fund lends its portfolio securities to seek to generate additional income.

The Fund may also invest in ETFs or ETNs through which the Fund can participate in the performance of one or more asset classes.

In connection with the Fund's managed futures strategy, the Fund's portfolio may be concentrated in the financial services industry, which means the Fund may invest more than 25% of its total assets in securities and other obligations (for example, bank certificates of deposit, repurchase agreements and time deposits) of issuers in such industry. A significant portion of the assets of the Fund may be invested directly or indirectly in money market instruments, which may include, but are not limited to, U.S. Government securities, U.S. government agency securities, short-term fixed income securities, overnight and/or fixed term repurchase agreements, money market mutual fund shares, and cash and cash equivalents with one year or less term to maturity. These cash or cash equivalent holdings serve as collateral for certain of the Fund's derivatives positions.

As a result of the Fund's use of derivatives, the Fund may have highly leveraged exposure to one or more asset classes at times. The 1940 Act and the rules and interpretations thereunder impose certain limitations on the Fund's ability to use leverage; however, the Fund is not subject to any additional limitations on its net long and short exposures. For example, the Fund, on average, could hold instruments that provide three to four times the net return (positive or negative) of an unleveraged investment in the equities, bonds, interest rates, commodities, or currencies underlying such instruments. When taking into account derivative instruments and instruments with a maturity of one year or less at the time of acquisition, the Fund's strategy will result in frequent portfolio trading and high portfolio turnover (typically greater than 300% per year). The Advisor expects the Fund's net asset value over short-term periods to be volatile because of the significant use of instruments that have a leveraging effect. Volatility is a statistical measurement of the dispersion of returns of a security or fund or index, as measured by the annualized standard deviation of its returns. Higher volatility generally indicates higher risk. The Fund lends its portfolio securities to seek to generate additional income.

Although the Fund does not intend to invest in physical commodities directly, the Fund expects to obtain investment exposure to commodities and commodity related derivatives by investing in the Subsidiary. Through the Subsidiary, the Fund may invest in "commodity-linked" or "commodity index-linked" investments such as commodity futures contracts and commodity swap agreements. To the extent the Fund invests through the Subsidiary, the Fund will comply with the provisions of the Investment Company Act of 1940, as amended, governing investment policies and capital structure and leverage on an aggregate basis with the Subsidiary.

GUIDEPATH® CONSERVATIVE INCOME FUND

Investment Objective and Principal Investment Strategies

Investment Objective

GuidePath® Conservative Income Fund (the "Fund") seeks to generate current income. As a secondary objective, the Fund seeks capital preservation. The Fund's investment objectives are non-fundamental and may be changed by the Board of Trustees of the Fund without shareholder approval (although the Fund would provide notice to shareholders regarding any change).

Principal Investment Strategies

The Fund invests primarily in a portfolio of actively and passively managed registered mutual funds and exchange-traded funds ("ETFs"), in addition to direct investments. The funds in which the Fund may invest are referred to herein as the "Underlying Funds." AssetMark, Inc. believes that investing in Underlying Funds provides the Fund with an efficient means of creating a portfolio that provides investors with indirect exposure to a broad range of investments. By investing in the Fund, you will indirectly bear fees and expenses of the Underlying Funds in addition to the Fund's direct fees and expenses. In order to obtain exposure to certain markets, asset classes or active management styles, the Fund may buy Underlying Funds managed by the Advisor or its affiliates, which, in turn, invest in various securities, including ETFs. The Fund may also invest directly in securities and other exchange-traded products, such as exchange-traded notes ("ETNs").

Under normal circumstances, the Fund will make investments in fixed income securities, including cash equivalents, that primarily have a maturity that is between 0 and 5 years. The asset classes in which the Fund may invest, either directly or indirectly via the Underlying Funds, include, but are not limited to, debt securities of governments, government agencies and supranational entities, debt securities of corporations, preferred stock, bank loans, convertible securities, mortgage- or asset-backed securities, inflation-linked securities and other securitized or collateralized debt obligations and higher-yielding bonds (sometimes referred to as "junk bonds"), including emerging market debt. The Fund may also take positions in various global currencies and may hold positions in instruments that are denominated in currencies other than the U.S. dollar. In pursuit of the Fund's secondary investment objective of capital preservation, the Fund expects under normal circumstances to invest a significant portion of its assets in cash and cash equivalents, including by investing approximately 25% to 50% of the Fund's total assets in money market funds.

In selecting debt securities for the Fund, the Advisor develops an outlook for credit markets, interest rates, currency exchange rates and the economy, analyzes individual credit and prepayment risks, and uses other security selection techniques. The proportion of the Fund's assets committed to investment in securities with particular characteristics (such as quality, sector, interest rate or maturity) varies based on the Advisor's outlook for the U.S. economy and the economies of other countries in the world, the financial markets and other factors.

The Fund may shift its investments from one asset class to another based on the Advisor's analysis of the best opportunities for the Fund's portfolio in a given market. The Fund may invest up to 20% of its total assets in bonds rated below investment grade. The Fund may invest up to 20% of its total assets in securities denominated in foreign currencies and may invest without limit in U.S. dollar-denominated securities of foreign issuers.

The Fund's asset allocation mix may change periodically over time. The Fund does not have a set target asset allocation mix. If the Advisor believes that market conditions are unfavorable or overvalued, it may significantly increase the allocation to more defensive asset classes. Based on these judgments, the Fund's asset allocation mix may significantly change over time in response to opportunities as they are identified. In certain circumstances the Fund may be fully invested in cash equivalents securities for an extended period of time.

The Fund may invest in Underlying Funds that use derivatives for risk management purposes or as part of their investment strategies. Generally, derivatives are financial contracts whose value depends upon, or is derived from, the value of an underlying asset, reference rate, or index, and may relate to, among other things, stocks, bonds, debt obligations, interest rates, currencies or currency exchange rates, and related indexes. Examples of derivatives that the Underlying Funds may use include options, futures, forward agreements, swap agreements (including, but not limited to, interest rate, total return and credit default swaps), credit-linked securities, equity participation notes and equity-linked notes. An Underlying Fund may use derivatives to earn income and enhance returns, to manage or adjust the risk and duration exposure profile of the Underlying Fund, to replace more traditional direct investments or to obtain exposure to certain markets, interest rates, sectors or individual issuers. The derivatives used by an Underlying Fund may allow the Underlying Fund to obtain net long or net negative (short) exposures to selected interest rates, countries, duration or credit risks. An Underlying Fund may also use derivatives to hedge or gain exposure to currencies.

GUIDEPATH® INCOME FUND

Investment Objective and Principal Investment Strategies

Investment Objective

GuidePath® Income Fund (the "Fund") seeks to generate current income. The Fund's investment objective is non-fundamental and may be changed by the Board of Trustees of the Fund without shareholder approval (although the Fund would provide notice to shareholders regarding any change).

Principal Investment Strategies

The Fund invests primarily in a portfolio of actively and passively managed registered mutual funds, exchange-traded funds ("ETFs"), and closed-end funds, in addition to direct investments in securities and certain derivatives. The funds in which the Fund may invest are referred to herein as the "Underlying Funds." AssetMark, Inc. ("AssetMark" or the "Advisor") believes that investing in Underlying Funds provides the Fund with an efficient means of creating a portfolio that provides investors with indirect exposure to a broad range of investments. By investing in the Fund, you will indirectly bear fees and expenses of the Underlying Funds in addition to the Fund's direct fees and expenses. In order to obtain exposure to certain markets, asset classes or active management styles, the Fund may buy Underlying Funds managed by the Advisor or its affiliates, which, in turn, invest in various securities, including ETFs. The Fund may also invest directly in securities and other exchange-traded products, such as exchange-traded notes ("ETNs").

The Advisor's asset allocation decisions will be based on different factors and analytical approaches, derived from volatility-managed and income-focused asset allocation approaches. These approaches typically utilize fundamental and quantitative analyses of global market and economic conditions and assumptions regarding risks and returns. The Advisor seeks to create a portfolio that is optimized to seek high total return and income, managed to contain the potential magnitude of drawdowns in high volatility markets. The Fund may invest up to 20% of its total assets in securities denominated in foreign currencies and may invest without limit in U.S. dollar-denominated securities of foreign issuers.

In pursuing the Fund's objective, the Fund invests, either directly or indirectly via the Underlying Funds, in various types of domestic and international fixed income securities, domestic and international equity securities (including American Depositary Receipts ("ADRs") and Global Depositary Receipts ("GDRs")) and cash equivalent money market securities. The Fund invests in fixed income securities that primarily have a maturity that is between 1 and 10 years and are rated BBB- or higher, or are unrated and deemed to be of comparable quality by the Advisor; provided, however, that the Fund may invest up to 50% of its total assets in bonds rated below investment grade. Under normal circumstances, the Fund's portfolio will have an average duration of 2 to 5 years. In some instances, the Fund's average duration may exceed this range but is not expected to exceed that of the Bloomberg US Aggregate Bond Index. Duration is a measurement of price sensitivity to interest rate changes.

The asset classes in which the Fund may invest, either directly or indirectly via the Underlying Funds, include, but are not limited to, debt securities of governments, government agencies and supranational entities, debt securities of corporations, bank loans, convertible securities, mortgage- or asset-backed securities, inflation-linked securities and other securitized or collateralized debt obligations, higher-yielding bonds (sometimes referred to as "junk bonds"), including emerging market debt, preferred stock, dividend-paying securities of small- and large-capitalization companies, business development companies ("BDCs"), publicly traded real estate investment trusts ("REITs"), non-traded unregistered REITs, ETFs and pooled investment funds including private investment funds that are not registered under the 1940 Act ("private funds") that provide exposure to pools of whole loans, including those sourced through peer-to-peer or marketplace lending platforms.

Marketplace lending, which is sometimes also referred to as alternative lending, peer-to-peer lending and online lending, is an alternative to more traditional debt financing done through a bank. There are several different models of marketplace lending platforms, but generally, a platform typically matches consumers, small or medium-sized businesses or other types of borrowers with investors (such as private funds in which the Fund may invest) that are interested in gaining investment exposure to the loans made to such borrowers. Such loans may be secured or unsecured. They are not rated by a nationally recognized statistical rating organization ("NRSRO") and may constitute a high-risk and speculative investment.

The Fund may also take positions in various global currencies and may hold positions in instruments that are denominated in currencies other than the U.S. dollar. Under normal circumstances, the Fund will make investments in fixed income securities that primarily have a maturity that is between 1 and 10 years.

In selecting debt securities for the Fund, the Advisor develops an outlook for credit markets, interest rates, currency exchange rates and the economy, analyzes individual credit and prepayment risks, and uses other security selection techniques. The proportion of the Fund's assets committed to investment in securities with particular characteristics (such as quality, sector, interest rate or maturity) varies based on the Advisor's outlook for the U.S. economy and the economies of other countries in the world, the financial markets and other factors.

The Fund may allocate assets to ETFs that provide exposure to various fixed income and equity securities and sectors. Using this type of strategy, the Fund seeks to tactically avoid risk by reducing exposure to unattractive sectors at the appropriate times, while also

increasing exposure to attractive sectors on a timely basis. The ETFs in which the Fund may invest include those that invest primarily in senior bank loans (also referred to as leveraged loans).

The Fund may also invest in inverse, leveraged, and inverse-leveraged ETFs and ETNs. Inverse ETFs and ETNs are designed to correlate inversely with the performance of an index. Leveraged and inverse-leveraged ETFs and ETNs seek investment results that correspond to two or more times the performance of an index or inverse of the performance of an index, respectively.

The Fund may engage in a strategy of purchasing and selling (writing) call and put options on indexes or ETFs (hereafter referred to as "call options" and "put options"). The writer of a call option receives cash (the "premium") from the purchaser. In return, the purchaser of a call option has the right to any appreciation in the value of the underlying index or ETF over a fixed price (the "exercise price") on a certain date in the future (the "expiration date"). If the purchaser does not exercise the option, the writer of the option retains the premium. If the purchaser exercises the option, the writer of the option pays the purchaser the difference between the value of the underlying index or ETF and the exercise price of the option.

The value of a call option generally increases as the prices of the stocks constituting the underlying index or ETF increase, and decreases as those stocks decrease in price. Conversely, the value of a put option generally increases as the prices of the stocks constituting the underlying index or ETF decrease, and decreases as those stocks increase in price. The premium, the exercise price and the value of the underlying index or ETF will determine the gain or loss realized by the Fund on a written or purchased option. When the Fund has written an option, it generally can repurchase the option prior to the expiration date, ending its obligation. In such case, the difference between the cost of repurchasing the option and the premium received will determine the gain or loss realized by the Fund. While writing call options may reduce the Fund's volatility and provide a source of steady cash flow, it may also reduce the Fund's ability to profit from increases in the value of the underlying index or ETF.

Using the proceeds from its written call options, the Fund may buy put options in an attempt to hedge against a significant market decline in the underlying index or ETF that may occur over a short period of time. In addition, the Fund may write call options or put options on the underlying indexes of the ETFs in which the Fund is invested.

The Fund may invest in Underlying Funds that use derivatives for risk management purposes or as part of their investment strategies. Generally, derivatives are financial contracts whose value depends upon, or is derived from, the value of an underlying asset, reference rate, or index, and may relate to, among other things, stocks, bonds, debt obligations, interest rates, currencies or currency exchange rates, and related indexes. Examples of derivatives that the Underlying Funds may use include options, futures, forward agreements, swap agreements (including, but not limited to, interest rate, total return and credit default swaps), credit-linked securities, equity participation notes and equity-linked notes. An Underlying Fund may use derivatives to earn income and enhance returns, to manage or adjust the risk and duration exposure profile of the Underlying Fund, to replace more traditional direct investments or to obtain exposure to certain markets, interest rates, sectors or individual issuers. The derivatives used by an Underlying Fund may allow the Underlying Fund to obtain net long or net negative (short) exposures to selected interest rates, countries, duration or credit risks. An Underlying Fund may also use derivatives to hedge or gain exposure to currencies. The Fund may also invest directly in futures contracts. It is anticipated that the Fund may have net economic leverage of up to 30% of the Fund's total assets through its investments in closed-end funds, leveraged ETFs and ETNs, and certain derivatives, such as options and futures contracts.

The Fund's asset allocation mix among equity, fixed income and cash equivalent money market securities is intended to change frequently over time. The Fund does not have a set target asset allocation mix among equities, fixed income securities and cash equivalent investments. If the Advisor believes that the stock market conditions are unfavorable or overvalued, it may significantly increase the allocation to more defensive asset classes such as fixed income or cash equivalent securities. The Advisor also has broad latitude to allocate assets to equity securities in pursuit of perceived opportunities for additional return. Based on these judgments, the Fund's asset allocation mix may significantly change over time in response to opportunities as they are identified. In certain circumstances the Fund may be fully invested in cash equivalents securities for an extended period of time.

GUIDEPATH® GROWTH AND INCOME FUND

Investment Objective and Principal Investment Strategies

Investment Objective

GuidePath® Growth and Income Fund (the "Fund") seeks capital appreciation. As a secondary objective, the Fund seeks to generate current income. The Fund's investment objectives are non-fundamental and may be changed by the Board of Trustees of the Fund without shareholder approval (although the Fund would provide notice to shareholders regarding any change).

Principal Investment Strategies

The Fund invests primarily in a portfolio of actively and passively managed registered mutual funds, exchange-traded funds ("ETFs"), closed-end funds and business development companies ("BDCs"), in addition to direct investments. The funds in which the Fund may invest are referred to herein as the "Underlying Funds." AssetMark, Inc. ("AssetMark" or the "Advisor") believes that investing in Underlying Funds provides the Fund with an efficient means of creating a portfolio that provides investors with indirect exposure to a broad range of investments. By investing in the Fund, you will indirectly bear fees and expenses of the Underlying Funds in addition to the Fund's direct fees and expenses. In order to obtain exposure to certain markets, asset classes or active management styles, the Fund may buy Underlying Funds managed by the Advisor or its affiliates, which, in turn, invest in various securities, including ETFs. The Fund may also invest directly in securities and other exchange-traded products, such as exchange-traded notes ("ETNs").

The Advisor may invest in securities of companies of various market capitalizations. The Fund considers "large capitalization companies" to be companies, at the time of purchase, whose market capitalizations are within the range of the market capitalizations in the Russell $1000^{\$}$ Index. The Fund considers "small-to-medium capitalization companies" to be companies, at the time of purchase, whose market capitalizations are within the range of the market capitalizations in the Russell 2500^{TM} Index.

The Advisor's asset allocation decisions will be based on different factors and analytical approaches, derived from volatility-managed and income-focused asset allocation approaches. These approaches typically utilize fundamental and quantitative analyses of global market and economic conditions and assumptions regarding risks and returns. The Advisor seeks to create a portfolio that is optimized to seek high total return and income, managed to contain the potential magnitude of drawdowns in high volatility markets.

In pursuing the Fund's objective, the Fund invests, either directly or indirectly via the Underlying Funds, in various types of domestic and international fixed income securities, domestic and international equity securities (including American Depositary Receipts ("ADRs")) and Global Depositary Receipts ("GDRs")) and cash equivalent money market securities.

The asset classes in which the Fund may invest, either directly or indirectly via the Underlying Funds, include, but are not limited to, debt securities of governments, government agencies and supranational entities, debt securities of corporations, bank loans, convertible securities, mortgage- or asset-backed securities, inflation-linked securities and other securitized or collateralized debt obligations and higher-yielding bonds (sometimes referred to as "junk bonds"), including emerging market debt. The Fund may invest in debt securities of any maturity or quality. The Fund may invest in equity securities which include domestic and foreign common and preferred stock, convertible debt securities, ADRs, business development companies ("BDCs"), Master Limited Partnerships ("MLPs"), publicly traded real estate investment trusts ("REITs"), non-traded unregistered REITs, ETFs and pooled investment funds including private investment funds that are not registered under the 1940 Act ("private funds") that provide exposure to pools of whole loans, including those sourced through peer-to-peer or marketplace lending platforms.

Marketplace lending, which is sometimes also referred to as alternative lending, peer-to-peer lending and online lending, is an alternative to more traditional debt financing done through a bank. There are several different models of marketplace lending platforms, but generally, a platform typically matches consumers, small or medium-sized businesses or other types of borrowers with investors (such as private funds in which the Fund may invest) that are interested in gaining investment exposure to the loans made to such borrowers. Such loans may be secured or unsecured. They are not rated by a nationally recognized statistical rating organization ("NRSRO") and may constitute a high-risk and speculative investment.

MLPs are businesses organized as limited partnerships that trade their proportionate shares of the partnership (units) on a public exchange. MLPs are required to pay out most or all of their earnings in distributions. The Fund may invest up to 30% of its total assets in securities denominated in foreign currencies and may invest without limit in U.S. dollar-denominated securities of foreign issuers.

In selecting debt securities for the Fund, the Advisor develops an outlook for credit markets, interest rates, currency exchange rates and the economy, analyzes individual credit and prepayment risks, and uses other security selection techniques. The proportion of the Fund's assets committed to investment in securities with particular characteristics (such as quality, sector, interest rate or maturity) varies based on the Advisor's outlook for the U.S. economy and the economies of other countries in the world, the financial markets and other factors.

The Fund may allocate assets to ETFs that provide exposure to various fixed income and equity securities and sectors. Using this type of strategy, the Fund seeks to tactically avoid risk by reducing exposure to unattractive sectors at the appropriate times, while also increasing exposure to attractive sectors on a timely basis. The Fund may also invest in inverse, leveraged, and inverse-leveraged ETFs and ETNs. Inverse ETFs and ETNs are designed to correlate inversely with the performance of an index. Leveraged and

inverse-leveraged ETFs and ETNs seek investment results that correspond to two or more times the performance of an index or inverse of the performance of an index, respectively.

The Fund may, at the discretion of the Advisor, engage in a strategy of purchasing and selling (writing) call and put options on indexes or ETFs (hereafter referred to as "call options" and "put options"). The writer of a call option receives cash (the "premium") from the purchaser. In return, the purchaser of a call option has the right to any appreciation in the value of the underlying index or ETF over a fixed price (the "exercise price") on a certain date in the future (the "expiration date"). If the purchaser does not exercise the option, the writer of the option retains the premium. If the purchaser exercises the option, the writer of the option pays the purchaser the difference between the value of the underlying index or ETF and the exercise price of the option.

The value of a call option generally increases as the price of the stocks constituting the underlying index or ETF increase, and decreases as those stocks decrease in price. Conversely, the value of a put option generally increases as the prices of the stocks constituting the underlying index or ETF decrease, and decreases as those stocks increase in price. The premium, the exercise price and the value of the underlying index or ETF will determine the gain or loss realized by the Fund on a written or purchased option. When the Fund has written an option, it generally can repurchase the option prior to the expiration date, ending its obligation. In such case, the difference between the cost of repurchasing the option and the premium received will determine the gain or loss realized by the Fund. While writing call options may reduce the Fund's volatility and provide a source of steady cash flow, it may also reduce the Fund's ability to profit from increases in the value of the underlying index or ETF.

Using the proceeds from its written call options, the Fund may buy put options in an attempt to hedge against a significant market decline in the underlying index or ETF that may occur over a short period of time. In addition, the Fund may write call options or put options on the underlying indexes of the ETFs in which the Fund is invested.

The Fund may invest in Underlying Funds that use derivatives for risk management purposes or as part of their investment strategies. Generally, derivatives are financial contracts whose value depends upon, or is derived from, the value of an underlying asset, reference rate, or index, and may relate to, among other things, stocks, bonds, debt obligations, interest rates, currencies or currency exchange rates, and related indexes. Examples of derivatives that the Underlying Funds may use include options, futures, forward agreements, swap agreements (including, but not limited to, interest rate, total return and credit default swaps), credit-linked securities, equity participation notes and equity-linked notes. An Underlying Fund may use derivatives to earn income and enhance returns, to manage or adjust the risk and duration exposure profile of the Underlying Fund, to replace more traditional direct investments or to obtain exposure to certain markets, interest rates, sectors or individual issuers. The derivatives used by an Underlying Fund may allow the Underlying Fund to obtain net long or net negative (short) exposures to selected interest rates, countries, duration or credit risks. An Underlying Fund may also use derivatives to hedge or gain exposure to currencies. The Fund may also invest directly in futures contracts. The Fund may, at the discretion of the Advisor, use futures contracts as a means to implement a volatility-managed strategy. The Fund's volatility targeting component attempts to balance upside return potential during periods of relative market stability while seeking to mitigate losses during periods of heightened market volatility. It is anticipated that the Fund may have net economic leverage of up to 30% of the Fund's total assets through its investments in closed-end funds, leveraged ETFs and ETNs, and certain derivatives, such as options and futures contracts.

The Fund's asset allocation mix among equity, fixed income and cash equivalent money market securities is intended to change frequently over time. The Fund does not have a set target asset allocation mix among equities, fixed income securities and cash equivalent investments. If the Advisor believes that the stock market conditions are unfavorable or overvalued, it may significantly increase the allocation to more defensive asset classes such as fixed income or cash equivalent securities. The Advisor also has broad latitude to allocate assets to equity securities in pursuit of perceived opportunities for additional return. Based on these judgments, the Fund's asset allocation mix may significantly change over time in response to opportunities as they are identified. In certain circumstances the Fund may be substantially or fully invested in cash equivalent securities for an extended period of time.

FURTHER DETAILS ABOUT THE FUNDS

Cash and Short-Term Investments. Each Fund may from time to time have a portion of its assets invested in money market mutual funds, cash and short-term, high-quality money market investments. The Funds may invest in money market investments while waiting to invest cash received from purchases of Fund shares, the sale of portfolio securities or other sources. Money market investments purchased by a Fund will be rated in one of the four highest ratings categories by an NRSRO. Under normal circumstances, each Fund may hold cash or money market securities such as money market mutual funds, commercial paper, certificates of deposit, demand and time deposits and banker's acceptances, U.S. Government securities (such as U.S. Treasury obligations) and repurchase agreements. The Funds may also hold cash in a money market deposit account at U.S. Bank, N.A, the Funds' custodian. In rising markets, holding cash or cash equivalents will negatively affect a Fund's performance relative to its benchmark.

Investments in Other Investment Companies and Exchange-Traded Funds. Each Fund may invest in other investment companies (including business development companies), ETFs and similarly structured pooled investments for the purpose of gaining exposure to certain markets while maintaining liquidity. A Fund's investments in shares of other investment companies (including certain ETFs) are limited by the federal securities laws and regulations governing mutual funds. The Fund's investments in securities of other investment companies, including ETFs, may result in the duplication of certain fees and expenses.

Ordinarily, the 1940 Act prohibits a mutual fund from buying more than 3% of the shares of any other single mutual fund, investing more than 5% of its assets in any other single mutual fund, or investing more than 10% of its assets in other mutual funds generally. However, GPS Funds I and GPS Funds II (each a "Trust" and, together, the "Trusts") may rely on provisions of the 1940 Act and applicable rules, regulations and SEC guidance thereunder, including Rule 12d1-4, that permit a Fund to invest in other investment companies beyond statutory limitations, subject to certain terms and conditions.

Liquidity of Investments. Adverse market developments or unfavorable investor perceptions may cause the securities held by an Underlying Fund, or the Underlying Fund itself, to become less liquid. When there is no willing buyer and investments cannot be readily sold at the desired time or price, a Fund or an Underlying Fund may have to accept a lower price or may not be able to sell the security at all. An inability to sell a security can adversely affect a Fund's or an Underlying Fund's value or prevent a Fund or an Underlying Fund from being able to take advantage of other investment opportunities. Additionally, in order to meet redemption requests, a Fund or an Underlying Fund may be forced to sell liquid securities at an unfavorable time and in unfavorable conditions causing a loss to the Fund or Underlying Fund.

Proprietary Methodologies. GSAM and its affiliates may manage, develop, own and operate stock and other indexes which are based on the same, or substantially similar, proprietary rules-based methodologies ("Proprietary Methodologies") as those that are used to manage the GuideMark® Large Cap Core Fund, GuideMark® Emerging Markets Fund, GuideMark® Small/Mid Cap Core Fund and GuideMark® World ex-US Fund. Changes to the Proprietary Methodologies are subject to certain internal approvals that may delay the implementation of such changes for a Fund. GSAM also may, in its discretion, make investment decisions based on market or other events that deviate from the Proprietary Methodologies.

Contractual Arrangements. The Trusts enter into contractual arrangements with various parties (collectively, "service providers"), including, among others, the Advisor, sub-advisor, custodian, fund administrator, fund accountant and shareholder servicing agents, transfer agent and distributor, who provide services to the Funds. Shareholders are not parties to, or intended (or "third-party") beneficiaries of, any of those contractual arrangements, and those contractual arrangements are not intended to create in any individual shareholder or group of shareholders any right to enforce them against the service providers or to seek any remedy under them against the service providers, either directly or on behalf of a Trust.

This Prospectus provides information concerning the Trusts and the Funds that you should consider in determining whether to purchase shares of the Funds. Neither this Prospectus, nor the related Statement of Additional Information, is intended, or should be read, to be or to give rise to an agreement or contract between the Trusts or the Funds and any shareholder, or to give rise to any rights to any shareholder or other person other than any rights under federal or state law that may not be waived.

MORE INFORMATION ABOUT THE PRINCIPAL RISKS OF INVESTMENT

Mutual funds, using professional investment managers, invest shareholders' money in securities. As all investment securities are subject to inherent market risks and fluctuations in value due to earnings, economic and political conditions and other factors, no Fund can give any assurance that its investment objective will be achieved. Because the value of your investment in a Fund will fluctuate, there is also a risk that you may lose money.

The alphabetized table below, and the descriptions that follow, describe the principal risks of investing in the Funds. These risks could adversely affect the net asset value and total return of a Fund and your investment. For purposes of this section, the term "Fund" should be read to mean the Funds and the Underlying Funds.

, , , , , , , , , , , , , , , , , , ,	GuideMark® Large Cap	GuideMark® Emerging	GuideMark® Small/Mid	GuideMark® World
• Applicable — Not Applicable	Core <u>Fund</u>	Markets Fund	Cap Core <u>Fund</u>	ex-US Fund
Alternative Strategies Risk	_	_	_	_
Bitcoin Investments Risk	_	_	_	_
Bitcoin Market Volatility Risk	_	_	_	_
Business Development Company Risk	_	_	_	
Closed-End Fund Risk	_	_	_	_
Collateralized Debt Obligations Risk	_	_	_	_
Commodities Risk Convertible Securities Risk	_	_	_	
Credit Risk				
Debt/Fixed Income Securities Risk				
Derivatives Risk	•	•	•	•
Emerging Markets Risk	_	•	_	_
Equity Risk	•	•	•	•
Exchange-Traded Funds Risk	_	•	_	•
Exchange-Traded Notes Risk	_	_	_	
Extension Risk	_	_	_	_
Focus Risk	_	_	_	_
Foreign Exchange Trading Risk	_	_	_	_
Foreign Securities Risk	_	•	_	•
Fund of Funds Risk Growth Investment Risk	<u>-</u>	_	<u>-</u>	_
High-Yield Debt Securities Risk	_	_	_	_
Inflation-Indexed Securities Risk				
Inflation-Linked Securities Risk	_	_	_	
Information Technology Sector Risk	•	_	_	_
Insurance-Linked Securities Risk	_	_	_	_
Interest Rate Risk	_	_	_	_
Investments in Underlying Funds Risk	_	_	_	_
Leverage Risk	_	_	_	_
Leveraged and Inverse ETF/ETN Risk	_	_	_	_
Liquidity Risk Loan Risk	_	•	•	•
Management Risk	•	•	-	_
Market Risk	•	•	•	
Marketplace Loan Risk	_	_	_	
Master Limited Partnership Risk	_	_	_	_
Maturity Risk	_	_	_	_
Money Market Funds Risk	_	_	_	_
Mortgage- and Asset-Backed Securities Risk	_	_	_	_
Municipal Securities Risk	_	_	_	
Non-U.S. Government Obligations Risk Options Risk				
Portfolio Turnover Risk	_		_	
Preferred Stock Risk	_	_	_	_
Private Funds Risk	_	_	_	_
Quantitative Investment Techniques Risk	•	•	•	•
Real Estate Risk	_	_	_	_
Regional Risk	_	•	_	_
Securities Lending Risk	•	•	•	•
Senior Loan Risk Short Position Risk	_	_	_	
Small and Medium Capitalization Company Risk		_	-	_
Subordinated Real Estate Loan Risk	_	_	_	_
Tax Risk – Inflated-Index Securities	_	_	_	_
Tax Risk –Investment in Commodities	_	_	_	_
U.S. Government Agency Obligations Risk	_	_	_	_
Valuation Risk	_	_	_	_
Value Investment Risk	•	•	•	•
Variable Rate Securities Risk	_	_	_	_
Wholly-Owned Subsidiary Risk	_	_	_	_

Applicable Not Applicable	GuideMark® Core Fixed Income	GuidePath® Growth Allocation	GuidePath® Conservative Allocation
— Not Applicable	<u>Fund</u>	Fund	<u>Fund</u>
Alternative Strategies Risk Bitcoin Investments Risk	_	_	_
Bitcoin Market Volatility Risk	_	_	_
Business Development Company Risk			
Closed-End Fund Risk	_	_	_
Collateralized Debt Obligations Risk	•	_	_
Commodities Risk	_	_	_
Convertible Securities Risk	_	_	_
Credit Risk	•	•	•
Debt/Fixed Income Securities Risk	•	•	•
Derivatives Risk	•	•	•
Emerging Markets Risk	_	•	•
Equity Risk	_	-	_
Exchange-Traded Funds Risk Exchange-Traded Notes Risk		_	_
Extension Risk	•		
Focus Risk	_	_	_
Foreign Exchange Trading Risk	_	•	•
Foreign Securities Risk	_	•	•
Fund of Funds Risk	_	•	•
Growth Investment Risk	_	•	•
High-Yield Debt Securities Risk	_	•	•
Inflation-Indexed Securities Risk	•	_	_
Inflation-Linked Securities Risk	_	_	_
Information Technology Sector Risk	_	_	_
Insurance-Linked Securities Risk Interest Rate Risk	-	-	-
Investments in Underlying Funds Risk	_	_	_
Leverage Risk	_	_	_
Leveraged and Inverse ETF/ETN Risk	_	_	_
Liquidity Risk	•	_	_
Loan Risk	_	_	_
Management Risk	•	•	•
Market Risk	•	•	•
Marketplace Loan Risk	_	_	_
Master Limited Partnership Risk	_	_	_
Maturity Risk	•	_	_
Money Market Funds Risk Mortgage- and Asset-Backed Securities Risk	-	•	•
Municipal Securities Risk	_	_	_
Non-U.S. Government Obligations Risk	_	_	_
Options Risk	_	_	_
Portfolio Turnover Risk	•	_	_
Preferred Stock Risk	_	_	_
Private Funds Risk	_	_	_
Quantitative Investment Techniques Risk	_	_	_
Real Estate Risk	_	_	_
Regional Risk	_	_	_
Securities Lending Risk Senior Loan Risk	•	•	•
Short Position Risk		_	
Small and Medium Capitalization Company Risk	_	•	•
Subordinated Real Estate Loan Risk	_	_	_
Tax Risk – Inflated-Index Securities	•	_	_
Tax Risk – Investment in Commodities	_	_	_
U.S. Government Agency Obligations Risk	•	•	•
Valuation Risk	_	_	_
Value Investment Risk	_	•	•
Variable Rate Securities Risk	•	_	_
Wholly-Owned Subsidiary Risk	_	_	_

Applicable	GuidePath® Tactical Allocation	GuidePath® Absolute Return Allocation	GuidePath® Multi-Asset Income Allocation	GuidePath® Flexible Income Allocation	GuidePath® Managed Futures Strategy
— Not Applicable	<u>Fund</u>	<u>Fund</u>	<u>Fund</u>	<u>Fund</u>	<u>Fund</u>
Alternative Strategies Risk	•	•	•	•	•
Bitcoin Investments Risk	_	•	_	•	_
Bitcoin Market Volatility Risk	_	•	_	•	_
Business Development Company Risk	_	_	_	_	_
Closed-End Fund Risk	_	_	_	_	_
Collateralized Debt Obligations Risk	_	_	_	_	_
Commodities Risk	•	_	_	_	•
Convertible Securities Risk	_	_	•	•	•
Credit Risk	•	•	•	•	•
Debt/Fixed Income Securities Risk	•	•	•	•	•
Derivatives Risk	•	•	•	•	•
Emerging Markets Risk	•	•	•	•	•
Equity Risk	•	_	_	_	•
Exchange-Traded Funds Risk	•	•	•	•	•
Exchange-Traded Notes Risk	•	_	_	_	_
Extension Risk	_	_	_	_	_
Focus Risk Foreign Exchange Trading Risk	_	_	_	_	
Foreign Securities Risk		•			·
Fund of Funds Risk				•	·
Growth Investment Risk	•	•	•	•	
High-Yield Debt Securities Risk	•	•	•	•	_
Inflation-Indexed Securities Risk	_	_	_	_	_
Inflation-Linked Securities Risk	_	_	_		_
Information Technology Sector Risk	_	_	_	_	_
Insurance-Linked Securities Risk	_	•	_	•	_
Interest Rate Risk	•	•	•	•	•
Investments in Underlying Funds Risk	•	_	_	_	_
Leverage Risk	_	_	_	_	•
Leveraged and Inverse ETF/ETN Risk	•	_	_	•	_
Liquidity Risk	_	•	•	•	•
Loan Risk	_	•	•	•	_
Management Risk	•	•	•	•	•
Market Risk	•	•	•	•	•
Marketplace Loan Risk	_	•	_	•	_
Master Limited Partnership Risk	_	_	_	_	_
Maturity Risk	_	•	•	•	_
Money Market Funds Risk	_	_	_	_	_
Mortgage- and Asset-Backed Securities Risk	•	•	•	•	_
Municipal Securities Risk	_	•	•	•	_
Non-U.S. Government Obligations Risk Options Risk	_	_	_	_	_
Portfolio Turnover Risk	_	_	_	_	_
Preferred Stock Risk	_	_	_	_	
Private Funds Risk		_		_	
Quantitative Investment Techniques Risk	_	_	_	_	_
Real Estate Risk		•	•	•	_
Regional Risk	_	_	_	_	_
Securities Lending Risk	•	•	•	•	•
Senior Loan Risk	_	_	_	_	_
Short Position Risk	_	_	_	_	•
Small and Medium Capitalization Company Risk	•	_	•	•	_
Subordinated Real Estate Loan Risk	_	•	_	•	_
Tax Risk – Inflated-Index Securities	_	_	_	_	_
Tax Risk – Investment in Commodities	_	_	_	_	•
U.S. Government Agency Obligations Risk	•	•	•	•	•
Valuation Risk	_	_	_	_	•
Value Investment Risk	•	•	•	•	_
Variable Rate Securities Risk	_	_	_	_	•
Wholly-Owned Subsidiary Risk	_	_	_	_	•

 Applicable Not Applicable 	GuidePath® Conservative Income Fund	GuidePath® Income Fund	GuidePath® Growth and Income Fund
	• •	• •	• •
Alternative Strategies Risk Bitcoin Investments Risk	•	•	•
Bitcoin Market Volatility Risk	_	_	_
Business Development Company Risk		•	•
Closed-End Fund Risk	_	•	•
Collateralized Debt Obligations Risk	•	•	•
Commodities Risk	_	_	_
Convertible Securities Risk	•	•	•
Credit Risk	•	•	•
Debt/Fixed Income Securities Risk	•	•	•
Derivatives Risk	•	•	•
Emerging Markets Risk	•	•	•
Equity Risk	_	•	•
Exchange-Traded Funds Risk	•	•	•
Exchange-Traded Notes Risk	•	•	•
Extension Risk Focus Risk	•	•	•
Foreign Exchange Trading Risk	_	_	_
Foreign Securities Risk	•	•	•
Fund of Funds Risk	•	•	•
Growth Investment Risk	_	_	•
High-Yield Debt Securities Risk	•	•	•
Inflation-Indexed Securities Risk	_	_	_
Inflation-Linked Securities Risk	•	•	•
Information Technology Sector Risk	_	_	_
Insurance-Linked Securities Risk	_	_	_
Interest Rate Risk	•	•	•
Investments in Underlying Funds Risk	_	_	_
Leverage Risk	_	•	•
Leveraged and Inverse ETF/ETN Risk	_	•	•
Liquidity Risk	•	•	•
Loan Risk	•	•	•
Management Risk	•	•	•
Market Risk	•	•	•
Marketplace Loan Risk	_	•	•
Master Limited Partnership Risk	_	_	•
Maturity Risk	•	•	•
Money Market Funds Risk Mortgage- and Asset-Backed Securities Risk		_	_
Municipal Securities Risk		•	
Non-U.S. Government Obligations Risk	•	•	•
Options Risk	_	•	•
Portfolio Turnover Risk	_	_	_
Preferred Stock Risk	•	•	•
Private Funds Risk	_	•	•
Quantitative Investment Techniques Risk	_	_	_
Real Estate Risk	_	•	•
Regional Risk	_	_	_
Securities Lending Risk	•	•	•
Senior Loan Risk	_	•	_
Short Position Risk	_	_	_
Small and Medium Capitalization Company Risk	_	•	•
Subordinated Real Estate Loan Risk	_	_	_
Tax Risk – Inflated-Index Securities	_	_	-
Tax Risk – Investment in Commodities	_	_	_
U.S. Government Agency Obligations Risk	•	•	•
Valuation Risk	_	_	_
Value Investment Risk		•	•
Variable Rate Securities Risk		_	_
Wholly-Owned Subsidiary Risk	_	_	_

• Alternative Strategies Risk: Certain Underlying Funds may invest in asset categories or use investment strategies that are alternative or non-traditional, and may be subject to risks not associated with more traditional investments. Depending on the particular alternative strategies used by an Underlying Fund, these risks may include, but are not limited to, derivatives risk, liquidity risk, credit risk and commodities risk. Certain alternative strategies may also expose the Fund to the risk that a counterparty to a transaction will not perform as promised, including because of such counterparty's bankruptcy or insolvency, which could result in

losses to the Fund. Furthermore, alternative strategies may employ leverage, involve extensive short positions and/or focus on narrow segments of the market, which may magnify the overall risks and volatility associated with such Underlying Funds' investments.

Bitcoin Investments Risk: Certain Underlying Funds may invest in bitcoin, bitcoin futures contracts and options on bitcoin futures contracts (or options on ETFs that invest in bitcoin or bitcoin futures contracts). Cryptocurrencies such as bitcoin are digital assets designed to act as a medium of exchange. Bitcoin operates without central authority (such as a bank) and is not backed by any government, corporation, or other entity. Bitcoin is not generally accepted as legal tender. Regulation of bitcoin and other cryptocurrencies is still developing. Federal, state and/or foreign governments may restrict the development, use, or exchange of bitcoin. The market price of bitcoin has historically been highly volatile. The price of bitcoin could fall sharply (potentially to zero) for various reasons, including, but not limited to, regulatory changes, issues impacting the bitcoin network, events involving entities that facilitate transactions in bitcoin, or changes in user preferences in favor of alternative cryptocurrencies. Furthermore, events that impact other cryptocurrencies may lead to a decline in the value of bitcoin. Cryptocurrency exchanges and other trading venues on which cryptocurrencies trade are relatively new and, in most cases, largely unregulated. Accordingly, cryptocurrency exchanges may be more exposed to fraud and failure than established, regulated exchanges for securities, derivatives and other currencies. Additionally, cryptocurrency exchanges may not have the same features as traditional exchanges to enhance the stability of trading on the exchange, such as measures designed to prevent sudden price swings. As a result, the prices of bitcoin traded on exchanges, and bitcoin futures, may be subject to more volatility than traditional assets traded on regulated exchanges. Cryptocurrency exchanges are also subject to cyber security risks. Cryptocurrency exchanges have experienced cyber security breaches in the past and may be breached in the future, which could result in the theft and/or loss of bitcoin and impact the value of bitcoin futures. Furthermore, cyber security events, legal or regulatory actions, fraud, and technical glitches, may cause a cryptocurrency exchange to shut down temporarily or permanently, which may also affect the value of bitcoin and/or bitcoin futures.

Shares of ETFs that hold bitcoin and/or bitcoin futures may trade in the secondary market at a premium to or discount from their NAVs, and an Underlying Fund may purchase or sell shares of bitcoin futures ETFs at prices above or below such NAVs. Because the market price of ETF shares depends in part on the demand in the market for the shares, as well as on the value of the ETF's component assets, and because the market price of ETF shares is subject to tracking error, the market price of a bitcoin futures ETF may be more volatile than the underlying bitcoin futures contracts in which the bitcoin futures ETF invests. In addition, an Underlying Fund may not be able to liquidate bitcoin futures ETF holdings at the time or price desired, which may adversely impact the Underlying Fund's performance and in turn, the value of the Fund's investment. Furthermore, there may be times when the exchange halts trading in the shares of a bitcoin futures ETF, in which case the Underlying Fund would be unable to sell them until trading is resumed.

Additionally, futures exchanges may limit the amount of fluctuation permitted in the price of bitcoin futures contracts during a single trading day. Once the daily limit (up or down) has been reached in a bitcoin futures contract subject to the limit, no more trades may be made on that day at a price above or below that limit, which may prevent an Underlying Fund or a bitcoin futures ETF from trading its futures contracts on that day. If a bitcoin futures ETF in which an Underlying Fund invests is unable to trade its bitcoin futures contracts, it will be unable to create or redeem shares, and as a result the bitcoin futures ETF's market price may deviate significantly from its NAV. This could increase the volatility of the market price of the relevant bitcoin futures ETF. If this were to occur at a time that the Underlying Fund wished to sell shares of that bitcoin futures ETF, the Underlying Fund could incur a loss on such sale or the Underlying Fund's bitcoin strategy could underperform the performance of bitcoin futures contracts generally if the market price of the relevant bitcoin futures ETF is less than its NAV.

- Bitcoin Market Volatility Risk: Bitcoin has historically exhibited higher price volatility than more traditional asset classes. For instance, the two largest historical drawdowns were during the period from June 8, 2011 to November 18, 2011 and the period from December 17, 2017 to December 14, 2018, when bitcoin experienced a decline of roughly 93% and 84%, respectively. The price of bitcoin and therefore the value of an investment in the Underlying Fund may be negatively impacted by unfavorable investor sentiment resulting from recent developments in the broader digital asset industry, including the fallout from the recent insolvency proceedings of digital asset market participants such as digital asset exchange FTX Trading Ltd., et al. (and its affiliated hedge fund Alameda Research LLC), digital asset hedge fund Three Arrows Capital and digital asset lenders Celsius Network LLC, et al., Voyager Digital Ltd., et al. and BlockFi Inc. The value of bitcoin and, therefore, of an Underlying Fund's bitcoin strategy, could decline rapidly, including to zero, which would adversely affect the Underlying Fund's NAV per share.
- Business Development Company Risk: Business development companies ("BDCs") are closed-end investment companies that have elected to register as BDCs. Shareholders bear both their proportionate share of the Fund's expenses and similar expenses of the BDC when the fund invests in shares of the BDC. The Fund's portfolio will be affected by the performance of the BDCs in which it invests and the performance of the BDCs' portfolio companies, as well as the overall economic environment. The Fund may be exposed to greater risk and experience higher volatility than would a portfolio that was not investing in BDCs. The types of securities in which BDCs invest are generally considered to be non-rated or below investment grade. The revenues, income (or losses) and valuations of these companies can, and often do, fluctuate suddenly and dramatically, and they face considerable risk of loss. BDCs primarily invest in privately-held and small and mid-size capitalization public companies. The fair values of these investments often are not readily determinable. Although each BDC's board of directors is responsible for determining the fair value of these securities,

the uncertainty regarding fair value may adversely affect the determination of the BDC's net asset value. This could cause the Fund's investments in a BDC to be inaccurately valued, including overvalued. Little public information generally exists for the type of companies in which a BDC may invest and, therefore, there is a risk that investors may not be able to make a fully informed evaluation of the BDC and its portfolio of investments. A BDC's loan portfolio may consist of investments which are unsecured with minimal, if any, collateral or cash flow coverage, making this type of investment typically higher risk compared to an asset-based loan. BDCs often borrow funds to make investments and, as a result, are exposed to the risks of leverage. Leverage magnifies the potential loss on amounts invested and therefore increases the risks associated with an investment in a BDC's securities. Leverage is generally considered a speculative investment technique. Further, externally-managed BDCs' management fees, which may be substantially higher than the management fees charged to other funds, are normally payable on gross assets, including those assets acquired through the use of leverage. This may give a BDC's investment adviser a financial incentive to incur leverage. General interest rate fluctuations may have a substantial negative impact on an underlying BDC's investments and investment opportunities and, therefore may have a material adverse effect on the BDC's investment objectives and rate of return on invested capital. In addition, investments made by BDCs are typically illiquid and are difficult to value for purposes of determining a BDC's net asset value. If the Fund invests in a BDC that is privately placed, the investment also may be subject to additional liquidity risks because it may be difficult for the Fund to liquidate its investment in a privately placed BDC.

- Closed-End Fund Risk: Closed-end funds involve investment risks different from those associated with other investment companies. The shares of closed-end funds frequently trade at a premium or discount relative to their net asset value. There can be no assurance that any such discount will decrease, and it is possible that the discount may increase and affect whether the Fund will a realize gain or loss on the investment. Many closed-end funds use leverage, or borrowed money, to try to increase returns. If a closed-end fund uses leverage, increases and decreases in the value of its share price will be magnified. The closed-end fund will also have to pay interest or dividends on its leverage, reducing the closed-end fund's return. In addition, many closed-end funds have a policy of distributing a fixed percentage of net assets regardless of the fund's actual interest income and capital gains. Consequently, distributions by a closed-end fund may include a return of capital, which would reduce the fund's net asset value and its earnings capacity. Finally, closed-end funds are allowed to invest in a greater amount of illiquid investments than open-end mutual funds. Investments in illiquid investments pose risks related to uncertainty in valuations, volatile market prices, and limitations on resale that may have an adverse effect on the ability of the fund to dispose of the securities promptly or at reasonable prices.
- Collateralized Debt Obligations Risk: Collateralized debt obligations and similarly structured securities, sometimes known generally as CDOs, are interests in a trust or other special purpose entity and are typically backed by a diversified pool of bonds, loans or other debt obligations. CDOs are generally subject to the normal risks associated with debt securities and asset backed securities (e.g., interest rate risk, credit risk and default risk), in addition to the following risks: (i) the possibility that distributions from collateral securities will not be adequate to make interest or other payments; (ii) the quality of the collateral may decline in value or quality or go into default or be downgraded; (iii) a Fund may invest in tranches of a CDO that are subordinate to other classes; and (iv) the complex structure of the security may not be fully understood at the time of investment and may produce disputes with the issuer, difficulty in valuing the security or unexpected investment results.
- Commodities Risk: A Fund's investment in commodity-linked investments and other commodity/natural resource-related securities may subject the Fund to greater volatility than investments in traditional securities. The value of commodity-linked investments may be affected by changes in overall market movements, commodity index volatility, changes in interest rates, or factors affecting a particular industry or commodity, such as drought, flood, weather, livestock disease, embargoes, tariffs and international economic, political and regulatory developments. Commodity-linked investments may be hybrid instruments that can have substantial risk of loss with respect to both principal and interest. Commodity-linked investments may be more volatile and less liquid than the underlying commodity, instruments, or measures, are subject to the credit risks associated with the issuer, and their values may decline substantially if the issuer's creditworthiness deteriorates. As a result, returns of commodity-linked investments may deviate significantly from the return of the underlying commodity, instruments, or measures.

The ability of the Fund to invest in commodity-linked investments without exposing the Fund to Fund-level tax is limited under the Internal Revenue Code of 1986, as amended. See, "Tax Risk – Investment in Commodities" below.

- Convertible Securities Risk: Investing in convertible bonds and securities includes credit risk and interest rate risk. Changes in the financial condition of an issuer or counterparty, or circumstances that affect a particular type of security or issuer may increase the risk of default by an issuer or counterparty. The value of convertible securities tends to decline as interest rates rise and, because of the conversion feature, tends to vary with fluctuations in the market value of the underlying securities.
- *Credit Risk:* Individual issues of fixed income securities may be subject to the credit risk of the issuer. This means that the issuer of a fixed income security, or in the case of a municipal security, the underlying municipality, may experience financial problems, causing it to be unable to meet its payment obligations. This could result in a decline of the income available for distribution to shareholders as well as a decline in the value of the Fund's shares.
- Debt/Fixed Income Securities Risk: The value of your investment in a Fund may change in response to changes in interest rates. Interest rates across the financial system may change, sometimes unpredictably, as a result of a variety of factors, including fiscal and monetary policy changes, inflation rates and general economic conditions. For example, very low or negative interest rates may

heighten a Fund's susceptibility to interest rate risk and diminish yield and performance. Conversely, an increase in interest rates typically causes a fall in the value of the debt securities in which a Fund invests. Recently, interest rates in the United States have been rising from at, or near, historic lows, which may increase a Fund's exposure to risks associated with rising interest rates. Moreover, rising interest rates or lack of market participants may lead to decreased liquidity in the bond and loan markets, making it more difficult for a Fund to sell its holdings at a time when the Fund's manager might wish to sell. The longer the duration of a debt security, the more its value typically falls in response to an increase in interest rates. The value of your investment in a Fund may change in response to the credit ratings of the debt securities in the Fund's portfolio. The degree of risk for a particular security may be reflected in its credit rating. Generally, investment risk and price volatility increase as a security's credit rating declines. The financial condition of an issuer of a debt security held by a Fund may cause it to default or become unable to pay interest or principal due on the security. A Fund cannot collect interest and principal payments on a debt security if the issuer defaults. Prepayment and extension risks may occur when interest rates decline and issuers of debt securities experience acceleration in prepayments. The acceleration can shorten the maturity of the debt security and force the Fund to invest in securities with lower interest rates, reducing the Fund's return. Issuers may decrease prepayments of principal when interest rates increase, extending the maturity of the debt security and causing the value of the security to decline. Distressed debt securities ("junk bonds") involve greater risk of default or downgrade and are more volatile than investment grade securities. Distressed debt securities may also be less liquid than higher quality debt securities. A Fund that invests in derivatives tied to fixed-income markets may be more substantially exposed to these risks than a fund that does not invest in derivatives.

• Derivatives Risk: A derivative is an instrument with a value based on the performance of an underlying currency, security, index or other reference asset. The types of derivatives that may be used by certain Funds include futures and forward contracts, options, swaps and other similar instruments. The use of derivatives may involve risks different from, or greater than, the risks associated with investing in more traditional investments, such as stocks and bonds. Derivatives can be complex and may perform in ways unanticipated by the Advisor or a sub-advisor. Derivatives may be illiquid, volatile, difficult to value, and a Fund may not be able to close out or sell a derivative position at a particular time or at an anticipated price. In addition, changes in government regulation of derivatives could affect the character, timing and amount of the Fund's taxable income or gains. The Fund's use of derivatives may be limited by the requirements for taxation of the Fund as a regulated investment company.

The performance of derivatives depends largely on the performance of the underlying currency, security, index or other reference asset, and derivatives often have risks similar to the underlying asset, in addition to other risks. The successful use of derivatives will usually depend on the Advisor's or sub-advisor's ability to accurately forecast movements in the market relating to the underlying asset. If the Advisor or sub-advisor is not successful in using derivatives, a Fund's performance may be worse than if the Advisor or sub-advisor did not use such derivatives at all. Funds that invest in derivatives in excess of a limited specified exposure threshold are required to establish and maintain a derivatives risk management program and appoint a derivatives risk manager. The derivatives risk management program may limit the ability of the Funds to invest in derivatives.

The investment results achieved by the use of derivatives by a Fund may not match or fully offset changes in the value of the underlying currency, security, index or other reference asset they were attempting to hedge or the investment opportunity the Fund was attempting to pursue, thereby failing to achieve, to an extent, the original purpose for using the derivatives. For example, with currency derivatives, there may be an imperfect correlation between a Fund's portfolio holdings of securities denominated in a particular currency and the currencies underlying the currency derivatives entered into by the Fund. This imperfect correlation may cause the Fund to sustain losses that will prevent the Fund from achieving a complete hedge or expose the Fund to risk of foreign exchange loss. There is also the risk, especially under extreme market conditions, that an instrument, which usually would operate as a hedge, provides no hedging benefits at all.

Derivatives involve costs and may create leverage insofar as a Fund may receive returns (or suffer losses) in an amount that significantly exceeds the amount that the Fund committed as initial margin. The use of derivatives can result in losses or gains to a Fund that exceed the amount the Fund would have experienced in the absence of using derivatives. A relatively small price movement in a derivative may result in an immediate and substantial loss, or gain, to a Fund. Certain derivatives have the potential for unlimited loss, regardless of the size of the initial investment. The use of leverage may cause a Fund to liquidate portfolio positions to satisfy its obligations or to meet asset segregation requirements when it may not be advantageous to do so.

Certain Funds may engage in over-the-counter ("OTC") transactions. The use of OTC derivatives could also result in a loss if the counterparty to the transaction does not perform as promised, including because of such counterparty's bankruptcy or insolvency. This risk may be heightened during volatile market conditions. Other risks include the inability to close out a position because the trading market becomes illiquid (particularly in the OTC markets) or the availability of counterparties becomes limited for a period of time. To the extent that a Fund is unable to close out a position because of market illiquidity, the Fund may not be able to prevent further losses of value in its derivatives holdings. The Fund may also be required to take or make delivery of an underlying instrument that the Advisor or sub-advisor would otherwise have attempted to avoid.

Under recent financial reforms, certain types of derivatives (*i.e.*, certain swaps) are, and others are expected to eventually be, required to be cleared through a central counterparty. Central clearing is designed to reduce counterparty risk and increase liquidity compared to OTC derivatives, but it does not eliminate those risks entirely and may involve additional costs and risks not involved

with OTC derivatives. With swaps that are cleared through a central counterparty, there is also a risk of loss by a Fund of its initial and variation margin deposits in the event of bankruptcy of a futures commission merchant with which the Fund has an open position, or the central counterparty in a swap contract.

- Emerging Markets Risk: In addition to the risks generally associated with investing in foreign securities, countries with emerging markets may also have relatively unstable governments, social and legal systems that do not protect shareholders, economies based on only a few industries and securities markets that trade a small number of issues. The prices of investments in emerging markets can experience sudden and sharp price swings. Accordingly, these investments may be more volatile in price and less liquid than investments in developed markets, resulting in greater risk to investors. Emerging markets may lack rigorous government supervision and regulation of securities markets as compared to more developed markets. Investors may face difficulties in enforcing legal claims with respect to securities of emerging market issuers, including in the event of bankruptcy. There may be limited public information available regarding companies in emerging markets and the quality of financial reporting and disclosures may vary significantly. Differences in accounting and audit standards may make it difficult to determine the financial condition of an issuer. Emerging markets may also present the risk of delayed settlement and heightened risk of loss due to custody practices. Additionally, a Fund trading in the currencies of emerging market countries may face periods of limited liquidity or the political risk of exchange controls or currency repatriation restrictions.
- Equity Risk: A Fund's investments in equity securities may subject the Fund to volatility and the following risks:
 - prices of stock may fall over short or extended periods of time;
 - cyclical movements of the equity market may cause the value of the Fund's securities to fluctuate drastically from day to day; and
 - · individual companies may report poor results or be negatively affected by industry and or economic trends and developments.

In general, stock values are affected by activities specific to the company as well as general market, economic and political conditions. The net asset value ("NAV") of a Fund and investment return will fluctuate based upon changes in the value of its portfolio securities. The market value of securities in which a Fund invests is based upon the market's perception of value and is not necessarily an objective measure of the securities' value. Other general market risks include:

- the market may not recognize what the Advisor believes to be the true value or growth potential of the stocks held by a Fund;
- the earnings of the companies in which a Fund invests will not continue to grow at expected rates, thus causing the price of the underlying stocks to decline;
- the smaller a company's market capitalization, the greater the potential for price fluctuations and volatility of its stock due to lower trading volume for the stock, less publicly available information about the company and less liquidity in the market for the stock. The potential for price fluctuations in the stock of a medium capitalization company may be greater than that of a large capitalization company;
- the Advisor's judgment as to the growth potential or value of a stock may prove to be wrong; and
- a decline in investor demand for the stocks held by a Fund also may adversely affect the value of the securities.
- Exchange-Traded Funds Risk: ETFs are a type of investment company bought and sold on a securities exchange. An ETF may represent a portfolio of securities, or may use derivatives in pursuit of its stated objective. The risks of owning an ETF generally reflect the risks of owning the underlying securities held by the ETF, although a lack of liquidity in an ETF could result in it being more volatile. ETFs have management fees and other expenses which the Fund will indirectly bear. The market price of an ETF may be different from the net asset value of such ETF (i.e., an ETF may trade at a discount or premium to its net asset value) and the Fund's performance may be adversely affected by such a differential. In some cases, an ETF may seek to replicate the performance of a particular index by identifying and holding only a subset of the securities in the index or by holding one or more derivative instruments related to the index. In such cases, an investment in the ETF is subject to the risk that the replication strategy used by the ETF will fail to accurately track the performance of the index. In addition, ETFs that use derivatives may be subject to counterparty risk, liquidity risk, and other risks commonly associated with investments in derivatives.
- Exchange-Traded Notes Risk: ETNs are debt securities that are traded on an exchange (e.g., the New York Stock Exchange) whose returns are linked to the performance of a particular market benchmark or strategy. An ETN generally reflects the risks associated with the assets composing the underlying market benchmark or strategy it is designed to track. ETNs also are subject to issuer and fixed-income risks. ETNs are subject to credit risk, including the credit risk of the issuer. The value of an ETN may drop due to a downgrade in the issuer's credit rating, even when the underlying benchmark or strategy remains unchanged. An ETN may trade at a premium or discount to its benchmark or strategy. The value of an ETN may be influenced by time to maturity, level of supply and demand for the ETN, volatility and lack of liquidity in underlying assets, changes in the applicable interest rates, changes in the issuer's credit rating, and economic, legal, political, or geographic events that affect the referenced underlying assets. When a Fund invests in ETNs, it will bear its proportionate share of any fees and expenses borne by the ETN.
- Extension Risk: As interest rates rise, repayments of principal on certain debt securities, including, but not limited to, floating rate loans and mortgage-related securities, may occur at a slower rate than expected and the expected maturity of those securities could

lengthen as a result. Securities that are subject to extension risk generally have a greater potential for loss when prevailing interest rates rise, which could cause their values to fall sharply. Interest-only and principal-only securities are especially sensitive to interest rate changes, which can affect not only their prices but can also change the income flows and repayment assumptions about those investments.

- Focus Risk: To the extent the Fund concentrates its investments in securities and other obligations of issuers in the financial services industry, the Fund is particularly vulnerable to events affecting companies in such industry. Examples of risks affecting the financial services industry include changes in governmental regulation, issues relating to the availability and cost of capital, changes in interest rates and/or monetary policy and price competition. In addition, financial services companies are often more highly leveraged than other companies, making them inherently riskier. As a result, the Fund's shares may rise and fall in value more rapidly and to a greater extent than shares of a fund that does not concentrate or focus in a particular industry or economic sector. The risk associated with investing in the Fund may be increased as compared to a fund that does not concentrate in the financial services industry.
- Foreign Exchange Trading Risk: Certain Funds may actively trade in spot and forward currency positions and related currency derivatives in an attempt to increase the value of the Fund. The trading of foreign currencies directly generates risks separate from those faced from the risks of inactive or indirect exposures to non-dollar denominated instruments, insofar as the Fund may directly experience a loss from the buying and selling of currencies without any related exposure to non-dollar-denominated assets.
- Foreign Securities Risk: The risks of investing in foreign securities (including ADRs and GDRs) can increase the potential for losses in a Fund and may include currency fluctuations, political and economic instability, less government regulation, less publicly available information, limited trading markets, differences in financial reporting standards, fewer protections for passive investors and less stringent regulation of securities markets. To the extent that a Fund invests in sovereign debt instruments, then investing in the debt obligations of foreign governments and its agencies may result in unique risks. The ability or willingness to repay principal and interest may be influenced by, but not limited to, the economic, financial, monetary, trade, balance of payments, political, and social situations or events in a country. Repayment may also be affected by expected support from foreign governments, multilateral organizations, or other entities. In the case of a default, recourse, including legal action, will likely involve much more time and complexity as compared to similar proceedings in the United States.
- Fund of Funds Risk: Certain Funds are subject to fund of funds risk, which means that the ability of a Fund to meet its investment objective is directly related to the ability of the Underlying Funds to meet their investment objectives, and a Fund's shareholders will be affected by the investment policies of the Underlying Funds in direct proportion to the amount of assets that a Fund allocates to the Underlying Funds. There can be no assurance that either a Fund or the Underlying Funds will achieve their investment objectives. Additionally, each Fund may invest in other investment companies for which the Advisor or an affiliate serves as investment advisor (i.e., affiliated Underlying Funds). Because the Advisor and/or its affiliates receive asset-based fees for providing services to the affiliated Underlying Funds, the Fund's investments in such affiliated Underlying Funds would benefit the Advisor and/or its affiliates. Such investments in the Underlying Funds could create a conflict of interest for the Advisor in managing the Fund's assets. By investing in the Fund, you will indirectly bear fees and expenses of the Underlying Funds in addition to the Fund's direct fees and expenses.
- *Growth Investment Risk:* Growth investment risk is the risk that a Fund's investment in growth-oriented securities may be subject to greater price volatility and may be more sensitive to changes in the issuer's current or expected earnings than other equity securities. In addition, a Fund's investment in growth-oriented securities, at times, may not perform as well as value-oriented securities or the stock market in general, and may be out of favor with investors for extended periods of time.
- High-Yield Debt Securities Risk: High-yield debt securities or "junk bonds" are debt securities rated below investment grade by an NRSRO. Although junk bonds generally pay higher rates of interest than more highly-rated securities, they are subject to a greater risk of loss of income and principal. Junk bonds are subject to greater credit risk than higher grade securities, have a greater risk of default and are considered speculative. Issuers of high-yield junk bonds are more likely to experience financial difficulties that may lead to a weakened capacity to make principal and interest payments than issuers of higher grade securities. Issuers of junk bonds are often highly leveraged and are more vulnerable to changes in the economy, such as a recession or rising interest rates, which may affect their ability to meet their interest or principal payment obligations. In addition, the purchase of debt securities which have previously fallen from investment grade to sub-investment grade status and in particular the purchase of such instruments that have already been declared in default as to either income or principal is particularly speculative and may lead to a loss of Fund value.
- Inflation-Indexed Securities Risk: Inflation-indexed securities have a tendency to react to changes in real interest rates. Real interest rates represent nominal (stated) interest rates lowered by the anticipated effect of inflation. In general, the price of an inflation-indexed security can decrease when real interest rates increase, and can increase when real interest rates decrease. Interest payments on inflation-indexed securities will fluctuate as the principal and/or interest is adjusted for inflation and can be unpredictable.
- Inflation-Linked Securities Risk: As inflation increases, the value of the Fund's assets can decline as can the value of the Fund's distributions. Although the Fund invests in inflation-linked securities, the value of its securities may be vulnerable to changes in expectations of inflation or interest rates. Although inflation-linked securities are expected to be protected from long-term inflationary trends, short-term increases in inflation may lead to a decline in value. If interest rates rise because of reasons other than

inflation (for example, because of changes in currency exchange rates), investors in these securities may not be protected to the extent that the increase is not reflected in the security's inflation measure. There is no guarantee that the Fund will generate returns that exceed the rate of inflation in the U.S. economy over time. There is no guarantee that the Fund's use of inflation-linked securities will be successful. Furthermore, during periods of deflation or periods when the actual rate of inflation is lower than anticipated, the Fund is likely to underperform funds that hold fixed income securities similar to those held by the Fund but do not hold inflation-linked securities.

- *Information Technology Sector Risk*. The information technology (IT) sector has historically been relatively volatile due to the rapid pace of product development within the sector. Products and services of IT companies may not achieve commercial success or may become obsolete quickly. Stock prices of companies operating within this sector may be subject to abrupt or erratic movements. Additionally, these companies are subject to significant competitive pressures, such as new market entrants, aggressive pricing and tight profit margins. The activities of these companies may also be adversely affected by changes in government regulations.
- Insurance-Linked Securities Risk: The principal risk of investments in insurance-linked securities is that a triggering event (which could include a natural disaster like an earthquake or tornado or a commercial or industrial accident like an aviation disaster or oil spill) occurs, resulting an Underlying Fund losing all or a significant portion of the principal it has invested in the security and the right to additional interest payments with respect to the security. If multiple triggering events occur that impact a significant portion of the portfolio of the Underlying Fund, the Underlying Fund could suffer substantial losses and an investor will lose money. Event-linked or catastrophe bonds carry large uncertainties and major risk exposures to adverse conditions. If the likelihood and severity of natural and other large disasters increase, the risk of significant losses to reinsurers may increase. Certain reinsurance investments may be difficult to value. A substantial amount of the Underlying Fund's assets will be invested in insurance-linked securities tied to natural events and/or non-natural disasters and there is inherent uncertainty as to whether, when or where such events will occur. There is no way to accurately predict whether a triggering event will occur and, because of this significant uncertainty, insurance-linked securities carry a high degree of risk.
- *Interest Rate Risk:* The market value of fixed income securities will fluctuate with changes in interest rates. For example, when interest rates rise, the market value of fixed income securities declines. If the market value of a Fund's investments decreases, investors in those Funds may lose money. Changes in interest rates may also affect the liquidity of a Fund's investments in fixed income securities. The risks associated with rising interest rates are currently heightened given that interest rates in the U.S. have begun to rise from historically low levels in recent years. Interest rates may continue to rise in the future, possibly suddenly and significantly, with unpredictable effects on the markets and the Fund's investments. The value of a security with a longer duration (whether positive or negative) will be more sensitive to increases in interest rates than a similar security with a shorter duration. Duration is a measure of the expected life of a bond that is used to determine the sensitivity of a security's price to changes in interest rates.
- Investments in Underlying Funds Risk: To the extent that the Fund invests a substantial portion of its assets in Underlying Funds, the ability of the Fund to meet its investment objective will depend on the ability of the Underlying Funds to meet their investment objectives. The Fund's shareholders will be affected by the investment policies of the Underlying Funds in direct proportion to the amount of assets that a Fund allocates to the Underlying Funds. There can be no assurance that either the Fund or the Underlying Funds will achieve their investment objectives. Additionally, the Fund may invest in other investment companies for which the Advisor or an affiliate serves as investment advisor (i.e., affiliated Underlying Funds). Because the Advisor and/or its affiliates receive asset-based fees for providing services to the affiliated Underlying Funds, the Fund's investments in such affiliated Underlying Funds would benefit the Advisor and/or its affiliates. Such investments in the Underlying Funds could create a conflict of interest for the Advisor in managing the Fund's assets. By investing in the Fund, you will indirectly bear fees and expenses of the Underlying Funds in addition to the Fund's direct fees and expenses.
- Leverage Risk: A Fund's investments in closed-end funds, leveraged ETFs and ETNs, and derivatives such as futures contracts, forward contracts and swaps have the economic effect of creating financial leverage. Financial leverage magnifies exposure to the swings in prices of an asset class underlying a derivatives instrument and results in increased volatility, which means the Fund will have the potential for greater gains, as well as the potential for greater losses, than if the Fund had not invested in derivatives at all. Leveraging tends to magnify, sometimes significantly, the effect of any increase or decrease in the Fund's exposure to an asset class and may cause the Fund's net asset value to be volatile. For example, if the Advisor seeks to gain enhanced exposure to a specific asset class through an Instrument providing leveraged exposure to the asset class and that instrument increases in value, the gain to the Fund will be magnified; however, if that investment decreases in value, the loss to the Fund will be magnified. A decline in the Fund's assets due to losses magnified by the derivatives providing leveraged exposure may require the Fund to liquidate portfolio positions (for example, to satisfy its obligations, or to meet redemption requests) when it may not be advantageous to do so. There is no assurance that the Fund's use of derivatives providing enhanced exposure will enable the Fund to achieve its investment objective.
- Leveraged and Inverse ETF/ETN Risk: Inverse ETFs/ETNs generally use derivatives and short sales that, in combination, are designed to produce returns that move in the opposite direction of the indices they track. To the extent the Fund invests in ETFs/ETNs that seek to provide investment results that are the inverse of the performance of an underlying index, the Fund will indirectly be subject to the risk that the performance of such ETF/ETN will fall as the performance of that ETF or ETN's benchmark rises, a

result that is the opposite from traditional mutual funds. The Fund's use of leveraged and inverse-leveraged ETFs and ETNs has the economic effect of creating financial leverage. Financial leverage magnifies exposure to the swings in prices of an asset class and results in increased volatility, which means the Fund will have the potential for greater gains, as well as the potential for greater losses, than if the Fund had not invested in these instruments at all. Most leveraged and inverse-leveraged ETFs and ETNs "reset" daily, meaning that they are designed to achieve their stated objectives on a daily basis. Due to the effect of compounding, their performance over longer periods of time can differ significantly from the performance of their underlying index or benchmark during the same period of time.

- Liquidity Risk: Liquidity risk is the risk that certain investments may be difficult or impossible to buy or sell at the time and price that a Fund would like to buy or sell the security or without significant dilution to remaining investors interests. This may cause a Fund to buy or sell securities at less favorable prices or in different quantities, which may negatively affect the Fund's ability to achieve its objectives. For example, investments that may be difficult or impossible to sell include those that: (i) are subject to restrictions on resale, (ii) trade in the OTC market (including OTC derivatives), or (iii) may not have an active trading market due to adverse market, economic, industry, political, regulatory, geopolitical, and other conditions. The Securities and Exchange Commission's rules intended to limit, assess and manage liquidity risk may materially affect the securities in which a Fund invests and a Fund's investment strategies.
- Loan Risk: Loans are subject to risk of loss as a result of borrower default, sensitivity to interest rate and economic changes, valuation difficulties and potential decreased liquidity to a greater extent than other types of investments. Additional risks may include the risk of subordination to the interests of other creditors, limited or no collateral, the lack of a secondary market, extended settlement periods, the risk of prepayment and the lack of publicly available information. The value of any collateral securing a loan may decline, be insufficient to meet the borrower's obligations, or be difficult or costly to liquidate. It may take significantly longer than 7 days for investments in loans to settle, which can adversely affect an Underlying Fund's ability to timely honor redemptions.
- Management Risk: An investment or allocation strategy used by the Advisor or a sub-advisor may fail to produce the intended results. Regulatory restrictions, actual or potential conflicts of interest or other considerations may cause the Advisor or a sub-advisor to restrict or prohibit participation in certain investments.
- Market Risk: The value of the Fund's investments and the net asset values of the shares of the Fund will fluctuate in response to various market and economic factors related to the equity, fixed income and currency markets as well as the financial condition and prospects of companies or issuers in which the Fund invests. Periods of unusually high financial market volatility and restrictive credit conditions, at times limited to a particular sector or geographic area, have occurred in the past and may be expected to recur in the future. Some countries, including the United States, have adopted or have signaled protectionist trade measures, relaxation of the financial industry regulations that followed the financial crisis, and/or reductions to corporate taxes. The scope of these policy changes is still developing, but the equity and debt markets may react strongly to expectations of change, which could increase volatility, particularly if a resulting policy runs counter to the market's expectations. The outcome of such changes cannot be foreseen at the present time. In addition, geopolitical and other risks, including environmental and public health risks, may add to instability in the world economy and markets generally. As a result of increasingly interconnected global economies and financial markets, the value and liquidity of a Fund's investments may be negatively affected by events impacting a country or region, regardless of whether the Fund invests in issuers located in or with significant exposure to such country or region.
- Marketplace Loan Risk: Investments by Underlying Funds in loans sourced through marketplace lending platforms are subject to additional risks than those applicable to investments in loans generally. If a borrower is unable or fails to make payments on a loan for any reason, an Underlying Fund may not have direct recourse against the borrower or may be otherwise limited in its ability to directly enforce its rights under the loan, whether through the borrower or the marketplace lending platform through which the loan was originated. Borrowings obtained through marketplace lending platforms may not limit borrowers from incurring additional debt which may impair the borrower's ability to repay interest and principal of the original loan. Default history for alternative lending platforms is limited. Future defaults may be higher than historical defaults and the timing of defaults may vary significantly from historical observations. The credit profile and interest rates available to certain borrowers who seek credit through marketplace lending platforms may result in a higher rate of default for such loans as compared with the debt instruments issued through more traditional lending models. An Underlying Fund may have limited knowledge about the underlying loans to which it has exposure and is dependent upon the platform for information regarding the loans and borrowers' credit information. Such information may be incomplete, inaccurate or outdated and may, therefore, not accurately reflect the borrowers' actual creditworthiness.

In addition, the success of loans sourced through marketplace lending platforms may be affected by the success of the platforms themselves. Disruptions in the business of a platform may also negatively impact the value of loans sourced through that platform. Investments in loans sourced through a marketplace lending platform may also be negatively impacted if the platform or a third-party service provider becomes unable or unwilling to fulfill its obligations in servicing the loans.

Finally, a number of judicial decisions have upheld judgments of borrowers against lending institutions on the basis of various evolving legal theories, collectively termed "lender liability." If a loan held directly or indirectly by an Underlying Fund were found to have been made or serviced under circumstances that give rise to lender liability, the borrower's obligation to repay that loan could be reduced or eliminated, or the Underlying Fund's recovery on its investment could be otherwise impaired.

- Master Limited Partnership Risk: A Fund's investments in MLPs entail risks, including fluctuations in energy prices, decreases in the supply of or demand for energy commodities, decreases in demand for MLPs in rising interest rate environments, unique tax consequences, such as treatment as a qualifying security investment by the Fund only to a limited extent, due to the partnership structure, and potentially limited liquidity in thinly traded issues.
- *Maturity Risk:* Certain Funds may invest in fixed income securities with a range of maturities. Generally, the longer a security's maturity, the greater the risk that interest rate fluctuations may adversely affect the value of the security.
- *Money Market Funds Risk:* Although money market funds generally seek to preserve the value of an investment at \$1.00 per share, there is no guarantee a money market fund will be able to do so, and a Fund may lose money by investing in money market funds. A money market fund's sponsor has no legal obligation to provide financial support to the money market fund, and it should not be expected that the sponsor will provide financial support to the money market fund at any time. An investment in a money market fund is not insured or guaranteed by the Federal Deposit Insurance Corporation or any other government agency. The credit quality of a money market fund's holdings can change rapidly in certain markets, and the default of a single holding could have an adverse impact on the money market fund's share price. A money market fund's share price can also be negatively affected during periods of high redemption pressures, illiquid markets and/or significant market volatility. Certain money market funds may impose a fee upon the sale of money market fund shares or temporarily suspend the Fund's ability to sell its shares if the money market fund's liquidity falls below required minimums because of market conditions or other factors.
- Mortgage- and Asset-Backed Securities Risk: Mortgage- and asset-backed securities are subject to prepayment risk, which is the risk that the borrower will prepay some or all of the principal owed to the issuer. If that happens, a Fund may have to replace the security by investing the proceeds in a less attractive security. This may reduce the Fund's share price and its income distributions. Issuers of asset-backed securities may have limited ability to enforce the security interest in the underlying assets, and credit enhancements provided to support the securities, if any, may be inadequate to protect investors in the event of default.
- *Municipal Securities Risk:* The risk of a municipal security depends on the ability of the issuer, or any entity providing a credit enhancement, to continue to meet its obligations for the payment of interest and principal when due. Any adverse economic conditions or developments affecting the states or municipalities that issue the municipal securities in which a Fund invests could negatively impact the Fund.
- Non-U.S. Government Obligations Risk: For non-U.S. government obligations, there is the risk that payments on a security will not be made when due, or the value of such security will decline, because the security is not issued or guaranteed as to principal or interest by the U.S. government or by agencies or authorities controlled or supervised by and acting as instrumentalities of the U.S. government or supported by the right of the issuer to borrow from the U.S. government.
- Options Risk. The Fund's options investments involve certain risks, including general risks related to derivative instruments. There can be no assurance that a liquid secondary market on an exchange will exist for any particular option, or at any particular time, and the Fund may have difficulty effecting closing transactions in particular options. Therefore, the Fund would have to exercise the options it purchased in order to realize any profit, thus taking or making delivery of the underlying reference instrument when not desired. The Fund could then incur transaction costs upon the sale of the underlying reference instruments. Similarly, when the Fund cannot effect a closing transaction with respect to a put option it wrote, and the buyer exercises, the Fund would be required to take delivery and would incur transaction costs upon the sale of the underlying reference instruments purchased. If the Fund, as a covered call option writer, is unable to effect a closing purchase transaction in a secondary market, it will not be able to sell the underlying reference instrument until the option expires, it delivers the underlying instrument upon exercise, or it segregates enough liquid assets to purchase the underlying reference instrument at the marked-to-market price during the term of the option.

The effectiveness of an options strategy for hedging depends on the degree to which price movements in the underlying reference instruments correlate with price movements in the relevant portion of the Fund's portfolio that is being hedged. In addition, the Fund bears the risk that the prices of its portfolio investments will not move in the same amount as the option it has purchased or sold for hedging purposes, or that there may be a negative correlation that would result in a loss on both the investments and the option. If the Advisor is not successful in using options in managing the Fund's investments, the Fund's performance will be worse than if the Advisor did not employ such strategies.

- Portfolio Turnover Risk: Depending on market and other conditions, a Fund may experience a high portfolio turnover, which may result in higher brokerage costs and transaction costs (which could reduce investment returns). Distributions of net short-term capital gains are taxable as ordinary income when Fund shares are held in a taxable account. A fund with a high portfolio turnover rate (a measure of how frequently assets within a Fund are bought and sold) is more likely to generate short-term capital gains than a fund with a low portfolio turnover rate. A Fund may experience an increase in its portfolio turnover rate when the Fund's portfolio is modified in connection with a change in a sub-advisor.
- Preferred Stock Risk: Preferred stocks are equity securities that pay dividends at a specific rate or that have a preference over
 common stocks in dividend payments or the liquidation of assets. A preferred stock may decline in price, or fail to pay dividends
 when expected, because the issuer experiences a decline in its financial status. In addition to this credit risk, investment in preferred
 stocks involves certain other risks, including skipping or deferring distributions, and redemption in the event of certain legal or tax

changes or at the issuer's call. Preferred stocks are also subordinated to bonds and other debt instruments in a company's capital structure in terms of priority to corporate income and liquidation payments, and therefore will be subject to greater credit risk than those debt instruments. Preferred stocks may be significantly less liquid than many other securities, such as U.S. government obligations, corporate debt or common stock.

- Private Funds Risk: The Fund's investment in private funds will require it to bear a pro rata share of the vehicles' expenses, including management and performance fees. The fees the Fund pays to invest in a private fund may be higher than if the manager of the private fund managed the Fund's assets directly. The performance fees charged by certain private funds may create an incentive for its manager to make investments that are riskier and/or more speculative than those it might have made in the absence of a performance fee. Furthermore, private funds, like the other Underlying Funds in which the Fund may invest, are subject to specific risks, depending on the nature of the vehicle, and also may employ leverage such that their returns are more than one times that of their benchmark which could amplify losses suffered by the Fund when compared to unleveraged investments. Shareholders of the private funds are not entitled to the protections of the 1940 Act. For example, private funds need not have independent boards, shareholder approval of advisory contracts may not be required, the funds may leverage to an unlimited extent, and the funds may engage in joint transactions with affiliates. The majority of private funds permit redemptions only quarterly (although others are more frequent) and these withdrawal limitations restrict the Advisor's ability to terminate investments in private funds. If values are falling, the Fund will not be able to sell its private funds and the value of Fund shares will decline. Additionally, because private funds are not publicly traded, the Fund's investments in them may be more difficult to value than the Fund's investments in publicly traded securities.
- Quantitative Investment Techniques Risk: Quantitative models may contain design flaws. In addition, quantitative investment techniques may rely on inaccurate assumptions or data inputs, and the Fund may be adversely affected by errors or limitations in the construction and implementation of these techniques.
- Real Estate Risk: The value of real estate-linked derivative instruments and other real estate-related securities such as real estate investment trusts ("REITs") may be affected by risks similar to those associated with direct ownership of real estate, in addition to the risks of poor performance by a REIT's manager, changes to tax laws, and failure by the REIT to qualify for favorable treatment. To the extent an Underlying Fund invests in REITs, investors in the Underlying Fund, such as the Fund, will indirectly bear fees and expenses of the underlying REITs in addition to the Underlying Fund's direct fees and expenses. REITs may have limited diversification and may not exhibit the same (or any) correlation with inflation that real estate or other real estate securities exhibit. To the extent an Underlying Fund invests in REITs, the Fund's distributions may be taxable to investors as ordinary income because most REIT distributions come from mortgage interest and rents as opposed to long-term capital gains. Fund distributions taxable as ordinary income are taxed at higher ordinary income tax rates rather than the lower tax rates that apply to capital gains and qualified dividend income.
- Regional Risk: To the extent that the Fund invests a significant portion of its assets in a specific geographic region, the Fund will have increased exposure to the risks affecting that specific geographic region. In the event of economic or political turmoil or a deterioration of diplomatic relations in a region where a substantial portion of the Fund's assets are invested, the Fund may experience substantial illiquidity or reduction in the value of the Fund's investments. In addition, adverse economic events in a certain region can impact securities of issuers in other countries whose economies appear to be unrelated. There are special risks associated with investments in China, Hong Kong and Taiwan, including exposure to currency fluctuations, less liquidity, expropriation, confiscatory taxation, nationalization and exchange control regulations (including currency blockage). Inflation and rapid fluctuations in inflation and interest rates have had, and may continue to have, negative effects on the economy and securities markets of China, Hong Kong and Taiwan. In addition, investments in Taiwan could be adversely affected by a deterioration in its political and economic relationship with China. The Chinese economy is heavily dependent on its large export sector and its economic growth may be adversely affected by trade disputes with key trading partners and escalating tariffs imposed on goods and services it produces. A national economic slowdown in the export sector may also affect companies that are not heavily dependent on exports. Companies that rely on imported products may experience increased costs of production or reduced profitability, which may harm consumers, investors and the domestic economy as a whole. Trade disputes and retaliatory actions may include embargoes and other trade limitations, which may trigger a significant reduction in international trade and impact the global economy. Trade disputes may also lead to increased currency exchange rate volatility, which can adversely affect the prices of Fund securities valued in US dollars. The potential threat of trade disputes may also negatively affect investor confidence in the markets generally and investment growth.

Investments in Chinese companies may be made through a special structure known as a variable interest entity ("VIE"). In a VIE structure, foreign investors, such as a Fund, will only own stock in a shell company rather than directly in the Chinese company, known as the VIE. The VIE must be owned by Chinese nationals (and/or Chinese companies), which are typically the VIE's founders, to obtain the licenses and/or assets required to operate in certain restricted and/or prohibited sectors in China. The value of the shell company is therefore derived from its ability to consolidate the VIE into its financials pursuant to contractual arrangements that allow the shell company to exert a degree of control over, and obtain economic benefits arising from, the VIE without formal legal ownership. The shell company is typically set up in an offshore jurisdiction, such as the Cayman Islands, and enters into the

service and other contracts with the VIE through a wholly foreign-owned enterprise based in China. The VIE structure is designed to provide foreign investors with exposure to Chinese companies that operate in certain sectors in which China restricts and/or prohibits foreign investments, such as internet, media, education and telecommunications.

VIEs are common and are are well known to Chinese officials and regulators, but historically the VIE structure has not been formally recognized under Chinese law. There is uncertainty as to whether Chinese courts or arbitration bodies would enforce the contractual rights of foreign investors in a VIE structure and whether Chinese officials and regulators will reverse their acceptance the VIE structure. Each of these potential events could cause significant and possibly permanent losses to the value of such investments.

- Securities Lending Risk: The Fund lends its portfolio securities to seek to earn additional income. When the Fund lends its portfolio securities, it receives collateral (including cash collateral), at least equal to the value of securities loaned. The Fund may earn income by investing this collateral in one or more registered money market funds and/or unregistered, privately offered cash management vehicles that principally invest in high quality, short term debt obligations, such as securities of the U.S. government, its agencies or instrumentalities, instruments of U.S. and foreign banks, corporate debt obligations, municipal obligations, debt obligations of foreign governments, their agencies or instrumentalities, repurchase agreements, funding agreements, asset-backed securities, including asset-backed commercial paper, and money market funds. As a result of their securities lending activities, the Funds collectively may own a significant percentage of the interests of a cash management vehicle. A decline in the value of a cash management vehicle in which collateral is invested may cause the Fund may to lose money. Lending portfolio securities also involves the risk that the securities may not be returned on a timely basis, and the Fund may experience delays and costs in recovering the securities or gaining access to the collateral provided to the Fund to collateralize the loan. If the Fund is unable to recover a security on loan, the Fund may use the collateral to purchase replacement securities in the market. There is a risk that the value of the collateral could decrease below the cost of the replacement security by the time the replacement investment is made, resulting in a loss to the Fund. Securities lending may also result in the Fund being unable to vote shares in a proxy solicitation by the issuer of a loaned security and/or may cause the Fund to be ineligible to receive a distribution from the issuer of a loaned security. The Fund is not obligated to engage in securities lending, and may discontinue its securities lending activities at any time.
- Senior Loan Risk: The risks associated with senior loans are similar to the risks of junk bonds, although senior loans typically are senior and secured, whereas junk bonds often are subordinated and unsecured. Investments in senior loans typically are below investment grade and are considered speculative because of the credit risk of their issuers. Such companies are more likely to default on their payments of interest and principal owed, and such defaults could reduce the Fund's NAV and income distributions. An economic downturn generally leads to a higher non-payment rate, and a senior loan may lose significant value before a default occurs. There is no assurance that the liquidation of the collateral would satisfy the claims of the borrower's obligations in the event of the non-payment of scheduled interest or principal, or that the collateral could be readily liquidated. Economic and other events (whether real or perceived) can reduce the demand for certain senior loans or senior loans generally, which may reduce market prices. Senior loans and other debt securities also are subject to the risk of price declines and to increases in prevailing interest rates, although floating-rate debt instruments such as senior loans in which the Fund may be expected to invest are substantially less exposed to this risk than fixed-rate debt instruments. No active trading market may exist for certain senior loans, which may impair the ability of the Fund to realize full value in the event of the need to liquidate such assets. Adverse market conditions may impair the liquidity of some actively traded senior loans. Longer interest rate reset periods generally increase fluctuations in value as a result of changes in market interest rates.
- Short Position Risk: The Fund may engage in short position derivative activities. Short position derivatives are speculative and more risky than "long" positions (purchases) because the cost of the replacement security or derivative is unknown. You should be aware that any strategy that includes selling securities short could suffer significant losses. Shorting will also result in higher transaction costs (such as interest and dividends), which reduce the Fund's return, and may result in higher taxes.
- Small and Medium Capitalization Company Risk: Small and medium capitalization companies often have narrower markets, fewer products or services to offer and more limited managerial and financial resources than do larger, more established companies. As a result, their performance can be more volatile, and they face a greater risk of business failure, which could increase the volatility and risk of loss of a Fund's assets.
- Subordinated Real Estate Loan Risk: An Underlying Fund may acquire or originate subordinated real estate loans secured by single family rental properties, including mezzanine loans in the form of subordinated loans secured by a pledge of the ownership interests of either the entity owning such properties or the entity that owns the interest in the entity owning such properties. In the event a borrower defaults on a subordinated loan and lacks sufficient assets to satisfy such loan, the Underlying Fund may suffer a loss of principal or interest. In the event a borrower declares bankruptcy, the Underlying Fund may not have full recourse to the assets of the borrower, or the assets of the borrower may not be sufficient to satisfy the loan. If a borrower defaults on a loan owned by the Underlying Fund or on debt senior to such loan, or in the event of a borrower bankruptcy, such loan will be satisfied only after the senior debt is paid in full. These types of investments may become unsecured as a result of foreclosure by the senior lender.
- Tax Risk Inflation-Indexed Securities: Any increase in the principal amount of an inflation-indexed security may be included for tax purposes in the Fund's gross income, even though no cash attributable to such gross income has been received by the Fund. In such event, the Fund may be required to make annual distributions to shareholders that exceed the cash it has otherwise received. In

order to pay such distributions, the Fund may be required to raise cash by selling portfolio investments. The sale of such investments could result in capital gains to the Fund and additional capital gain distributions to shareholders. In addition, adjustments during the taxable year for deflation to an inflation-indexed bond held by the Fund may cause amounts previously distributed to shareholders in the taxable year as income to be characterized as a return of capital.

- Tax Risk Investment in Commodities: The tax treatment of commodity-linked derivative instruments may be adversely affected by changes in legislation, regulations or other legally binding authority. If, as a result of any such adverse action, the income of the Fund from certain commodity-linked derivatives was treated as non-qualifying income the Fund might fail to qualify as a regulated investment company and/or be subject to federal income tax at the Fund level. As a regulated investment company, the Fund must derive at least 90% of its gross income for each taxable year from sources treated as qualifying income under the Internal Revenue Code of 1986, as amended, including income from any financial instrument or position that constitutes a security under 2(a)(36) of the 1940 Act. In September 2016, the Internal Revenue Service announced that it will no longer issue private letter rulings on questions relating to the treatment of a corporation as a regulated investment company that require a determination of whether a financial instrument or position is a security under section 2(a)(36) of the 1940 Act. (A financial instrument or position that constitutes a security under section 2(a)(36) of the 1940 Act generates qualifying income for a corporation taxed as a regulated investment company.) The IRS also has revoked the portion of rulings issued to some funds regarding the treatment of commodity-linked notes held directly by such funds. Should the Internal Revenue Service issue guidance, or Congress enact legislation, that adversely affects the tax treatment of the Fund's use of commodity-linked instruments or the Subsidiary (which guidance might be applied to the Fund retroactively), it could, among other consequences, limit the Fund's ability to pursue its investment strategy.
- U.S. Government Agency Obligations Risk: Government agency obligations have different levels of credit support and, therefore, different degrees of credit risk. Securities issued by agencies and instrumentalities of the U.S. Government that are supported by the full faith and credit of the United States, such as the Federal Housing Administration and Ginnie Mae, present little credit risk. Government agency obligations also include instruments issued by certain instrumentalities established or sponsored by the U.S. Government, including the Federal Home Loan Banks, the Federal National Mortgage Association ("FNMA" or "Fannie Mae"), and the Federal Home Loan Mortgage Corporation ("FHLMC" or "Freddie Mac"). Although these securities are issued, in general, under the authority of an Act of Congress, the U.S. Government is not obligated to provide financial support to the issuing instrumentalities and these securities are neither insured nor guaranteed by the U.S. Government. The U.S. Department of the Treasury has the authority to support FNMA and FHLMC by purchasing limited amounts of their respective obligations. In addition, the U.S. Government has, in the past, provided financial support to FNMA and FHLMC with respect to their debt obligations. However, no assurance can be given that the U.S. Government will always do so or would do so yet again.
- Valuation Risk: The Fund is subject to the risk that it has valued certain securities at a higher price than the price at which they can be sold. The risk may be especially pronounced for investments, such as derivatives, that may be classified as illiquid or may become classified as illiquid.
- *Value Investment Risk:* A Fund's investment in value-oriented securities may be out of favor and potentially undervalued in the marketplace due to adverse business, industry or other developments. A Fund's investment in value-oriented securities, at times, may not perform as well as growth-oriented securities or the stock market in general, may be out of favor with investors for extended periods of time, or may not reach what the Advisor or a Fund's sub-advisor believes are their full value.
- Variable Rate Securities Risk: Changes in interest rates on variable rate securities may lag behind changes in market rates, causing the value of such securities to decline during periods of rising interest rates until their interest rates reset to market rates. During periods of declining interest rates, interest rates on variable rate securities generally reset downward, and their market value is unlikely to rise to the same extent as the value of comparable fixed rate securities.
- Wholly-Owned Subsidiary Risk: The Subsidiary will not be subject to all of the investor protections of the Investment Company Act of 1940, as amended. Changes in the laws of the United States and/or the Cayman Islands could affect the ability of the Fund and/or Subsidiary to operate as described herein and could negatively affect the Fund and its shareholders. By investing in the Fund, you indirectly bear the expenses of the Subsidiary. Gains or losses from trading in commodity-linked derivatives, such as those held by the Subsidiary, may be taxed, in part, as long term capital gains or losses and, in part, as short term capital gains or losses. However, because the Subsidiary is a controlled foreign corporation, any income received from its investments will be passed through to the Fund as ordinary income and taxed to Fund shareholders as such.

TEMPORARY DEFENSIVE POSITIONS

Each Fund is permitted to invest up to 100% of its assets in cash or cash equivalents as a temporary defensive position during adverse market, economic, political or other conditions in order to protect the value of its assets or maintain liquidity. A Fund may not achieve its investment objectives to the extent that it engages in such a temporary defensive strategy.

PORTFOLIO TURNOVER

Generally, the Funds will not invest for short-term trading purposes. A Fund's annual portfolio turnover rate shows changes in portfolio investments. Buying and selling securities generally involves expenses to the Funds, such as broker commissions and other transaction costs. A high turnover rate (100% or more) in any year will result in higher transaction costs to the Funds. A higher turnover rate also could result in more realization of taxable capital gains within the Funds, which would increase taxes payable by shareholders. Frequent buying and selling of securities could result in the distribution of short-term capital gains that are taxed at ordinary income rates. The trading costs and tax consequences associated with a Fund's portfolio turnover may affect its overall investment performance.

The Funds cannot accurately predict future annual portfolio turnover rates. Each Fund's portfolio turnover rate may vary substantially from year-to-year since portfolio adjustments are made when conditions affecting relevant markets, particular industries or individual issues warrant such adjustments. A Fund may experience an increase in its portfolio turnover rate when the Fund's portfolio is modified in connection with a change in the Fund's sub-advisor.

DISCLOSURE OF PORTFOLIO HOLDINGS

The Funds disclose their portfolio holdings semi-annually in shareholder reports and as an exhibit to their reports on Form N-PORT. The Funds also post their respective portfolio holdings on www.AssetMark.com, subject to a month's lag, on approximately the first business day following the calendar month end. A further description of the Funds' policies and procedures regarding the disclosure of portfolio holdings can be found in the Funds' Statement of Additional Information, which can be obtained free of charge by contacting the Funds' transfer agent at (888) 278-5809.

MANAGEMENT OF THE FUNDS

Investment Advisor

AssetMark, Inc., 1655 Grant Street, 10th Floor, Concord, CA 94520-2445, serves as the investment advisor to each of the Funds under an investment advisory agreement with each Trust (the "Investment Advisory Agreement"). AssetMark is registered as an investment advisor with the SEC.

The Advisor has overall supervisory responsibility for the general management and investment of each Fund's securities portfolio, and subject to review and approval by the Board of Trustees of a Trust (the "Board of Trustees" or the "Board") sets each Fund's overall investment strategies. For Funds that are not sub-advised or, in the case of the GuidePath® Managed Futures Strategy Fund, the portion of the Fund that is not allocated to a sub-advisor, the Advisor also manages the Fund's portfolio of investments (or applicable portion thereof). For sub-advised Funds, the Advisor: (i) evaluates, selects and recommends sub-advisors to manage all or part of a Fund's assets; (ii) when appropriate, allocates and reallocates a Fund's assets among sub-advisors; (iii) monitors and evaluates the performance of sub-advisors, including their compliance with the investment objectives, policies and restrictions of the Fund; and (iv) implements procedures to ensure that the sub-advisors comply with the Fund's investment objectives, policies and restrictions. The Advisor has ultimate responsibility (subject to oversight by a Trust's Board of Trustees) to oversee any sub-advisors and recommends their hiring, termination and replacement. Selwyn Crews and Christian Chan are responsible for the day-to-day management of the GuidePath® Growth Allocation Fund, the GuidePath® Conservative Allocation Fund, the GuidePath® Tactical Allocation Fund, the GuidePath® Absolute Return Allocation Fund, the GuidePath® Multi-Asset Income Allocation Fund, and the GuidePath® Flexible Income Allocation Fund. Mr. Crews and Mr. Chan are responsible for the day-to-day management of the GuidePath® Conservative Income Fund, the GuidePath® Income Fund, and the GuidePath® Growth and Income Fund. The Funds' Statement of Additional Information provides additional information about the portfolio managers' compensation, other accounts managed by the portfolio managers and the portfolio managers' ownership of shares of the Funds they manage.

Selwyn Crews

Director, Investment Strategies

Mr. Crews is Director of Portfolio Management for AssetMark, responsible for managing specific portfolios and solutions for the firm. Mr. Crews joined the firm in 2011. Mr. Crews has served as a portfolio manager for the GuidePath® Growth Allocation Fund, the GuidePath® Conservative Allocation Fund, the GuidePath® Tactical Allocation Fund, the GuidePath® Absolute Return Allocation Fund, the GuidePath® Multi-Asset Income Allocation Fund and the GuidePath® Flexible Income Allocation Fund since their inception. Mr. Crews has served as a portfolio manager for the GuidePath® Conservative Income Fund, GuidePath® Income Fund, and GuidePath® Growth and Income Fund since 2022. Prior to 2011, Mr. Crews was a leader at Genworth Financial where he was responsible for oversight of mutual funds in Variable Annuity products.

• Christian Chan

Senior Vice President, Chief Investment Officer

Mr. Chan is a Senior Vice President and serves as Chief Investment Officer of AssetMark, and serves as Portfolio Manager for the GuidePath® Growth Allocation Fund, GuidePath® Conservative Allocation Fund, GuidePath® Tactical Allocation Fund, GuidePath® Absolute Return Allocation Fund, GuidePath® Multi-Asset Income Allocation Fund, GuidePath® Flexible Income Allocation Fund, GuidePath® Conservative Income Fund, GuidePath® Income Fund, and GuidePath® Growth and Income Fund. Prior to becoming

AssetMark's CIO in 2022, Mr. Chan was a Managing Director and Head of US Portfolio Management for Allspring Global Investment's Multi-Asset Solutions team, where he managed several multi-asset mutual funds and institutional accounts from 2021 to 2022. Previously, he was Head of Investments for Wells Fargo Funds Management Group from 2002 to 2021.

Management Fee

The Advisor receives an annual fee from each Fund for its services according to the following table:

Fund	(as a percentage of average daily net assets)
GuideMark® Large Cap Core Fund	0.45%
GuideMark® Emerging Markets Fund	0.59%
GuideMark® Small/Mid Cap Core Fund	0.57%
GuideMark® World ex-US Fund	0.50%
GuideMark® Core Fixed Income Fund	0.40%
GuidePath® Growth Allocation Fund	0.25%
GuidePath® Conservative Allocation Fund	0.25%
GuidePath® Tactical Allocation Fund	0.35%
GuidePath® Absolute Return Allocation Fund	0.35%
GuidePath® Multi-Asset Income Allocation Fund	0.35%
GuidePath® Flexible Income Allocation Fund	0.25%
GuidePath® Managed Futures Strategy Fund	1.05%
GuidePath® Conservative Income Fund	0.35%
GuidePath® Income Fund	0.45%
GuidePath® Growth and Income Fund	0.45%

The Advisor has entered into a Fee Waiver Agreement with GPS Funds I designed to provide the Funds' shareholders with the economic benefits of economies of scale that may be realized as Fund assets increase. Under the Fee Waiver Agreement, the Advisor has contractually agreed to waive 0.025% of each of the Fund's annual advisory fee on GPS Funds I assets in excess of \$6 billion and an additional 0.025% of each of the Fund's annual advisory fee on GPS Funds I assets in excess of \$12 billion. Please note that the aforementioned waiver does not apply to GPS Funds II, which includes the GuidePath® Growth Allocation Fund, GuidePath® Conservative Allocation Fund, GuidePath® Tactical Allocation Fund, GuidePath® Absolute Return Allocation Fund, GuidePath® Multi-Asset Income Allocation Fund, GuidePath® Flexible Income Allocation Fund, GuidePath® Managed Futures Strategy Fund, GuidePath® Conservative Income Fund, GuidePath® Income Fund, and GuidePath® Growth and Income Fund.

The Advisor has entered into Expense Limitation Agreements in which it has agreed to waive fees and/or assume expenses otherwise payable by each Fund to the extent necessary to ensure that each Fund's Total Annual Fund Operating Expenses do not exceed a stated maximum percentage (excluding taxes, interest, trading costs, acquired fund expenses, expenses paid with securities lending expense offset credits and non-routine expenses) ("expense cap"), for the period ending July 31, 2024. Under the Agreements, the Advisor may recoup waived fees and expenses it assumed for a three-year period under specified conditions. The expense cap for each Fund is as follows:

GuideMark® Emerging Markets Fund GuideMark® Small/Mid Cap Core Fund GuideMark® World ex-US Fund GuideMark® Core Fixed Income Fund GuidePath® Growth Allocation Fund GuidePath® Conservative Allocation Fund GuidePath® Tactical Allocation Fund GuidePath® Absolute Return Allocation Fund GuidePath® Multi-Asset Income Allocation Fund GuidePath® Flexible Income Allocation Fund GuidePath® Flexible Income Allocation Fund GuidePath® Conservative Income Fund GuidePath® Managed Futures Strategy Fund GuidePath® Conservative Income Fund GuidePath® Income Fund	<u>nd</u>	Expense Cap
GuideMark® Small/Mid Cap Core Fund GuideMark® World ex-US Fund GuideMark® Core Fixed Income Fund GuidePath® Growth Allocation Fund GuidePath® Conservative Allocation Fund GuidePath® Tactical Allocation Fund GuidePath® Absolute Return Allocation Fund GuidePath® Multi-Asset Income Allocation Fund GuidePath® Flexible Income Allocation Fund GuidePath® Flexible Income Allocation Fund GuidePath® Managed Futures Strategy Fund GuidePath® Conservative Income Fund GuidePath® Income Fund	deMark® Large Cap Core Fund	0.99%
GuideMark® World ex-US Fund GuideMark® Core Fixed Income Fund GuidePath® Growth Allocation Fund GuidePath® Conservative Allocation Fund GuidePath® Tactical Allocation Fund GuidePath® Absolute Return Allocation Fund GuidePath® Multi-Asset Income Allocation Fund GuidePath® Flexible Income Allocation Fund GuidePath® Managed Futures Strategy Fund GuidePath® Conservative Income Fund GuidePath® Income Fund	deMark® Emerging Markets Fund	1.40%
GuideMark® Core Fixed Income Fund GuidePath® Growth Allocation Fund GuidePath® Conservative Allocation Fund GuidePath® Tactical Allocation Fund GuidePath® Absolute Return Allocation Fund GuidePath® Multi-Asset Income Allocation Fund GuidePath® Flexible Income Allocation Fund GuidePath® Managed Futures Strategy Fund GuidePath® Conservative Income Fund GuidePath® Income Fund	deMark® Small/Mid Cap Core Fund	1.20%
GuidePath® Growth Allocation Fund GuidePath® Conservative Allocation Fund GuidePath® Tactical Allocation Fund GuidePath® Absolute Return Allocation Fund GuidePath® Multi-Asset Income Allocation Fund GuidePath® Flexible Income Allocation Fund GuidePath® Managed Futures Strategy Fund GuidePath® Conservative Income Fund GuidePath® Income Fund	deMark® World ex-US Fund	1.14%
GuidePath® Conservative Allocation Fund GuidePath® Tactical Allocation Fund GuidePath® Absolute Return Allocation Fund GuidePath® Multi-Asset Income Allocation Fund GuidePath® Flexible Income Allocation Fund GuidePath® Managed Futures Strategy Fund GuidePath® Conservative Income Fund GuidePath® Income Fund	deMark® Core Fixed Income Fund	0.94%
GuidePath® Tactical Allocation Fund GuidePath® Absolute Return Allocation Fund GuidePath® Multi-Asset Income Allocation Fund GuidePath® Flexible Income Allocation Fund GuidePath® Managed Futures Strategy Fund GuidePath® Conservative Income Fund GuidePath® Income Fund	dePath® Growth Allocation Fund	0.75%
GuidePath® Absolute Return Allocation Fund GuidePath® Multi-Asset Income Allocation Fund GuidePath® Flexible Income Allocation Fund GuidePath® Managed Futures Strategy Fund GuidePath® Conservative Income Fund GuidePath® Income Fund	dePath® Conservative Allocation Fund	0.45%
GuidePath® Multi-Asset Income Allocation Fund GuidePath® Flexible Income Allocation Fund GuidePath® Managed Futures Strategy Fund GuidePath® Conservative Income Fund GuidePath® Income Fund GuidePath® Income Fund	dePath® Tactical Allocation Fund	0.85%
GuidePath® Flexible Income Allocation Fund GuidePath® Managed Futures Strategy Fund GuidePath® Conservative Income Fund GuidePath® Income Fund GuidePath® Income Fund	dePath® Absolute Return Allocation Fund	0.55%
GuidePath® Managed Futures Strategy Fund GuidePath® Conservative Income Fund GuidePath® Income Fund GuidePath® Income Fund	dePath® Multi-Asset Income Allocation Fund	0.85%
GuidePath® Conservative Income Fund GuidePath® Income Fund GuidePath® Income Fund	dePath® Flexible Income Allocation Fund	0.50%
GuidePath® Income Fund	dePath® Managed Futures Strategy Fund	1.65%
	dePath® Conservative Income Fund	0.64%
GuidePath® Growth and Income Fund	dePath® Income Fund	0.79%
	dePath® Growth and Income Fund	0.79%

Effective as of April 1, 2023, the Advisor has elected to implement a voluntary fee waiver with respect to certain Funds as indicated below. The voluntary waiver may be discontinued by the Advisor at any time.

<u>Fund</u>	Voluntary Waiver Amount	(as a percentage of daily net assets):
GuideMark® Large Cap Core Fund		0.02%
GuideMark® Emerging Markets Fund		0.06%
GuideMark® Small/Mid Cap Core Fund		0.035%
GuideMark® World Ex-US Fund		0.041%

The Advisor's primary business is to operate the AssetMark, Inc. investment platform (the "AssetMark Platform"), a managed account platform that is used by financial advisors, such as investment advisors and broker-dealers, to deliver investment advisory, asset allocation and back office administrative services to their clients. Through the AssetMark Platform, investors can invest in, among other things, a variety of asset allocation portfolios using open-end mutual funds and other investment vehicles. The GuideMark® and GuidePath® Funds are included among the many investment solutions made available through the AssetMark Platform. AssetMark advised or administered in excess of \$87.6 billion in investor assets as of March 31, 2023, including mutual funds, ETFs and privately managed accounts.

AssetMark also provides certain administrative services to the Service Shares of the Funds and the Shares of the GuidePath® Conservative Income Fund, GuidePath® Income Fund and GuidePath® Growth and Income Fund in connection with the operation of the Platform, pursuant to Administrative Services Agreements between the Funds and AssetMark, for which AssetMark receives a fee of 0.25% of the average daily net assets of the applicable Shares of the Funds. Investors holding the applicable Shares of the Funds outside of the AssetMark Platform are subject to these administrative services fees, but may not receive all of the related services.

The Advisor has entered into a sub-advisory agreement with each sub-advisor (on behalf of the applicable Funds) and compensates each sub-advisor out of the management fees it receives from the applicable Fund. The Advisor may, from time to time, engage one or more consultants to provide research, including statistical information and economic data that the Advisor uses when (i) selecting sub-advisors for the Funds; (ii) monitoring the ongoing performance and operations of the sub-advisors; (iii) making recommendations to the Board of Trustees about hiring and changing sub-advisors; and (iv) determining asset allocation strategies to be used for the Funds. The Advisor pays any such consultant fees from its own resources.

Each sub-advisor makes investment decisions for the portion of the applicable Fund's assets that it has been allocated to manage. The Advisor oversees the sub-advisors for compliance with each Fund's investment policies and guidelines, and monitors each sub-advisor's adherence to its investment style. The Board of Trustees supervises the Advisor and the sub-advisors, establishes policies that they must follow in their management activities and oversees the hiring and termination of sub-advisors recommended by the Advisor. Pursuant to exemptive order relief and related no-action guidance issued by the SEC staff, AssetMark is permitted, subject to certain conditions and approval by the Board of Trustees, but without shareholder approval, to hire new sub-advisors for new or existing Funds, change the terms of particular agreements with sub-advisors or continue the employment of existing sub-advisors after events that would otherwise cause an automatic termination of a sub-advisory agreement. Within 90 days of retaining a new sub-advisor, shareholders of any affected Fund will receive notification of the change. The exemptive order relieves the Funds from the requirement to disclose certain fees paid to sub-advisors (except to any sub-advisors affiliated with the Advisor) in documents filed with the SEC and provided to shareholders.

A discussion regarding the basis for the approval by the Board of the applicable Investment Advisory Agreement and Sub-Advisory Agreement for each Fund is available in the Funds' annual report, (GPS Funds I Annual Report) and (GPS Funds II Annual Report), to shareholders for the fiscal year ended March 31, 2023.

Sub-Advisors and Portfolio Managers

The sub-advisors and portfolio managers set forth below are responsible for the day-to-day portfolio management of the respective Funds. The Funds' Statement of Additional Information provides additional information about the portfolio managers' compensation, other accounts managed by the portfolio managers and the portfolio managers' ownership of shares of the Funds they manage.

Large Cap Core Fund, Emerging Markets Fund, Small/Mid Cap Core Fund and World ex-US Fund:

Goldman Sachs Asset Management, L.P. ("GSAM") is the sub-advisor to the Funds. GSAM is a Delaware limited partnership with principal offices at 200 West Street, New York, New York 10282. GSAM is an indirect wholly-owned subsidiary of The Goldman Sachs Group, Inc. (together with its affiliates, directors, partners, trustees, managers, members, officers and employees, "Goldman Sachs"), a financial holding company. GSAM has been registered with the SEC as an investment advisor since 1990. As of June 30, 2023, Goldman Sachs had approximately \$2.5 trillion in assets under supervision. Assets under supervision include assets under management and other client assets for which Goldman Sachs does not have full discretion. The following portfolio managers are primarily responsible for the day-to-day management of the Fund's portfolio:

· Andrew Alford

Managing Director

Andrew is a managing director in Quantitative Investment Strategies (QIS) within Goldman Sachs Asset Management, serving as co head of equity research. He joined Goldman Sachs in 1998 on the QIS equity alpha research team and became head of equity alpha research in 2000. Andrew became a senior portfolio manager in 2005, and joined the Quantitative Equity Solutions team in 2011 as head of research. He became head of environmental, social, and governance (ESG) research in 2019, and assumed his current role in 2022. Andrew was named managing director in 2004.

Karhan E. Akcoglu

Vice President

Mr. Akcoglu is head of portfolio management for the ActiveBeta Equity Strategies business within Goldman Sachs Asset Management's Rules-Based Factor Investing Strategies platform. He is responsible for portfolio management, including portfolio construction and risk management of global developed and emerging market equity portfolios and custom indexes. Mr. Akcoglu has held a variety of roles within the Global Markets Division and more recently within Goldman Sachs Asset Management, focused on the development of mathematical and analytical tools across a variety of factor-based strategies.

Immediately prior to joining the ActiveBeta team, Mr. Akcoglu served as Head of Strats for the ActiveBeta, Alternative Investment Strategies, and Macro Alpha businesses within Goldman Sachs Asset Management's Quantitative Investment Strategies platform, where he oversaw the development of quantitative analytical tools driving portfolio construction and risk management of long-only and long-short factor-based portfolios investing in global equities, commodities, currencies, and fixed-income instruments.

Prior to joining Goldman Sachs Asset Management in 2018, Mr. Akcoglu was head of Trading Strats for the macro Systematic Trading Strategies (STS) business within the Global Markets Division of Goldman Sachs, where he oversaw the development and risk management of rules-based index products for factor exposures across currencies, commodities, and fixed income, a role he held since 2011 initially based out of London and subsequently New York. Prior to this, Mr. Akcoglu oversaw the development of the analytics underpinning the Goldman Sachs Commodity Index (GSCI) and developed customized, enhanced commodity index products for exposure to commodity market factor dynamics in long-only and beta-neutral long-short formats. In this capacity, Mr. Akcoglu has previously served on the S&P GSCI Index Advisory Panel. Mr. Akcoglu originally joined Goldman Sachs in 2002 upon earning a Ph.D. in Computer Science from Yale University and an Hon.B.Sc. in Computer Science and Mathematics from the University of Toronto.

Core Fixed Income Fund:

Wellington Management Company LLP ("Wellington Management") is a sub-advisor to the Core Fixed Income Fund. Wellington Management is a Delaware limited liability partnership with principal offices at 280 Congress Street, Boston, Massachusetts 02210. Wellington Management is a professional investment counseling firm which provides investment services to investment companies, employee benefit plans, endowments, foundations and other institutions. Wellington Management and its predecessor organizations have provided investment advisory services for over 80 years. Wellington Management is owned by the partners of Wellington Management Group LLP, a Massachusetts limited liability partnership. As of June 30, 2023, Wellington Management had approximately \$1.2 trillion in client assets under management. The following portfolio managers are primarily responsible for the day-to-day management of Wellington Management's allocated portion of the Fund's portfolio:

Campe Goodman, CFA

Senior Managing Director and Fixed Income Portfolio Manager

Mr. Goodman is a fixed income portfolio manager on the US Broad Markets Team and is lead portfolio manager on the Multi Sector Credit and Impact Bond portfolios. His focus is sector rotation – asset allocation across the major fixed income sectors – and he leads the specialist team responsible for the development of the top-down sector rotation strategy that is utilized in Core Bond, Core Bond Plus, Impact Bond, Intermediate Bond, Long Bond, and Multi Sector Credit portfolios. Prior to joining Wellington Management in 2000, Mr. Goodman spent four years at the Massachusetts Institute of Technology studying macroeconomics and finance in a doctoral program in economics. He received his AB in mathematics, magna cum laude, from Harvard College (1995). In addition, Mr. Goodman holds the Chartered Financial Analyst designation.

Joseph F. Marvan, CFA

Senior Managing Director and Fixed Income Portfolio Manager

Mr. Marvan is a fixed income portfolio manager and serves as chair of the US Broad Markets Team. As chair, Mr. Marvan is responsible for setting aggregate risk levels and investment strategy in Core Bond Plus, Core Bond, Intermediate Bond, and Long Bond portfolios. Prior to joining Wellington Management in 2003, Mr. Marvan was a senior portfolio manager and head of US Fixed Income at State Street Global Advisors, working on a wide range of fixed income portfolios, including those concentrating on total return, mortgage-backed securities, non-dollar bonds, and investment grade credit (1996 – 2003). Prior to that, he worked at both The Boston Company and Shearson Lehman Brothers in Fixed Income Portfolio Management and Trading (1988 – 1996).

Mr. Marvan earned his MBA, magna cum laude, from Babson College (Olin, 2001) and his BS in finance from Ithaca College (1987). Additionally, he holds the Chartered Financial Analyst designation and is a member of the CFA Institute.

Robert D. Burn, CFA

Senior Managing Director and Fixed Income Portfolio Manager

As a fixed income portfolio manager, Mr. Burn develops strategic and tactical investment strategies using both fundamental and quantitative analysis and implements those strategies in portfolios. He also focuses on portfolio construction and risk management, and is a member of the Broad Markets Team. Prior to joining Wellington Management in 2007, Mr. Burn worked as a senior mechanical engineer modeling high power lasers at Lockheed Martin Corporation (2003 – 2005). Before that, he held engineering positions in the telecom and manufacturing industries (1998 – 2003). Mr. Burn earned his MBA with high honors from the University of Chicago (2007) and his MS and BS in mechanical engineering from MIT (1998, 1997). Additionally, he holds the Chartered Financial Analyst designation and is a member of the CFA Institute and the CFA Society of Boston.

GuidePath® Managed Futures Strategy Fund:

AlphaSimplex Group, LLC ("AlphaSimplex"), 200 State Street, Boston, MA 02109, serves as the sub-advisor to the GuidePath® Managed Futures Strategy Fund. As of May 31, 2023, AlphaSimplex had approximately \$5.1 billion in assets under management. The following portfolio managers are responsible for the day-to-day management of the Fund's portfolio:

· Robert S. Rickard

Portfolio Manager

As a Portfolio Manager at AlphaSimplex, Mr. Rickard is responsible for managing the cash portion of the firm's strategies. Mr. Rickard joined AlphaSimplex in 2015. Prior to this, Mr. Rickard served as the Senior Vice President, Head of Portfolio Management and Trading, and Portfolio Manager at Reich & Tang Asset Management, LLC. Mr. Rickard joined Reich & Tang Asset Management in 1992, and focused on the management of short-term assets. Mr. Rickard began managing the money market portion of AlphaSimplex's products while at Reich & Tang Asset Management, and continues that work at AlphaSimplex. Mr. Rickard earned a B.S. in Accounting from Siena College and an M.B.A. from Pace University.

Alexander D. Healy, Ph.D.

Chief Investment Officer, Portfolio Manager

As Chief Investment Officer of AlphaSimplex, Dr. Healy is responsible for the day-to-day supervision of the research team and the implementation of the firm's investment strategies. Dr. Healy is a member of the Investment and Risk Committees and the Board of Directors. Dr. Healy joined AlphaSimplex in 2007 and has held the roles of Senior Research Scientist, Director of Strategic Research, and Deputy Chief Investment Officer. He has developed various key elements of AlphaSimplex's investment platform, including non-parametric investment models, volatility management overlays, and dynamic approaches to portfolio construction. Dr. Healy earned an A.B. in Mathematics and Computer Science from Harvard University, where he also received a Ph.D. in Theoretical Computer Science.

• John C. Perry, Ph.D.

Senior Research Scientist, Portfolio Manager

As a Senior Research Scientist at AlphaSimplex, Dr. Perry focuses on portfolio management, applied research, and overall capability development. Dr. Perry joined AlphaSimplex in 2012. Prior to this, he worked for Soros Fund Management, where he researched and developed quantitative equity trading strategies and risk models. Previously, he worked on the proprietary trading desk at J.P. Morgan. Dr. Perry earned a B.S. in Computer Engineering from the University of Utah, an M.S. in Management and a Ph.D. in Electrical Engineering and Computer Science from MIT.

• Philippe P. Lüdi, Ph.D., CFA

Senior Research Scientist, Portfolio Manager

As a Senior Research Scientist at AlphaSimplex, Dr. Lüdi focuses on portfolio management, applied research, and overall capability development. Dr. Lüdi joined AlphaSimplex in 2006. He has been involved in system engineering as well as global macro strategies. Dr. Lüdi earned the equivalent of an M.A. in Molecular and Computational Biology from the University of Basel. He also received a M.Sc. in Statistics and a Ph.D. in Bioinformatics, both from Duke University.

Kathryn M. Kaminski, Ph.D., CAIA

Chief Research Strategist, Portfolio Manager

As Chief Research Strategist of AlphaSimplex, Dr. Kaminski conducts applied research, leads strategic research initiatives, focuses on portfolio construction and risk management, and engages in product development. Dr. Kaminski is a member of the Investment Committee. Dr. Kaminski joined AlphaSimplex in 2018 after being a visiting scientist at the Massachusetts Institute of Technology ("MIT") Laboratory for Financial Engineering. Prior to this, she held portfolio management positions as a director, investment strategies at Campbell and Company and as a senior investment analyst at RPM, a CTA fund of funds. Dr. Kaminski is a Senior Lecturer at the MIT Sloan School of Management and has taught at the Stockholm School of Economics, and the Swedish Royal Institute of Technology, KTH. Dr. Kaminski earned a B.S. in Electrical Engineering and a Ph.D. in Operations Research from MIT.

VALUATION OF FUND SHARES

Shares of each Fund are sold at the net asset value per share ("NAV"), which is determined by each Fund generally as of 4:00 p.m. Eastern time on each day that the Fund is open for business. Each Fund is generally open on days that the New York Stock Exchange ("NYSE") is open for trading. Purchase and redemption requests are priced at the next NAV calculated after receipt of such requests. The NAV is determined by dividing the value of a Fund's securities, cash and other assets, minus all expenses and liabilities, by the number of shares outstanding (assets - liabilities / # of shares = NAV). The NAV of each Fund that operates as a fund of funds is generally based on the NAV of the Underlying Funds. The NAV takes into account the expenses and fees of each Fund, including management, administration and shareholder servicing fees, which are accrued daily. Each Fund's daily NAV is available by calling 1-888-278-5809.

Each Fund's and Underlying Fund's securities are generally valued each day at their current market value. If market quotations are not readily available as defined by Rule 2a-5, securities will be valued at their fair value as determined in good faith in accordance with the requirements of Rule 2a-5 pursuant to procedures approved by a Trust's Board of Trustees. The Board has designated the Advisor as Valuation Designee of the Trusts to perform fair valuations pursuant to Rule 2a-5. The Valuation Designee has established a Valuation Committee to oversee the implementation of the valuation procedures on behalf of the Funds.

Trading in Foreign Securities

The securities markets on which the foreign securities owned by a Fund or Underlying Fund are traded may be open on days that a Fund or Underlying Fund does not calculate its NAV. Because foreign markets may be open at different times than the NYSE, the value of a Fund's or Underlying Fund's shares may change on days when shareholders are not able to buy or sell them. The Funds and Underlying Funds translate prices for their investments quoted in foreign currencies into U.S. dollars at current exchange rates. As a result, changes in the value of those currencies in relation to the U.S. dollar may affect a Fund's or Underlying Fund's NAV.

If events materially affecting the values of a Fund's or Underlying Fund's foreign investments (in the opinion of the Advisor and the appropriate sub-advisor or the Underlying Fund's investment advisor) occur between the close of foreign markets and the close of regular trading on the NYSE, or if reported prices are believed by the Advisor or the sub-advisors or the Underlying Fund's investment advisor to be unreliable, these investments will be valued at their fair value in accordance with the requirements of Rule 2a-5 pursuant to procedures adopted by the Board. The Funds and Underlying Funds may utilize third-party pricing vendors to monitor for events materially affecting the values of the Funds' and Underlying Funds' foreign investments during the period between the close of foreign markets and the close of regular trading on the NYSE. In certain circumstances, if events occur that materially affect the values of the Funds' or Underlying Funds' foreign investments, the third-party pricing vendors will provide revised values to the Funds or Underlying Funds.

The use of fair value pricing by the Funds or Underlying Funds may cause the NAVs of their shares to differ from the NAVs that would be calculated by using closing market prices. Also, due to the subjective nature of fair value pricing, a Fund's or Underlying Fund's value for a particular security may be different from the last quoted market price.

PURCHASING FUND SHARES

How to Purchase Fund Shares

Financial institutions and intermediaries on behalf of their clients may purchase shares on any day that the NYSE is open for business by placing orders with U.S. Bancorp Fund Services, LLC, doing business as U.S. Bank Global Fund Services ("Fund Services"), the Funds' transfer agent (or its authorized agent). Institutions and intermediaries that use certain proprietary systems of the Advisor may place orders electronically through those systems. Cash investments must be transmitted or delivered in federal funds to the Funds' wire agent by the close of business on the day after the order is placed. Each Fund reserves the right to refuse any purchase requests, particularly those that would not be in the best interests of the Fund or its shareholders and could adversely affect the Fund or its operations. The Funds generally do not accept investments from non-U.S. investors and reserve the right to decline such investments.

The Funds have entered into an agreement with certain financial intermediaries authorizing them to accept orders or designate third parties to accept orders on behalf of the Funds. Investors may be charged a fee if they effect transactions through an intermediary, broker or agent. If you place your order through these financial intermediaries, the order will be considered received when they accept the order. Those orders will be priced at the next NAV calculated after acceptance of the order by the financial intermediary or its agent. If you place an order through an account at an intermediary, please consult with the intermediary to determine when your order will be executed, as some intermediaries may require that they receive orders prior to a specified cut-off time.

Certain other intermediaries, including certain broker-dealers and shareholder organizations, have been designated as agents authorized to accept purchase, redemption and exchange orders for Fund shares. These intermediaries are required by contract and applicable law to ensure that orders are executed at the NAV next determined after the intermediary receives the request in good form. These authorized intermediaries are responsible for transmitting requests and delivering funds on a timely basis.

In accordance with the USA PATRIOT Act of 2001, please note that the financial institution or intermediary will verify certain information on your account as part of the Funds' Anti-Money Laundering Program. As requested by your financial intermediary, you

should supply your full name, date of birth, social security number and permanent street address. Mailing addresses containing a P.O. Box will not be accepted.

Minimum Purchases

The Funds have no investment minimums, however, the financial institutions and intermediaries that sell the Funds' shares may have established minimum values for the accounts that they handle.

SELLING (REDEEMING) FUND SHARES

How to Sell Your Fund Shares

Shareholders may sell (redeem) their Fund shares through their financial institutions or intermediaries on any business day by following the procedures established when they opened their account or accounts. The sale price of each share will be the next NAV determined after a Fund (or authorized intermediary) receives a request to sell or redeem Fund shares. Normally, a Fund will pay for redeemed shares on the next business day after receiving a request, but it could take as long as seven days.

Redemption-In-Kind

Each Fund generally pays sale (redemption) proceeds in cash. Each Fund typically expects to meet redemption requests by using available cash (or cash equivalents) and/or selling portfolio assets to generate cash. However, under unusual conditions where the payment of cash is not in the best interest of a Fund or its remaining shareholders, a Fund might pay all or part of a shareholder's redemption proceeds in liquid investments with a market value equal to the redemption price (redemption-in-kind). If shares are redeemed in kind, a shareholder is likely to pay brokerage costs to sell the securities distributed, as well as taxes on any capital gains from the sale as with any redemption.

Suspension of Your Right to Sell Your Shares

Each Fund may suspend a shareholder's right to sell shares if the NYSE restricts trading, the SEC declares an emergency or for other reasons as permitted by law.

EXCHANGE PRIVILEGE

Shareholders of record may exchange shares of any Fund for shares of any other Fund on any business day by contacting their financial institution or intermediary. The financial institution or intermediary will contact the Funds' transfer agent to complete the exchange. This exchange privilege may be changed or canceled by a Fund at any time upon 60 days notice. Exchanges are generally made only between identically registered accounts. Any exchange involving a change in ownership will require a written request with signature(s) guaranteed. Signature guarantees will generally be accepted from domestic banks, brokers, dealers, credit unions, national securities exchanges, registered securities associations, clearing agencies and savings associations, as well as from participants in the NYSE Medallion Signature Program and the Securities Transfer Agents Medallion Program. A notary public is not an acceptable signature guarantor. Exercising the exchange privilege consists of two transactions: a sale of shares in one Fund and the purchase of shares in another; as a result, there may be tax consequences of the exchange. A shareholder could realize short- or long-term capital gains or losses. An exchange request received prior to the close of the NYSE will be made at that day's closing NAV per share. The Funds reserve the right to refuse the purchase side of any exchange that would not be in the best interests of a Fund or its shareholders and could adversely affect the Fund or its operations.

MARKET TIMING POLICY

Excessive or short-term purchases and redemptions of Fund shares have the potential to harm the Funds and their long-term shareholders. Such frequent trading of Fund shares may lead to, among other things, dilution in the value of Fund shares held by long-term shareholders, interference with the efficient management of the Funds' portfolios and increased brokerage and administrative costs. In addition to these generally applicable risks, Funds that invest a substantial portion of their assets in certain types of securities may be subject to additional risks. For example, Funds that invest in foreign securities that trade in overseas markets may be subject to the risk of a particular form of frequent trading called time-zone arbitrage, where shareholders of the Fund seek to take advantage of time-zone differences between the close of the overseas markets in which the Fund's securities are traded, and the close of U.S. markets. Arbitrage opportunities also may occur in Funds that hold small capitalization or small company securities or in Funds that invest in thinly traded securities.

The Funds are not designed to serve as vehicles for frequent trading in response to short-term fluctuations in the securities markets. Accordingly, the Funds' Boards of Trustees have adopted policies and procedures that are designed to deter such excessive or short-term trading. The Funds reserve the right to take appropriate action as they deem necessary to combat excessive or short-term trading of Fund shares, including, but not limited to, refusing to accept purchase orders. The Funds may also work, as necessary, with intermediaries that sell or facilitate the sale of Fund shares to prevent abusive trading practices in omnibus accounts. At a Fund's request, investors' taxpayer identification numbers and a record of their transactions may be turned over to the Fund by brokers and/or financial intermediaries.

Under no circumstances will the Funds, the Advisor or the distributor enter into any agreements with any investor to encourage, accommodate or facilitate excessive or short-term trading in the Funds. Although the Funds and the Advisor take steps to prevent abusive trading practices, there is no guarantee that all such practices will be detected or prevented.

Due to the nature of the AssetMark Platform, where Fund purchase and redemption transactions are submitted on behalf of clients invested in the AssetMark Platform in connection with an asset allocation model, it is highly unlikely that individual investment advisors or investors could engage in abusive trading strategies within the platform.

DISTRIBUTION OF FUND SHARES

Distributor

AssetMark Brokerage®, LLC, 1655 Grant Street, 10th Floor, Concord, California 94520, an affiliate of the Advisor, is the distributor for the shares of each of the Funds. Shares of each Fund are offered on a continuous basis.

COUNSEL, INDEPENDENT REGISTERED PUBLIC ACCOUNTING FIRM AND SERVICE PROVIDERS

Legal Counsel and Independent Registered Public Accounting Firm

Stradley Ronon Stevens & Young, LLP, 2005 Market Street, Suite 2600, Philadelphia, Pennsylvania 19103, serves as legal counsel to the Funds. Cohen & Company, Ltd., 342 North Water Street, Suite 830, Milwaukee, Wisconsin 53202, serves as the independent registered public accounting firm for the Funds.

Custodian, Fund Administrator, Transfer Agent, Fund Accountant and Shareholder Servicing Agents

U.S. Bank N.A. serves as custodian for the cash and securities of each Fund and the Subsidiary of the GuidePath® Managed Futures Strategy Fund. U.S. Bank N.A. does not assist in, and is not responsible for, investment decisions involving assets of the Funds. Fund Services acts as each Fund's administrator, transfer agent and fund accountant. In addition, certain other organizations that provide recordkeeping and other shareholder services may be entitled to receive fees from a Fund for shareholder support. Such support may include, among other things, assisting investors in processing their purchase, exchange or redemption requests, or processing dividend and distribution payments.

DIVIDENDS, DISTRIBUTIONS AND TAXES

DISTRIBUTIONS

Dividends and Distributions. Each Fund has elected and intends to continue to qualify each year as a regulated investment company under the Code. As a regulated investment company, a Fund generally pays no federal income tax on the income and gains it distributes to you. Each Fund, other than the Core Fixed Income Fund, the Multi-Asset Income Allocation Fund, the Flexible Income Allocation Fund, the Conservative Income Fund, and the Growth and Income Fund, expects to declare and distribute all of its net investment income, if any, to shareholders as dividends at least annually. The Core Fixed Income Fund, the Multi-Asset Income Allocation Fund, the Flexible Income Allocation Fund, the Conservative Income Fund, the Income Fund, and the Growth and Income Fund each expect to declare and distribute all of its net investment income, if any, to shareholders as dividends at least quarterly. Each Fund will distribute net realized capital gains, if any, at least annually, usually in December. A Fund may distribute such income dividends and capital gains more frequently, if necessary, in order to reduce or eliminate federal excise or income taxes on the Fund. The amount of any distribution will vary, and there is no guarantee a Fund will pay either an income dividend or a capital gains distribution. We automatically reinvest all dividends and any capital gains, unless you direct us to do otherwise.

Annual Statements. Each year, the Funds will send you an annual statement (Form 1099) of your account activity to assist you in completing your federal, state and local tax returns. Distributions declared in October, November or December to shareholders of record in such month, but paid in January, are taxable as if they were paid in December. Prior to issuing your statement, the Funds make every effort to reduce the number of corrected forms mailed to you. However, if a Fund finds it necessary to reclassify its distributions or adjust the cost basis of any covered shares (defined below) sold or exchanged after you receive your tax statement, the Fund will send you a corrected Form 1099.

Avoid "Buying a Dividend." At the time you purchase your Fund shares, a Fund's net asset value may reflect undistributed income, undistributed capital gains, or net unrealized appreciation in value of portfolio securities held by the Fund. For taxable investors, a subsequent distribution to you of such amounts, although constituting a return of your investment, would be taxable. Buying shares in a Fund just before it declares an income dividend or capital gains distribution is sometimes known as "buying a dividend."

TAX CONSIDERATIONS

Fund Distributions. Each Fund expects, based on its investment objective and strategies, that its distributions, if any, will be taxable as ordinary income, capital gains, or some combination of both. This is true whether you reinvest your distributions in additional Fund shares or receive them in cash.

For federal income tax purposes, Fund distributions of short-term capital gains are taxable to you as ordinary income. Fund distributions of long-term capital gains are taxable to you as long-term capital gains no matter how long you have owned your shares. A portion of income dividends reported by a Fund may be qualified dividend income eligible for taxation by individual shareholders at long-term capital gain rates provided certain holding period requirements are met. Income derived from investments in derivatives, fixed-income securities, U.S. real estate investment trusts, passive foreign investment companies, and income received "in lieu of" dividends in a securities lending transaction generally is not eligible for treatment as qualified dividend income.

The use of derivatives by a Fund may cause the Fund to realize higher amounts of ordinary income or short-term capital gain, distributions from which are taxable to individual shareholders at ordinary income tax rates rather than at the more favorable tax rates for long-term capital gain.

If a Fund qualifies to pass through to you the tax benefits from foreign taxes it pays on its investments, and elects to do so, then any foreign taxes it pays on these investments may be passed through to you as a foreign tax credit.

Portfolio turnover. For investors that hold their Fund shares in a taxable account, a Fund with a high portfolio turnover rate may result in higher taxes for shareholders. This is because a Fund with a high portfolio turnover rate may accelerate the recognition of capital gains to the Fund, which the Fund, in turn, will distribute to shareholders and more of such gains are likely to be taxable as short-term (ordinary income) rather than long-term capital gains in contrast to a comparable fund with a low turnover rate. Any such higher taxes would reduce the Fund's after-tax performance.

Sale or Redemption of Fund Shares. A sale or redemption of Fund shares is a taxable event and, accordingly, a capital gain or loss may be recognized. Your broker-dealer or other financial intermediary (such as a bank or financial advisor) (collectively, "broker-dealers") will be required to report to you and the IRS annually on Form 1099-B not only the gross proceeds of Fund shares you sell or redeem but also the cost basis for shares you sell or redeem that were purchased or acquired on or after January 1, 2012 ("covered shares"). Cost basis will be calculated using the broker-dealer's default method unless you instruct your broker-dealer to use a different calculation method. Shareholders should carefully review the cost basis information provided by the broker-dealer and make any additional basis, holding period or other adjustments that are required when reporting these amounts on their federal income tax returns. Please contact your broker-dealer with respect to reporting of cost basis and available elections for your account. Tax-advantaged retirement accounts will not be affected.

Medicare Tax. A 3.8% Medicare tax is imposed on certain net investment income (including ordinary dividends and capital gain distributions received from a Fund and net gains from redemptions or other taxable dispositions of Fund shares) of U.S. individuals, estates and trusts to the extent that such person's "modified adjusted gross income" (in the case of an individual) or "adjusted gross income" (in the case of an estate or trust) exceeds a threshold amount. This Medicare tax, if applicable, is reported by you on, and paid with, your federal income tax return.

Backup Withholding. By law, if you do not provide a Fund with your proper taxpayer identification number and certain required certifications, you may be subject to backup withholding on any distributions of income, capital gains, or proceeds from the sale of your shares. A Fund also must withhold if the IRS instructs it to do so. When withholding is required, the amount will be 24% of any distributions or proceeds paid.

State and Local Taxes. Fund distributions and gains from the sale or exchange of your Fund shares generally are subject to state and local taxes. State and local tax laws vary; please consult your tax advisor.

Non-U.S. Investors. Non-U.S. investors may be subject to U.S. withholding tax at a 30% or lower treaty rate and U.S. estate tax and are subject to special U.S. tax certification requirements to avoid backup withholding and claim any treaty benefits. Exemptions from U.S. withholding tax are provided for certain capital gain dividends paid by a Fund from net long-term capital gains, interest-related dividends paid by the Fund from its qualified net interest income from US sources and short-term capital gain dividends, if such amounts are reported by a Fund. However, notwithstanding such exemptions from U.S. withholding at the source, any such dividends and distributions of income and capital gains will be subject to backup withholding at a rate of 24% if you fail to properly certify that you are not a U.S. person.

The Fund reserves the right to not report interest-related dividends or short-term capital gain dividends. Additionally, the Fund's reporting of interest-related dividends or short-term capital gain dividends may not be passed through to shareholders by intermediaries who have assumed tax reporting responsibilities for this income in managed or omnibus accounts due to systems limitations or operational constraints.

Other Reporting and Withholding Requirements. Under the Foreign Account Tax Compliance Act ("FATCA"), a Fund will be required to withhold a 30% tax on income dividends made by the Fund to certain foreign entities, referred to as foreign financial institutions or nonfinancial foreign entities, that fail to comply (or be deemed compliant) with extensive reporting and withholding requirements

designed to inform the U.S. Department of the Treasury of U.S.-owned foreign investment accounts. After Dec. 31, 2018, FATCA withholding would have applied to certain capital gain distributions, return of capital distributions and the proceeds arising from the sale of Fund shares; however, based on proposed regulations issued by the IRS which can be relied upon currently, such withholding is no longer required unless final regulations provide otherwise (which is not expected). A Fund may disclose the information that it receives from its shareholders to the IRS, non-U.S. taxing authorities or other parties as necessary to comply with FATCA or similar laws. Withholding also may be required if a foreign entity that is a shareholder of a Fund fails to provide the Fund with appropriate certifications or other documentation concerning its status under FATCA.

This discussion of "DIVIDENDS, DISTRIBUTIONS AND TAXES" is not intended or written to be used as tax advice. Because everyone's tax situation is unique, you should consult your tax professional about federal, state, local or foreign tax consequences before making an investment in a Fund.

OTHER INFORMATION

Commodity Pool Operator Exclusion and Regulation

The Advisor has claimed an exclusion from the definition of commodity pool operator under the Commodity Exchange Act ("CEA") and the rules of the Commodity Futures Trading Commission (the "CFTC") with respect to the GuideMark® and GuidePath® Funds, other than the GuidePath® Managed Futures Strategy Fund. The Funds for which such exclusion has been claimed are referred to herein as the "Excluded Funds." The Advisor is therefore not subject to registration or regulation as a commodity pool operator under the CEA with respect to the Excluded Funds. The Excluded Funds are not intended as vehicles for trading in the futures, commodity options or swaps markets. In addition, the Advisor is relying upon a related exclusion from the definition of commodity trading advisor under the CEA and the rules of the CFTC. The CFTC has neither reviewed nor approved the Advisor's reliance on these exclusions, or the Funds, their investment strategies or this prospectus.

Each Excluded Fund's investments in futures, commodity options or swaps will be limited in accordance with the terms of the exclusion upon which the Advisor relies.

GuidePath® Managed Futures Strategy Fund

The Advisor is registered as a commodity pool operator under the CEA and the rules of the CFTC and, with respect to the GuidePath® Managed Futures Strategy Fund and its Subsidiary (together, the "Non-Excluded Fund") is subject to regulation as a commodity pool operator under the CEA. The Advisor is also a member of the National Futures Association ("NFA") and is subject to certain NFA rules and bylaws as they apply to commodity pool operators of registered investment companies. The CFTC has adopted rules regarding the disclosure, reporting and recordkeeping requirements that apply with respect to the Non-Excluded Fund as a result of the Advisor's registration as a commodity pool operator. Generally, these rules allow for substituted compliance with CFTC disclosure and shareholder reporting requirements, based on the Advisor's compliance with comparable SEC requirements. This means that for most of the CFTC's disclosure and shareholder reporting requirements applicable to the Advisor as the commodity pool operator of the Non-Excluded Fund, the Advisor's compliance with SEC disclosure and shareholder reporting requirements will be deemed to fulfill the Advisor's CFTC compliance obligations. As the Non-Excluded Fund is operated subject to CFTC regulation, the Fund may incur additional compliance and related expenses. The CFTC has neither reviewed nor approved the Funds, their investment strategies or this prospectus.

INDEX DESCRIPTIONS

Each of the following indexes is unmanaged and cannot be invested in directly. The indexes do not reflect any deductions for fees, expenses or taxes.

Bloomberg U.S. Aggregate Bond Index

The Bloomberg U.S. Aggregate Bond Index is a broad-based benchmark that measures the investment-grade, U.S. dollar-denominated, fixed-rate taxable bond market, including Treasuries, government-related and corporate debt securities, mortgage- and asset-backed securities. All securities contained in the Bloomberg U.S. Aggregate Bond Index have a minimum term to maturity of one year.

Bloomberg U.S. Treasury 1-3 Year Bond Index

The Bloomberg U.S. Treasury 1-3 Year Bond Index measures the performance of the U.S. government bond market and includes public obligations of the U.S. Treasury with a maturity between 1 and up to (but not including) 3 years. Certain special issues, such as state and local government series bonds (SLGs), as well as U.S. Treasury TIPS, are excluded. Separate trading of registered interest and principal securities (STRIPS) are excluded from the Index because their inclusion would result in double-counting.

FTSE 3-Month Treasury Bill Index

FTSE 3-Month Treasury Bill Index tracks the performance of U.S. Treasury Bills with a remaining maturity of three months.

Morningstar Multi-Asset High Income Index

The Morningstar Multi-Asset High Income Index is a broadly diversified index that seeks to deliver high current income while maintaining long-term capital appreciation.

MSCI Emerging Markets Index

The MSCI Emerging Markets Index measures the equity market performance of countries considered to represent emerging markets. The emerging market country indices included are: Brazil, Chile, China, Colombia, Czech Republic, Egypt, Greece, Hungary, India, Indonesia, Korea, Kuwait, Malaysia, Mexico, Peru, Philippines, Poland, Qatar, Saudi Arabia, South Africa, Taiwan, Thailand, Turkey and United Arab Emirates.

MSCI World ex-USA Index

The MSCI World ex-USA Index captures large and mid-cap representation across 22 of 23 developed markets countries, excluding the U.S. The developed market country indices included are: Australia, Austria, Belgium, Canada, Denmark, Finland, France, Germany, Hong Kong, Ireland, Israel, Italy, Japan, Netherlands, New Zealand, Norway, Portugal, Singapore, Spain, Sweden, Switzerland and the United Kingdom.

MSCI USA High Dividend Yield Index

The MSCI USA High Dividend Yield Index is based on the MSCI USA Index, its parent index, and includes large and mid cap stocks. The index is designed to reflect the performance of equities in the parent index (excluding REITs) with higher dividend income and quality characteristics than average dividend yields that are both sustainable and persistent. The index also applies quality screens and reviews 12-month past performance to omit stocks with potentially deteriorating fundamentals that could force them to cut or reduce dividends.

Russell 1000® Index

The Russell 1000® Index measures the performance of the large-cap segment of the U.S. equity universe. As of April 28, 2023, the market capitalization of the companies in the Russell 1000® Index ranged from \$2.4 billion to \$2.7 trillion.

Russell 2500TM Index

The Russell 2500TM Index measures the performance of the small- to mid-cap segment of the U.S. equity universe, commonly referred to as "smid" cap. It includes approximately 2,500 of the smallest securities based on a combination of their market cap and current index membership. As of April 28, 2023, the market capitalization of the companies in the Russell 2500TM Index ranged from \$159.5 million to \$15.8 billion.

SG Trend Index

The SG Trend Index is designed to track the 10 largest (by AUM) trend following commodity trading advisors and be representative of the trend followers in the managed futures space. Managers must meet the following criteria: must be open to new investment, must report returns on a daily basis, must be an industry recognized trend follower as determined at the discretion of the SG Index Committee, and must exhibit significant correlation to trend following peers and the SG Trend Indicator. Currently, one of the ten managers whose performance is tracked by the index is AlphaSimplex Group LLC, sub-advisor to the GuidePath® Managed Futures Strategy Fund.

S&P 500 Daily Risk Control 10% Index

The S&P 500® Daily Risk Control 10% Index represents a portfolio of the S&P 500® Low Volatility Index plus an interest accruing cash component. The index is dynamically rebalanced to target a 10% level of volatility. Volatility is calculated as a function of historical returns.

S&P® Target Risk Aggressive Index

The S&P® Target Risk Aggressive Index is designed to measure the performance of an investment benchmark strategy which seeks to emphasize exposure to equity securities, maximizing opportunities for long-term capital accumulation, while also allocating a portion of exposure to fixed income to enhance portfolio efficiency.

S&P® Target Risk Conservative Index

The S&P® Target Risk Conservative Index seeks to emphasize exposure to fixed income securities in order to produce a current income stream and avoid excessive volatility of returns. Equity securities are included to protect long-term purchasing power.

FINANCIAL HIGHLIGHTS

The financial highlights tables are intended to help you understand the financial performance for each Fund for the past five years, or if shorter, the period of each Fund's operations. Certain information reflects financial results for a single Fund share. The total returns in the tables represent the rate that an investor would have earned or lost on an investment in the Fund (assuming reinvestment of all dividends and distributions). This information has been audited by Cohen & Company, Ltd., each Fund's independent registered public accounting firm, whose report, along with the Funds' financial statements, is included in the Funds' most recent Annual Report, (GPS Funds I Annual Report) and (GPS Funds II Annual Report), which is available upon request.

	Large Cap Core Fund				
			Service		
	Year Ended March 31, 2023	Year Ended March 31, 2022	Year Ended March 31, 2021	Year Ended March 31, 2020	Year Ended March 31, 2019
Per share data for a share of capital stock outstanding for the entire year and selected information for the year are as follows:					
Net asset value, beginning of year	\$28.797	\$26.584	\$16.106	\$18.401	\$17.503
Income from investment operations:					
Net investment income ¹	0.205	0.096	0.059	0.114	0.073
Net realized and unrealized gains (losses) on investments	(2.879)	3.045	10.515	(2.202)	1.184
Total from investment operations	(2.674)	3.141	10.574	(2.088)	1.257
Less distributions:					
Distributions from net investment income	(0.161)	(0.121)	(0.096)	(0.021)	(0.076)
Distributions from net realized gains	(2.142)	(0.807)		(0.186)	(0.283)
Total distributions	(2.303)	(0.928)	(0.096)	(0.207)	(0.359)
Net asset value, end of year	\$23.820	\$28.797	\$26.584	\$16.106	\$18.401
Total return	(8.81)%	11.59%	65.69%	(11.59)%	7.47%
Supplemental data and ratios:					
Net assets, end of year	\$607,841,824	\$691,938,719	\$602,158,947	\$326,952,939	\$332,500,169
Ratio of expenses to average net assets					
Before expense reimbursement (recapture) and securities lending credit including	0.000	0.00~		4.40%	4.00%
interest expense ²	0.90%	0.89%	1.15%	1.18%	1.22%
After expense reimbursement (recapture) and securities lending credit including interest expense ²	0.87%	0.89%	1.10%	1.14%	1.19%
Ratio of net investment income (loss) to average net assets	0.67 70	0.0770	1.10%	1.1476	1.17/0
Before expense reimbursement (recapture) and securities lending credit	0.79%	0.33%	0.21%	0.55%	0.37%
After expense reimbursement (recapture) and securities lending credit	0.82%	0.33%	0.26%	0.59%	0.40%
Portfolio turnover rate	46.39%	25.18%	34.13%	28.54%	45.31%

Net investment income per share has been calculated based on average shares outstanding during the year.

² Includes interest expense where applicable. Interest expense was 0.00%, 0.00%, 0.00%, 0.00% and 0.00%, respectively.

	Emerging Markets Fund				
			Service		
	Year Ended March 31, 2023	Year Ended March 31, 2022	Year Ended March 31, 2021	Year Ended March 31, 2020	Year Ended March 31, 2019
Per share data for a share of capital stock outstanding for the entire year and selected information for the year are as follows:					
Net asset value, beginning of year	\$13.573	\$16.502	\$10.516	\$13.278	\$17.063
Income from investment operations:					
Net investment income ¹	0.324	0.214	0.049	0.175	0.109
Net realized and unrealized gains (losses) on investments	(1.870)	(1.727)	5.968	(2.690)	(2.028)
Total from investment operations	(1.546)	(1.513)	6.017	(2.515)	(1.919)
Less distributions:					
Distributions from net investment income	(0.486)	(0.258)	(0.031)	(0.247)	(1.196)
Distributions from net realized gains	(1.242)	(1.158)			(0.670)
Total distributions	(1.728)	(1.416)	(0.031)	(0.247)	(1.866)
Net asset value, end of year	\$10.299	\$13.573	\$16.502	\$10.516	\$13.278
Total return	(11.02)%	(9.75)%	57.85%3	(19.40)%	(10.05)%
Supplemental data and ratios:					
Net assets, end of year	\$45,699,264	\$71,780,033	\$96,895,863	\$64,153,851	\$85,623,549
Ratio of expenses to average net assets					
Before expense reimbursement (recapture) and securities lending credit including					
interest expense ²	1.84%	1.40%	1.55%	1.79%	1.69%
After expense reimbursement (recapture) and securities lending credit including	1 400	1.200/	1 (40)	1 (50)	1 6601
interest expense ²	1.40%	1.39%	1.64%	1.65%	1.66%
Before expense reimbursement (recapture) and securities lending credit	2.39%	1.32%	0.43%	1.20%	0.72%
After expense reimbursement (recapture) and securities lending credit	2.83%	1.33%	0.43%	1.34%	0.72%
Portfolio turnover rate	43.50%	47.80%	58.36%	42.60%	47.18%
	13.3070	17.0070	30.3070	12.0070	17.1070

Net investment income per share has been calculated based on average shares outstanding during the year.

² Includes interest expense where applicable. Interest expense was 0.01%, 0.00%, 0.00%, 0.00% and 0.01%, respectively.

³ The returns reflect the actual performance for each period and do not include the impact of any adjustments made for financial reporting required by Generally Accepted Accounting Principles (GAAP).

	Small/Mid Cap Core Fund				
			Service		
	Year Ended March 31, 2023	Year Ended March 31, 2022	Year Ended March 31, 2021	Year Ended March 31, 2020	Year Ended March 31, 2019
Per share data for a share of capital stock outstanding for the entire year and selected information for the year are as follows:					
Net asset value, beginning of year	\$19.122	\$21.067	\$10.765	\$14.385	\$14.908
Income from investment operations: Net investment income (loss) ¹ Net realized and unrealized gains (losses) on investments	0.089 (2.074)	0.002 0.447	(0.040) 10.720	(0.007) (3.393)	(0.022) 0.348
Total from investment operations	(1.985)	0.449	10.680	(3.400)	0.326
Less distributions: Distributions from net investment income Distributions from net realized gains	(0.063) (0.311)	(0.046) (2.348)	(0.024) (0.354)	(0.016) (0.204)	(0.849)
Total distributions	(0.374)	(2.394)	(0.378)	(0.220)	(0.849)
Net asset value, end of year	\$16.763	\$19.122	\$21.067	\$10.765	\$14.385
Total return	(10.34)%	1.38%	99.76%	(24.10)%	2.99%
Supplemental data and ratios: Net assets, end of year Ratio of expenses to average net assets	\$95,300,950	\$107,105,729	\$92,756,350	\$52,904,611	\$63,904,945
Before expense reimbursement (recapture) and securities lending credit including interest expense ²	1.17%	1.17%	1.46%	1.50%	1.56%
interest expense ²	1.06%	1.14%	1.31%	1.39%	1.45%
Before expense reimbursement (recapture) and securities lending credit	0.41% 0.52%	(0.03)% 0.01%	(0.40)% (0.25)%	(0.16)% (0.05)%	(0.25)% (0.14)%

24.59%

36.38%

37.81%

26.54%

39.01%

Portfolio turnover rate

Net investment income/(loss) per share has been calculated based on average shares outstanding during the year. Includes interest expense where applicable. Interest expense was 0.00%, 0.00%, 0.00%, 0.00% and 0.00%, respectively.

	World ex-US Fund				
			Service		
	Year Ended March 31, 2023	Year Ended March 31, 2022	Year Ended March 31, 2021	Year Ended March 31, 2020	Year Ended March 31, 2019
Per share data for a share of capital stock outstanding for the entire year and selected information for the year are as follows: Net asset value, beginning of year	\$10.306	\$10.445	\$7.303	\$8.856	\$9.507
Income from investment operations: Net investment income ¹ Net realized and unrealized gains (losses) on investments	0.229 (0.526)	0.131 (0.150)	0.081	0.142 (1.538)	0.121 (0.643)
Total from investment operations	(0.297)	(0.019)	3.344	(1.396)	(0.522)
Less distributions: Distributions from net investment income Distributions from net realized gains	(0.210) (0.072)	(0.120)	(0.202)	(0.157)	(0.129)
Total distributions	(0.282)				
Net asset value, end of year	\$9.727	\$10.306	\$10.445	\$7.303	\$8.856
Total return	(2.70)%	(0.27)%	45.89%	(16.16)%	(5.36)%
Supplemental data and ratios: Net assets, end of year Ratio of expenses to average net assets	\$109,714,796	\$125,033,842	\$138,023,708	\$110,561,165	\$216,435,566
Before expense reimbursement (recapture) and securities lending credit including interest expense ²	1.26%	1.25%	1.38%	1.36%	1.40%
interest expense ²	1.14%	1.14%	1.37%	1.35%	1.39%
Ratio of net investment income to average net assets	0.27%	1.000	0.00%	1.50%	1.22%
Before expense reimbursement (recapture) and securities lending credit	2.37% 2.49%	1.08% 1.19%	0.88% 0.89%	1.58% 1.59%	1.32% 1.33%
After expense remioursement (recapture) and securities rending credit	2.49%	1.19%	0.89%	1.39%	1.55%

33.89%

54.13%

25.52%

46.15%

59.18%

Portfolio Turnover is calculated for the Fund as a whole.

Net investment income per share has been calculated based on average shares outstanding during the year.

² Includes interest expense where applicable. Interest expense was 0.00%, 0.00%, 0.00%, 0.00% and 0.00%, respectively.

	Core Fixed Income Fund				
			Service		
	Year Ended March 31, 2023	Year Ended March 31, 2022	Year Ended March 31, 2021	Year Ended March 31, 2020	Year Ended March 31, 2019
Per share data for a share of capital stock outstanding for the entire year and selected information for the year are as follows:					
Net asset value, beginning of year	\$9.009	\$9.700	\$9.798	\$9.270	\$9.131
Income from investment operations:					
Net investment income ¹	0.194	0.110	0.112	0.170	0.176
Net realized and unrealized gains (losses) on investments	(0.740)	(0.571)	0.1413	0.490	0.144
Total from investment operations	(0.546)	(0.461)	0.253	0.660	0.320
Less distributions:					
Distributions from net investment income	(0.197)	(0.124)	(0.184)	(0.108)	(0.181)
Distributions from net realized gains		(0.106)	(0.167)	(0.024)	
Total distributions	(0.197)	(0.230)	(0.351)	(0.132)	(0.181)
Net asset value, end of year	\$8.266	\$9.009	\$9.700	\$9.798	\$9.270
Total return	(6.02)%	(4.88)%	2.47%	7.16%	3.57%
Supplemental data and ratios:					
Net assets, end of year	\$170,247,628	\$200,560,432	\$188,033,933	\$135,386,961	\$132,792,238
Ratio of expenses to average net assets					
Before expense reimbursement (recapture) and securities lending credit including					
interest expense ²	0.99%	0.99%	1.28%	1.29%	1.34%
After expense reimbursement (recapture) and securities lending credit including					
interest expense ²	0.94%	0.94%	1.19%	1.19%	1.19%
Ratio of net investment income to average net assets					
Before expense reimbursement (recapture) and securities lending credit	2.28%	1.09%	1.01%	1.67%	1.80%
After expense reimbursement (recapture) and securities lending credit	2.33%	1.14%	1.10%	1.77%	1.95%
Portfolio turnover rate	252.14%	263.72%	283.45%	278.67%	239.11%

¹ Net investment income/ (loss) per share has been calculated based on average shares outstanding during the year.

² Includes interest expense where applicable. Interest expense was 0.00%, 0.00%, 0.00%, 0.00% and 0.00%, respectively.

³ Realized and unrealized gains and losses per shares in this caption are balancing amounts necessary to reconcile the change in net asset value per share for the year, and may not reconcile with aggregate gains and losses in the Statement of Operations due to share transactions for the year.

	Growth Allocation Fund				
			Service		
	Year Ended March 31, 2023	Year Ended March 31, 2022	Year Ended March 31, 2021	Year Ended March 31, 2020	Year Ended March 31, 2019
Per share data for a share of capital stock outstanding for the entire year and selected information for the year are as follows:					
Net asset value, beginning of year	\$16.029	\$15.636	\$10.062	\$11.477	\$11.458
Income from investment operations:					
Net investment income ¹	0.127	0.126	0.064	0.128	0.160
Net realized and unrealized gains (losses) on investments	(1.718)	0.726	5.780	(1.402)	0.003^{5}
Total from investment operations	(1.591)	0.852	5.844	(1.274)	0.163
Less distributions:					
Distributions from net investment income	(0.028)	(0.129)	(0.072)	(0.141)	(0.132)
Distributions from net realized gains	(0.506)	(0.330)	(0.198)	_	(0.012)
Total distributions	(0.534)	(0.459)	(0.270)	(0.141)	(0.144)
Net asset value, end of year	\$13.904	\$16.029	\$15.636	\$10.062	\$11.477
Total return	(9.69)%	5.22%	58.23%	(11.35)%	1.61%
Supplemental data and ratios:					
Net assets, end of year	\$950,178,503 \$	51,136,476,058 \$	\$1,075,230,154	\$739,949,997	\$788,314,442
Ratio of expenses to average net assets ²					
Before expense reimbursement (recapture) and securities lending credit including					
interest expense ³	0.69%	0.68%	0.94%	0.97%	1.00%
After expense reimbursement (recapture) and securities lending credit including					
interest expense ³	0.64%	0.64%	0.90%	0.93%	0.95%
Ratio of net investment income to average net assets ⁴					
Before expense reimbursement (recapture) and securities lending credit	0.87%	0.71%	0.44%	1.03%	1.35%
After expense reimbursement (recapture) and securities lending credit	0.92%	0.75%	0.48%	1.07%	1.40%
Portfolio turnover rate	22.84%	17.09%	39.58%	37.80%	53.89%

- 1 Net investment income per share has been calculated based on average shares outstanding during the year.
- 2 These ratios exclude the impact of the expenses of the underlying investment companies and exchange-traded funds in which the Fund invests.
- 3 Includes interest expense where applicable. Interest expense was 0.01%, 0.00%, 0.00%, 0.00% and 0.01%, respectively.
- 4 Recognition of the net investment income by the Fund is affected by the timing of the declaration of dividends by the underlying investment companies and exchange-traded funds in which the Fund invests.
- 5 Realized and unrealized gains and losses per shares in this caption are balancing amounts necessary to reconcile the change in net asset value per share for the year, and may not reconcile with aggregate gains and losses in the Statements of Operations due to share transactions for the year.

	Conservative Allocation Fund				
			Service		<u> </u>
	Year Ended March 31, 2023	Year Ended March 31, 2022	Year Ended March 31, 2021	Year Ended March 31, 2020	Year Ended March 31, 2019
Per share data for a share of capital stock outstanding for the entire year and selected information for the year are as follows:					
Net asset value, beginning of year	\$10.978	\$11.070	\$9.137	\$9.617	\$9.482
Income from investment operations:					
Net investment income ¹	0.266	0.207	0.199	0.226	0.196
Net realized and unrealized gains (losses) on investments	(0.865)	0.098	1.959	(0.490)	0.107
Total from investment operations	(0.599)	0.305	2.158	(0.264)	0.303
Less distributions:					
Distributions from net investment income	(0.175)	(0.202)	(0.189)	(0.216)	(0.153)
Distributions from net realized gains	(0.039)	(0.195)	(0.036)		(0.015)
Total distributions	(0.214)	(0.397)	(0.225)	(0.216)	(0.168)
Net asset value, end of year	\$10.165	\$10.978	\$11.070	\$9.137	\$9.617
Total return	(5.39)%	2.60%	23.67%	(2.99)%	3.35%
Supplemental data and ratios:					
Net assets, end of year	\$428,327,883	\$509,796,048	\$461,123,761	\$314,935,864	\$337,130,990
Ratio of expenses to average net assets ²					
Before expense reimbursement (recapture) and securities lending credit including					
interest expense ³	0.71%	0.70%	0.96%	0.99%	1.02%
After expense reimbursement (recapture) and securities lending credit including					
interest expense ³	0.45%	0.45%	0.70%	0.70%	0.70%
Ratio of net investment income to average net assets ⁴					
Before expense reimbursement (recapture) and securities lending credit	2.37%	1.56%	1.64%	1.98%	1.75%
After expense reimbursement (recapture) and securities lending credit	2.63%	1.81%	1.90%	2.27%	2.07%
Portfolio turnover rate	48.39%	28.28%	38.17%	58.96%	69.19%

- 1 Net investment income per share has been calculated based on average shares outstanding during the year.
- 2 These ratios exclude the impact of the expenses of the underlying investment companies and exchange-traded funds in which the Fund invests.
- 3 Includes interest expense where applicable. Interest expense was 0.00%, 0.00%, 0.00%, 0.00% and 0.00%, respectively.
- 4 Recognition of the net investment income by the Fund is affected by the timing of the declaration of dividends by the underlying investment companies and exchange-traded funds in which the Fund invests.

	Tactical Allocation Fund				
	Service				
	Year Ended March 31, 2023	Year Ended March 31, 2022	Year Ended March 31, 2021	Year Ended March 31, 2020	Year Ended March 31, 2019
Per share data for a share of capital stock outstanding for the entire year and selected information for the year are as follows:					
Net asset value, beginning of year	\$11.400	\$11.394	\$9.960	\$10.919	\$10.907
Income from investment operations:					
Net investment income ¹	0.149	0.047	0.010	0.061	0.074
Net realized and unrealized gains (losses) on investments	(0.486)	1.154	1.941	(0.515)	0.410
Total from investment operations	(0.337)	1.201	1.951	(0.454)	0.484
Less distributions:			<u></u> -		
Distributions from net investment income	_	(0.053)	(0.005)	(0.058)	(0.066)
Distributions from net realized gains	(0.500)	(1.142)	(0.512)	(0.447)	(0.406)
Total distributions	(0.500)	(1.195)	(0.517)	(0.505)	(0.472)
Net asset value, end of year	\$10.563	\$11.400	\$11.394	\$9.960	\$10.919
Total return	(2.90)%	10.32%	19.96%	(4.83)%	4.96%
Supplemental data and ratios:					
Net assets, end of year	\$500,975,471	\$518,623,186	\$469,311,387	\$323,199,482	\$341,839,666
Ratio of expenses to average net assets ²					
Before expense reimbursement (recapture) and securities lending credit including	0.000	0.04.2	4.05~		~
interest expense ³	0.80%	0.81%	1.07%	1.10%	1.11%
After expense reimbursement (recapture) and securities lending credit including interest expense ³	0.79%	0.78%	1.05%	1.06%	1.03%
Ratio of net investment income to average net assets ⁴	0.7970	0.7670	1.03 //	1.00 /6	1.03 /6
Before expense reimbursement (recapture) and securities lending credit	1.37%	0.36%	0.07%	0.50%	0.58%
After expense reimbursement (recapture) and securities lending credit	1.38%	0.39%	0.09%	0.54%	0.66%
Portfolio turnover rate	248.27%	406.19%	443.30%	500.28%	336.60%

- 1 Net investment income per share has been calculated based on average shares outstanding during the year.
- 2 These ratios exclude the impact of the expenses of the underlying investment companies and exchange-traded funds in which the Fund invests.
- 3 Includes interest expense where applicable. Interest expense was 0.00%, 0.00%, 0.00%, 0.00% and 0.00%, respectively.
- 4 Recognition of the net investment income by the Fund is affected by the timing of the declaration of dividends by the underlying investment companies and exchange-traded funds in which the Fund invests.

	Absolute Return Allocation Fund				
	Service				_
	Year Ended March 31, 2023	Year Ended March 31, 2022	Year Ended March 31, 2021	Year Ended March 31, 2020	Year Ended March 31, 2019
Per share data for a share of capital stock outstanding for the entire year and selected information for the year are as follows:					
Net asset value, beginning of year	\$10.080	\$10.578	\$10.010	\$10.402	\$10.348
Income from investment operations:					
Net investment income ¹	0.286	0.227	0.195	0.266	0.283
Net realized and unrealized gains (losses) on investments	(0.750)	(0.515)	0.6345	(0.368)	$(0.001)^5$
Total from investment operations	(0.464)	(0.288)	0.829	(0.102)	0.282
Less distributions:					
Distributions from net investment income	(0.222)	(0.210)	(0.261)	(0.290)	(0.228)
Total distributions	(0.222)	(0.210)	(0.261)	(0.290)	(0.228)
Net asset value, end of year	\$9.394	\$10.080	\$10.578	\$10.010	\$10.402
Total return	(4.56)%	(2.80)%	8.26%	(1.11)%	2.81%
Supplemental data and ratios:					
Net assets, end of year	\$224,226,970	\$236,003,490	\$212,656,486	\$391,177,265	\$312,866,645
Ratio of expenses to average net assets ²					
Before expense reimbursement (recapture) and securities lending credit including					
interest expense ³	0.86%	0.82%	1.09%	1.10%	1.11%
After expense reimbursement (recapture) and securities lending credit including					
interest expense ³	0.58%	0.55%	0.81%	0.81%	0.80%
Ratio of net investment income to average net assets ⁴					
Before expense reimbursement (recapture) and securities lending credit	2.73%	1.87%	1.57%	2.22%	2.44%
After expense reimbursement (recapture) and securities lending credit	3.01%	2.14%	1.85%	2.51%	2.75%
Portfolio turnover rate	152.99%	27.64%	65.03%	161.00%	146.82%

- 1 Net investment income per share has been calculated based on average shares outstanding during the year.
- 2 These ratios exclude the impact of the expenses of the underlying investment companies and exchange-traded funds in which the Fund invests.
- 3 Includes interest expense where applicable. Interest expense was 0.03%, 0.00%, 0.01%, 0.01% and 0.00%, respectively.
- 4 Recognition of the net investment income by the Fund is affected by the timing of the declaration of dividends by the underlying investment companies and exchange-traded funds in which the Fund invests.
- 5 Realized and unrealized gains and losses per share in this caption are balancing amounts necessary to reconcile the change in net asset value per share for the year, and may not reconcile with aggregate gains and losses in the Statements of Operations due to share transactions for the year.

	Multi-Asset Income Allocation Fund				
			Service		
	Year Ended March 31, 2023	Year Ended March 31, 2022	Year Ended March 31, 2021	Year Ended March 31, 2020	Year Ended March 31, 2019
Per share data for a share of capital stock outstanding for the entire year and selected information for the year are as follows:					
Net asset value, beginning of year	\$11.373	\$11.332	\$9.056	\$10.660	\$10.603
Income from investment operations:					
Net investment income ¹	0.370	0.313	0.270	0.344	0.358
Net realized and unrealized gains (losses) on investments	(1.169)	0.044	2.272	(1.632)	0.062
Total from investment operations	(0.799)	0.357	2.542	(1.288)	0.420
Less distributions:					
Distributions from net investment income	(0.407)	(0.316)	(0.266)	(0.313)	(0.363)
Distributions from net realized gains				(0.003)	
Total distributions	(0.407)	(0.316)	(0.266)	(0.316)	(0.363)
Net asset value, end of year	\$10.167	\$11.373	\$11.332	\$9.056	\$10.660
Total return	(6.92)%	3.09%	28.42%	(12.53)%	4.13%
Supplemental data and ratios:					
Net assets, end of year	\$88,872,229	\$111,888,042	\$132,821,013	\$112,044,753	\$132,260,092
Ratio of expenses to average net assets ²					
Before expense reimbursement (recapture) and securities lending credit including					
interest expense ³	0.85%	0.84%	1.09%	1.12%	1.15%
After expense reimbursement (recapture) and securities lending credit including interest expense ³	0.59%	0.70%	0.96%	0.92%	0.82%
Ratio of net investment income to average net assets ⁴	0.5776	0.70%	0.50 %	0.7270	0.0270
Before expense reimbursement (recapture) and securities lending credit	3.32%	2.55%	2.48%	2.99%	3.08%
After expense reimbursement (recapture) and securities lending credit	3.58%	2.69%	2.61%	3.19%	3.41%
Portfolio turnover rate	65.66%	24.21%	73.27%	85.15%	44.77%

¹ Net investment income per share has been calculated based on average shares outstanding during the year.

² These ratios exclude the impact of the expenses of the underlying investment companies and exchange-traded funds in which the Fund invests.

³ Includes interest expense where applicable. Interest expense was 0.01%, 0.00%, 0.00%, 0.00% and 0.00%, respectively.

⁴ Recognition of the net investment income by the Fund is affected by the timing of the declaration of dividends by the underlying investment companies and exchange-traded funds in which the Fund invests.

Flexible Income Allocation Fund				
		Service		
Year Ended March 31, 2023	Year Ended March 31, 2022	Year Ended March 31, 2021	Year Ended March 31, 2020	Year Ended March 31, 2019
\$9.991	\$10.497	\$9.304	\$9.366	\$9.525
0.230	0.213	0.250	0.331	0.361
(0.960)	(0.445)	1.1752	$(0.076)^2$	(0.173)
(0.730)	(0.232)	1.425	0.255	0.188
(0.220)	(0.207)	(0.232)	(0.317)	(0.347)
(0.067)	(0.067)			
(0.287)	(0.274)	(0.232)	(0.317)	(0.347)
\$8.974	\$9.991	\$10.497	\$9.304	\$9.366
(7.27)%	(2.33)%	15.38%	2.76%	2.00%
\$295,106,939	\$347,766,775	\$279,838,116	\$98,516,379	\$59,741,077
0.700	0.700	0.00~	4.05%	
0.70%	0.70%	0.99%	1.05%	1.15%
0.500/	0.500/	0.750	0.750	0.77%
0.30%	0.30%	0.73%	0.73%	0.77%
2 28%	1 83%	2 17%	3 20%	3.45%
				3.83%
483.66%	195.55%	211.84%	517.05%	380.48%
	\$9.991 0.230 (0.960) (0.730) (0.220) (0.067) (0.287) \$8.974 (7.27)% \$295,106,939 0.70% 0.50% 2.28% 2.48%	Year Ended March 31, 2023 Year Ended March 31, 2022 \$9.991 \$10.497 0.230 (0.960) (0.445) (0.730) (0.232) (0.730) (0.232) (0.220) (0.207) (0.067) (0.067) (0.067) (0.287) (0.274) (0.287) (0.274) (2.33)% \$295,106,939 \$347,766,775 0.70% (0.50%) (0.50%) (0.50%) (2.28%) (2.48%) (2.03%)	Year Ended March 31, 2023 Year Ended March 31, 2021 Year Ended March 31, 2021 \$9.991 \$10.497 \$9.304 0.230 0.213 0.250 (0.960) (0.445) 1.175² (0.730) (0.232) 1.425 (0.220) (0.207) (0.232) (0.067) (0.067) — (0.287) (0.274) (0.232) \$8.974 \$9.991 \$10.497 (7.27)% (2.33)% 15.38% \$295,106,939 \$347,766,775 \$279,838,116 0.70% 0.70% 0.99% 0.50% 0.50% 0.75% 2.28% 1.83% 2.17% 2.48% 2.03% 2.41%	Year Ended March 31, 2023 Year Ended March 31, 2021 Year Ended March 31, 2021 Year Ended March 31, 2020 \$9.991 \$10.497 \$9.304 \$9.366 0.230 0.213 0.250 0.331 (0.960) (0.445) 1.1752 (0.076)2 (0.730) (0.232) 1.425 0.255 (0.220) (0.207) (0.232) (0.317) (0.067) (0.067) — — (0.287) (0.274) (0.232) (0.317) \$8.974 \$9.991 \$10.497 \$9.304 (7.27)% (2.33)% 15.38% 2.76% \$295,106,939 \$347,766,775 \$279,838,116 \$98,516,379 0.50% 0.50% 0.75% 0.75% 0.50% 0.50% 0.75% 0.75% 2.28% 1.83% 2.17% 3.20% 2.48% 2.03% 2.41% 3.50%

- Net investment income per share has been calculated based on average shares outstanding during the year.
- 2 Realized and unrealized gains and losses per share in this caption are balancing amounts necessary to reconcile the change in net asset value per share for the year, and may not reconcile with the aggregate gains and losses in the Statement of Operations due to share transactions for the year.

- 3 These ratios exclude the impact of the expenses of the underlying investment companies and exchange-traded funds in which the Fund invests.
- Includes interest expense where applicable. Interest expense was 0.00%, 0.00%, 0.00%, 0.00% and 0.02%, respectively.
- Recognition of the net investment income by the Fund is affected by the timing of the declaration of dividends by the underlying investment companies and exchange-traded funds in which the Fund invests.

	Managed Futures Strategy Fund (Consolidated))	
			Service		
	Year Ended March 31, 2023	Year Ended March 31, 2022	Year Ended March 31, 2021	Year Ended March 31, 2020	Year Ended March 31, 2019
Per share data for a share of capital stock outstanding for the entire year and selected information for the year are as follows:					
Net asset value, beginning of year	\$9.893	\$9.268	\$8.648	\$7.914	\$8.551
Income from investment operations:					
Net investment income (loss) ¹	0.160	(0.136)	(0.129)	0.011	0.035
Net realized and unrealized gains (losses) on investments	0.543	1.570	1.053	1.077	(0.672)
Total from investment operations	0.702	1.434	0.924	1.088	(0.637)
Less distributions:					
Distributions from net investment income	(1.046)	(0.202)	_	(0.071)	_
Distributions from net realized gains	(1.299)	(0.607)	(0.304)	(0.283)	
Total distributions	(2.345)	(0.809)	(0.304)	(0.354)	
Net asset value, end of year	\$8.250	\$9.893	\$9.268	\$8.648	<u>\$7.914</u>
Total return	5.04%	16.94%	10.84%	14.03%	(7.45)%
Supplemental data and ratios:					
Net assets, end of year	\$498,938,872	\$251,272,515	\$207,653,403	\$221,868,264	\$156,397,141
Ratio of expenses to average net assets					
Before expense reimbursement (recapture) and fees waived including interest	1.500	1.546	1.00%	1.050	1.050
expense ²	1.52%	1.54%	1.80%	1.85%	1.87%
expense ²	1.52%	1.54%	1.81%	1.90%	1.90%
Ratio of net investment gain (loss) to average net assets	1.52 /0	1.5470	1.01 /	1.50%	1.50%
Before expense reimbursement (recapture) and fees waived	1.52	(1.47)%	(1.47)%	0.18%	0.47%
After expense reimbursement (recapture) and fees waived	1.52	(1.47)%	(1.48)%	0.13%	0.44%
Portfolio turnover rate	0.00%	0.00%	0.00%	0.00%	0.00%

¹ Net investment income (loss) per share has been calculated based on average shares outstanding during the year.

² Includes interest expense where applicable. Interest expense was 0.00%, 0.00%, 0.00%, 0.00% and 0.00%, respectively.

³ Realized and unrealized gains and losses per shares in this caption are balancing amounts necessary to reconcile the change in net asset value per share for the year, and may not reconcile with the aggregate gains and losses in the Statement of Operations due to share transactions for the year.

	Conservative Income Fund				
	Year Ended March 31, 2023	Year Ended March 31, 2022	Year Ended March 31, 2021	Year Ended March 31, 2020	April 30, 2018 ¹ Through March 31, 2019
Per share data for a share of capital stock outstanding for the entire year and selected information for the period are as follows:					
Net asset value, beginning of year	\$9.776	\$9.938	\$9.899	\$9.987	\$10.000
Income from investment operations:					
Net investment income ²	0.204	0.049	0.029	0.177	0.153
Net realized and unrealized gains (losses) on investments	(0.136)	(0.159)	0.044	(0.092)	$(0.020)^7$
Total from investment operations	0.068	(0.110)	0.073	0.085	0.133
Less distributions:					
Distributions from net investment income	(0.215)	(0.052)	(0.034)	(0.173)	(0.144)
Distributions from net realized gains					(0.002)
Total distributions	(0.215)	(0.052)	(0.034)	(0.173)	(0.146)
Net asset value, end of year	\$9.629	\$9.776	\$9.938	\$9.899	\$9.987
Total return	0.71%	(1.12)%	0.74%	0.85%	1.34%3
Supplemental data and ratios:					
Net assets, end of year	\$11,781,353	\$10,911,849	\$15,926,192	\$6,724,818	\$973,527
Ratio of expenses to average net assets ⁴					
Before expense reimbursement (recapture) and securities lending credit	0.95%	1.06%	1.14%	2.23%	43.40%5
After expense reimbursement (recapture) and securities lending credit	0.64%	0.64%	0.64%	0.64%	$0.64\%^{5}$
Ratio of net investment income to average net assets ⁶					
Before expense reimbursement (recapture) and fees waived	1.81%	0.08%	(0.20)%	0.18%	$(41.09)\%^5$
After expense reimbursement (recapture) and fees waived	2.12%	0.50%	0.30%	1.77%	1.67%5
Portfolio turnover rate	398.32%	161.18%	190.65%	190.99%	388.79%3

¹ Commencement of operations.

² Net investment income per share has been calculated based on average shares outstanding during the period/year.

³ Not annualized.

⁴ These ratios exclude the impact of the expenses of the underlying investment companies and exchange-traded funds in which the Fund invests.

⁵ Annualized.

⁶ Recognition of the net investment income by the Fund is affected by the timing of the declaration of dividends by the underlying investment companies and exchange-traded funds in which the Fund invests.

⁷ Realized and unrealized gains and losses per shares in this caption are balancing amounts necessary to reconcile the change in net asset value per share for the year, and may not reconcile with aggregate gains and losses in the Statement of Operations due to share transactions for the year.

	Income Fund				
	Year Ended March 31, 2023	Year Ended March 31, 2022	Year Ended March 31, 2021	Year Ended March 31, 2020	April 30, 2018 ¹ Through March 31, 2019
Per share data for a share of capital stock outstanding for the entire period and selected information for the period are as follows: Net asset value, beginning of period	\$9.204	\$9.950	\$9.857	\$9.892	\$10.000
Income from investment operations: Net investment income ² Net realized and unrealized gains (losses) on investments Total from investment operations	0.169 (0.742) (0.573)	0.208 (0.745) (0.537)	$0.186 \\ \underline{0.090^7} \\ 0.276$	0.284 (0.048) 0.236	$ \begin{array}{c} 0.079 \\ 0.016^{7} \\ \hline 0.095 \end{array} $
Less distributions: Distributions from net investment income Distributions from net realized gains Total distributions	(0.167) ————————————————————————————————————	(0.209) — (0.209)	(0.183) (0.183)	(0.266) (0.005) (0.271)	(0.203)
Net asset value, end of period	\$8.464	\$9.204	\$9.950	\$9.857	\$9.892
Total return	(6.21)%	(5.53)%	2.79%	2.34%	$0.99\%^{3}$
Supplemental data and ratios: Net assets, end of period	\$56,634,190	\$44,470,391	\$38,031,721	\$32,494,874	\$3,619,628
Before expense reimbursement (recapture) and securities lending credit including interest expense ⁸	0.85%	0.88%	0.92%	1.18%	16.23%5
interest expense ⁸	0.79%	0.79%	0.80%	0.79%	0.79%5
Ratio of net investment income to average net assets ⁶	1010	2.02%	4.500	• • • • •	(4.4.5E) of 5
Before expense reimbursement (recapture) and fees waived After expense reimbursement (recapture) and fees waived Portfolio turnover rate	1.91% 1.97% 300.76%	2.02% 2.11% 222.96%	1.73% 1.85% 194.13%	2.39% 2.79% 247.58%	(14.57)% ⁵ 0.87% ⁵ 801.50% ³

¹ Commencement of operations.

² Net investment income per share has been calculated based on average shares outstanding during the period/year.

Not annualized.

⁴ These ratios exclude the impact of the expenses of the underlying investment companies and exchange-traded funds in which the Fund invests.

⁵ Annualized.

⁶ Recognition of the net investment income by the Fund is affected by the timing of the declaration of dividends by the underlying investment companies and exchange-traded funds in which the Fund invests.

Realized and unrealized gains and losses per shares in this caption are balancing amounts necessary to reconcile the change in net asset value per share for the year, and may not reconcile with aggregate gains and losses in the Statement of Operations due to share transactions for the year.

⁸ Includes interest expense where applicable. Interest expense was 0.00%, 0.00%, 0.01%, 0.00% and 0.00%, respectively.

	Growth & Income Fund				
	Year Ended March 31, 2023	Year Ended March 31, 2022	Year Ended March 31, 2021	Year Ended March 31, 2020	April 30, 2018 ¹ Through March 31, 2019
Per share data for a share of capital stock outstanding for the entire period and selected information for the year are as follows:					
Net asset value, beginning of year	\$11.023	\$11.683	\$8.717	\$9.772	\$10.000
Income from investment operations:					
Net investment income ²	0.236	0.110	0.134	0.189	0.331
Net realized and unrealized gains (losses) on investments	(0.575)	0.888	2.959	(1.094)	$(0.320)^7$
Total from investment operations	(0.339)	0.998	3.093	(0.905)	0.011
Less distributions:					
Distributions from net investment income	(0.221)	(0.139)	(0.127)	(0.146)	(0.239)
Distributions from net realized gains		(1.519)		(0.004)	<u> </u>
Total distributions	(0.221)	(1.658)	(0.127)	(0.150)	(0.239)
Net asset value, end of period	<u>\$10.463</u>	\$11.023	\$11.683	\$8.717	\$9.772
Total return	(3.02)%	7.90%	35.67%	(9.45)%	0.14%3
Supplemental data and ratios:					
Net assets, end of period	\$106,817,174	\$116,833,573	\$86,833,376	\$33,927,659	\$4,519,060
Ratio of expenses to average net assets ⁴					
Before expense reimbursement (recapture) and securities lending credit including					
interest expense ⁸	0.94%	0.87%	0.95%	1.34%	27.58%5
After expense reimbursement (recapture) and securities lending credit including interest expense ⁸	0.89%	0.81%	0.80%	0.79%	0.79%5
Ratio of net investment income to average net assets ⁶					
Before expense reimbursement (recapture) and fees waived	2.21%	0.86%	1.13%	1.34%	$(23.11)\%^5$
After expense reimbursement (recapture) and fees waived	2.26%	0.92%	1.28%	1.89%	3.68%5

¹ Commencement of operations.

73.19%

174.37%

108.96%

159.34%

123.50%3

² Net investment income per share has been calculated based on average shares outstanding during the period/year.

³ Not annualized.

⁴ These ratios exclude the impact of the expenses of the underlying investment companies and exchange-traded funds in which the Fund invests.

⁵ Annualized.

⁶ Recognition of the net investment income by the Fund is affected by the timing of the declaration of dividends by the underlying investment companies and exchange-traded funds in which the Fund invests.

⁷ Realized and unrealized gains and losses per shares in this caption are balancing amounts necessary to reconcile the change in net asset value per share for the year, and may not reconcile with aggregate gains and losses in the Statement of Operations due to share transactions for the year.

⁸ Includes interest expense where applicable. Interest expense was 0.10%, 0.02%, 0.01%, 0.00% and 0.00%, respectively.

Investment Advisor AssetMark, Inc.

1655 Grant Street, 10th Floor Concord, CA 94520-2445

Legal Counsel Stradley Ronon Stevens & Young, LLP

2005 Market Street, Suite 2600 Philadelphia, PA 19103

Independent Registered Public Accounting Firm Cohen & Company, Ltd.

342 North Water Street, Suite 830

Milwaukee, WI 53202

Transfer Agent, Fund Accountant and Fund Administrator U.S. Bank Global Fund Services

615 East Michigan Street Milwaukee, WI 53202

Custodian U.S. Bank N.A.

1555 North RiverCenter Drive, Suite 302

Milwaukee, WI 53212

Distributor AssetMark Brokerage®, LLC

1655 Grant Street, 10th Floor Concord, CA 94520-2445



Privacy Policy

For AssetMark, Inc., AssetMark Trust Company,
AssetMark Retirement Services, Inc. and
AssetMark Brokerage, LLC. (together "AssetMark").

Rev. 3/2023

FACTS	What does AssetMark do with you	What does AssetMark do with your personal information?				
Why?	Financial companies choose how they share your personal information. Federal law gives consumers the right to limit some but not all sharing. Federal law also requires us to tell you how we collect, share, and protect your personal information. Please read this notice carefully to understand what we do.					
What?	The types of personal information we collect, and share depend on the products or services you have with us. This information can include: • Social Security number and credit history • Income and account balances • Transaction history and investment experience					
	When you are no longer our custome	r, we continue to share your information a	as described in this notice.			
How?	All financial companies need to share customers' personal information to run their everyday business. In the section below, we list the reasons financial companies can share their customers' personal information; the reasons we choose to share; and whether you can limit this sharing.					
Reasons we can share your personal information Do we share? Can you limit this sharing?						
For our everyday business pu such as to process your transactions court orders and legal investigations	, maintain your account(s), respond to					
court orders and regar investigations	s, or report to credit bureaus.	Yes	No			
For our marketing purposes - to offer our products and services to		Yes Yes	No No			
For our marketing purposes -	you.					
For our marketing purposes - to offer our products and services to	you. inancial companies. usiness purposes -	Yes	No			
For our marketing purposes - to offer our products and services to For joint marketing with other f For our affiliates' everyday bu	you. inancial companies. usiness purposes - and experiences. usiness purposes -	Yes Yes	No No			
For our marketing purposes - to offer our products and services to For joint marketing with other f For our affiliates' everyday be information about your transactions For our affiliates' everyday be	you. inancial companies. usiness purposes - and experiences. usiness purposes - ness.	Yes Yes Yes	No No No			

This must remain with the Client.

R242_AMK_GLBA Privacy Policy_2023_03

Who We Are	
Who is providing this notice?	AssetMark, Inc., AssetMark Trust Company, AssetMark Retirement Services, Inc., and AssetMark Brokerage, LLC.
What We Do	
How do AssetMark, Inc., AssetMark Trust Company, AssetMark Retirement Services, Inc., and AssetMark Brokerage, LLC protect my personal information?	To protect your personal information from unauthorized access and use, we use security measures that comply with federal law. These measures include computer safeguards and secured files and buildings.
How do AssetMark, Inc., AssetMark Trust Company, AssetMark Retirement Services, Inc., and AssetMark Brokerage, LLC collect my personal information?	We collect your personal information, for example, when you: • Direct us to buy or sell securities • Enter into an investment advisory contract • Open an account or seek advice about your investments We also collect your personal information from others, such as credit bureaus, affiliates, or other companies.
Why can't I limit all sharing?	Federal law gives you the right to limit only: • Sharing for affiliates' everyday business purposes- information about your creditworthiness • Affiliates from using your information to market to you • Sharing for non-affiliates to market to you. State laws and individual companies may give you additional rights to limit sharing. See below for more on your rights under state law.
Definitions	
Affiliates	Companies related by common ownership or control. They can be financial and non-financial companies. • Our affiliates include companies that use the name AssetMark, along with other financial companies listed under the heading "AssetMark Legal Entities."
Non-affiliates	Companies not related by common ownership or control. They can be financial and nonfinancial companies. • We do not share with non-affiliates so they can market to you.
Joint Marketing	A formal agreement between non-affiliated financial companies that together market financial products or services to you. • Our joint marketing partners include other financial institutions.

Other Important Information

California. We will share your personal information for joint marketing purposes unless you opt out of that sharing. For instructions on how to opt out, please see our separate notice to you entitled "Important Privacy Choices for Consumers." California residents have additional rights over personal information that we collect for purposes other than providing financial products and services to you. For an explanation of the rights available to California residents, please see our "California Privacy Policy."

For Nevada residents only. We are providing you this additional notice under state law. You may be placed on our internal Do Not Call List by calling us at (800) 664-5345. Nevada law requires we provide the following contact information: Bureau of Consumer Protection, Office of the Nevada Attorney General, 555 E. Washington St., Suite 3900, Las Vegas, NV 89101; Phone number: (702) 486-3132; email: aginfo@ag.nv.gov. AssetMark, Inc., 1655 Grant Street, 10th Floor, Concord, CA 94520-2445. Tel: (800) 664-5345

North Dakota: We will not share your personal information with non-affiliates for joint marketing purposes without your authorization.

Vermont. If you are a Vermont resident, we will automatically limit sharing of your information for joint marketing purposes. We will not disclose information about your creditworthiness to our affiliates and will not disclose your personal information, financial information, credit report, or health information to nonaffiliated third parties to market to you, other than as permitted by Vermont law, unless you authorize us to make those disclosures.

"AssetMark Legal Entities." AssetMark, Inc., AssetMark Trust Company, AssetMark Retirement Services, Inc., AssetMark Brokerage, LLC, Voyant, Inc. and Atria Investments, Inc. (DBA "Adhesion Wealth Advisor Solutions").

AssetMark, Inc. 1655 Grant Street 10th Floor Concord, CA 94520-2445 800-664-5345 You are receiving this Privacy Policy because you are a client of AssetMark, Inc. AssetMark Retirement Services, Inc. and/or AssetMark Trust Company.

©2023 AssetMark, Inc. All rights reserved. AssetMark, Inc. is an investment adviser registered with the U.S. Securities and Exchange Commission. AssetMark Trust Company is a trust company licensed by the Arizona Department of Financial Institutions.

GuideMark® Funds GuidePath® Funds

FOR MORE INFORMATION

You may obtain the following and other information on the Funds free of charge:

Statement of Additional Information ("SAI") for GPS Funds I and GPS Funds II, dated July 31, 2023.

The SAI of GPS Funds I and GPS Funds II provides more details about each Fund's policies and management. GPS Funds I's and GPS Funds II's SAI is incorporated by reference into this Prospectus.

Annual and Semi-Annual Report:

The annual and semi-annual reports provide (or will provide) additional information about each Fund's investments, as well as the most recent financial reports and portfolio listings. The annual report, (GPS Funds I Annual Report) and (GPS Funds II Annual Report), contains (or will contain) a discussion of the market conditions and investment strategies that affected each Fund's performance during the last fiscal year.

To receive any of these documents or a Prospectus of the Funds free of charge or to make inquiries or request additional information about the Funds, please contact us.

By Telephone: (888) 278-5809

By Mail:

GPS Funds I / GPS Funds II c/o U.S. Bank Global Fund Services P.O. Box 701 Milwaukee, WI 53201-0701

By Internet:

www.AssetMark.com

From the SEC:

Reports and other information about each Fund are available on the EDGAR Database on the SEC's Internet site at http://www.sec.gov. Copies of the information may be obtained, after paying a duplicating fee, by electronic request at the following e-mail address: publicinfo@sec.gov.

GPS Funds I - 1940 Act File No. 811-10267 GuideMark® Large Cap Core Fund GuideMark® Emerging Markets Fund GuideMark® Small/Mid Cap Core Fund GuideMark® World ex-US Fund GuideMark® Core Fixed Income Fund GPS Funds II - 1940 Act File No. 811-22486 GuidePath® Growth Allocation Fund GuidePath® Conservative Allocation Fund GuidePath® Tactical Allocation Fund GuidePath® Absolute Return Allocation Fund GuidePath® Multi-Asset Income Allocation Fund GuidePath® Flexible Income Allocation Fund GuidePath® Managed Futures Strategy Fund GuidePath® Conservative Income Fund GuidePath® Income Fund GuidePath® Growth and Income Fund